Allegheny Health Network – AHN Grove City

Community Health Needs Assessment

2024 Report



Table of Contents

A Message From Our Presidents
About This Report
Community Health Needs Assessment Overview
IRS Mandate
CHNA Methodology
Community Health Needs Assessment Process
Community Engagement
About Allegheny Health Network and AHN Grove City
Allegheny Health Network
AHN Grove City.
Primary Data Analysis
Community Stakeholder Interviews
Public Commentary
Group Interviews
Community Survey
Provider Survey
Evaluation of Previous Community Health Needs Assessment and Implementation Strategy Plan 1 21
Social Determinants of Health
Behavioral Health
Chronic Disease
Health Equity
Challenges Impacting CHNA Objectives, Path Forward Strategy
Secondary Data
AHN Grove City Community at a Glance
County Health Rankings

Identifying and Prioritizing Significant Health Needs	
Identification and Prioritization Process	36
2024 CHNA Final Identified and Prioritized Needs	36
A) Social Determinants of Health	
Food Insecurity, Diet, and Nutrition	42
B) Behavioral Health	
Mental Health Services	
C) Chronic Diseases and Aging	
Diabetes	
Heart Disease	
Cancer	
D) Health Equity	
Community Resources Available to Address Identified Needs	73
AHN Community Resource Inventory	74
Conclusion	75
Additional Information	76
Appendix	77
Data Limitations.	,78
CHNA Needs Reevaluated as Priorities Are Met	78
About Tripp Umbach	79

A Message From Our Presidents

A Healthier Future: Community Health Needs Assessment Results

Dear Valued Members of our Community,

Earlier this year, we embarked on a journey to understand the health needs of our community through the Community Health Needs Assessment (CHNA). This comprehensive process involved gathering valuable insight from thousands of residents, hundreds of health care providers, community organizations, and local leaders. This collective effort has provided us with a clear picture of the health priorities that matter most to our community.

The CHNA identified several key areas of focus, and AHN Grove City is committed to taking action. We are developing a strategic plan that will address the priorities, as summarized below:

• Social Determinants of Health: Food insecurity — the lack of consistent access to enough food for an active, healthy life — is a serious issue in our community. It affects individuals and families of all backgrounds, impacting their health, well-being, and overall quality of life.

• Behavioral Health & Substance Abuse: We believe that everyone deserves access to comprehensive and compassionate care for their mental health and substance use needs. However, we recognize many individuals continue to struggle in silence.

• Chronic Disease Management: Chronic diseases, such as heart disease, diabetes, obesity, and cancer, are a growing concern in our community.

These conditions not only impact individual health and well-being, but also place a significant strain on our loved ones, health care system, and local economy.

• Health Equity: We believe that everyone in our community deserves access to quality health care and the opportunity to live a healthy life. We must ensure that all residents have equal access to quality, culturally appropriate health care, regardless of background, primary language, or socioeconomic status.

This is not just a hospital initiative; it's a community-wide effort. We invite you to join us in building a healthier future for our community. Together, we can make a difference.

Sincerely,

Jim Benedict, JD, CPA, MAFIS, FACHE President, Allegheny Health Network

Christopher Clark, DO, MHA President, AHN Grove City

About This Report

Community Health Needs Assessment Overview

As a nonprofit organization, Allegheny Health Network Grove City (AHN Grove City) is mandated by the Internal Revenue Service (IRS) to conduct a Community Health Needs Assessment (CHNA) every three years. The CHNA report from AHN Grove City complies with the guidelines set forth by the Affordable Care Act (ACA) and meets IRS requirements. This document comprehensively analyzes primary and secondary data, examining socioeconomic, public health, and demographic information at the local, state, and national levels. AHN Grove City proudly presents its 2024 CHNA report and findings to the community.

The community health needs assessment is vital for AHN Grove City as it provides a thorough understanding of the health needs and challenges faced by the local population. The hospital can identify key concerns and prioritize resource allocation effectively by systematically collecting and analyzing data on socioeconomic factors, public health trends, and demographic information. This process highlights critical health issues and reveals social and environmental barriers that affect health outcomes. For AHN Grove City, conducting a CHNA is essential for developing targeted strategies to enhance health services, improve patient care, and address the needs of underserved and vulnerable communities. By engaging stakeholders, including community-based organizations (CBOs) and public health experts, AHN Grove City fosters a collaborative approach to health improvement, promoting a healthier, more resilient community.

AHN Grove City's CHNA utilized a systematic method to identify and address the needs of underserved and marginalized communities within the hospital's service area. The CHNA report and the subsequent Implementation Strategy Planning (ISP) report outline strategies to improve health outcomes for those affected by diseases and social and environmental barriers.

The community needs assessment process involved significant engagement and input collection from community-based organizations, establishments, and institutions. The CHNA spanned multiple counties in Pennsylvania and New York and encompassed 261 ZIP codes. Managed and consulted by Tripp Umbach, the CHNA process incorporated insights from community representatives, particularly those with specialized knowledge of public health issues and data concerning underserved, hard-to-reach, and vulnerable populations.

AHN Grove City expresses gratitude to the region's stakeholders, community providers, and community-based organizations participating in this assessment and appreciates their valuable contributions throughout the CHNA process.

IRS Mandate

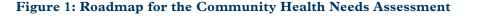
The CHNA report thoroughly analyzes primary and secondary data, exploring demographic, health, and socioeconomic factors at local, state, and national levels. This report fulfills the requirements of Internal Revenue Code 501(r)(3), as stipulated by the Patient Protection and Affordable Care Act (PPACA), which mandates that nonprofit hospitals conduct CHNAs every three years. AHN Grove City's CHNA report aligns with the guidelines established by the Affordable Care Act and adheres to Internal Revenue (IRS) regulations, ensuring a comprehensive assessment of community health needs and guiding effective strategies to address them.

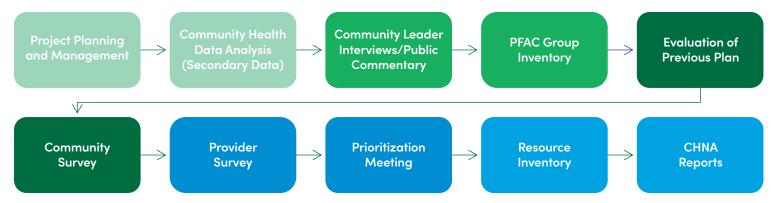
CHNA Methodology

AHN and AHN Grove City partnered with Tripp Umbach to carry out the 2024 CHNA for AHN Grove City. This assessment complies with IRS regulations for 501(c)(3) nonprofit hospitals and includes input from a range of stakeholders who reflect the varied needs of the communities served by AHN Grove City. To meet IRS requirements related to the ACA, the study methodology included qualitative and quantitative data methods to identify the needs of underserved and disenfranchised populations. While multiple steps made up the overall CHNA process, Tripp Umbach worked closely with members of the CHNA working group to collect, analyze, and identify the results to complete AHN Grove City's assessment.

CHNA Process

The CHNA roadmap was crafted to involve every segment of the community, including residents, community-based organizations, health and business leaders, educators, policymakers, and health care providers. Its purpose is to pinpoint health care needs and propose viable solutions to the identified health issues.





Community Engagement

The CHNA process commenced in April 2024, with the collection of quantitative and qualitative data concluding in October 2024. During this needs assessment, a diverse group of residents, educators, government and health care professionals, and leaders in health and human services from AHN Grove City's service area participated in the study. Feedback from these leaders offered valuable insights into community issues, factors related to health equity, and overall community needs. AHN Grove City gathered data through stakeholder interviews, group interviews, community surveys, and provider surveys to capture the community's perspectives.

County demographics and chronic disease prevalence were obtained from local, state, and federal databases to compile secondary data. Surveys and interviews with stakeholders and providers were conducted to encourage participation from everyone living or working in the primary service area. The information collected helped identify needs, high-risk behaviors, barriers, social issues, and concerns affecting underserved and vulnerable populations.

Although the CHNA process consisted of multiple steps, Tripp Umbach collaborated closely with a working group and steering group to collect, analyze, and identify the findings necessary to complete the hospital's assessment.

Figure 2: Key Stakeholders



About Allegheny Health Network and AHN Grove City

Allegheny Health Network

Allegheny Health Network is a leading nonprofit health system based in Pittsburgh, Pennsylvania, dedicated to providing high-quality, comprehensive health care services to the communities it serves. AHN, part of the Highmark Health enterprise, operates 14 hospitals, has 22,000 employees, and has more than 250 locations that provide care. AHN is an integrated health system dedicated to providing exceptional care to people in the local communities. Serving 12 Pennsylvania counties and two counties in New York, AHN brings together the services of AHN Allegheny General Hospital, AHN Allegheny Valley Hospital, AHN Canonsburg Hospital, AHN Forbes Hospital, AHN Grove City, AHN Jefferson Hospital, AHN Saint Vincent Hospital, AHN West Penn Hospital, AHN Westfield Memorial Hospital, AHN Wexford Hospital, and AHN Neighborhood Hospitals (AHN Brentwood Neighborhood Hospital, AHN Harmar Neighborhood Hospital, AHN Hempfield Neighborhood Hospital, and AHN McCandless Neighborhood Hospital).

AHN provides exceptional quality care to the region. AHN employs diverse health care professionals, including physicians, nurses, allied health staff, and support personnel. Its staff includes more than 3,000 physicians, residents, and fellows; 6,000 nurses; and 22,000 employees. The facilities have nine surgical centers, six regional cancer centers, and six health and wellness pavilions.

AHN encompasses a wide range of health care services, including acute care, outpatient services, rehabilitation, emergency care, and specialty programs. AHN is also recognized for its cutting-edge technology and research initiatives, focusing on advancing medical science and enhancing patient care.

AHN is a vital component of the health care landscape focused on delivering high-quality, patient-centered care. Through its extensive services, community engagement, and commitment to health equity, AHN strives to improve the health and well-being of the communities it serves. With a dedication to innovation and excellence, AHN continues to play a crucial role in shaping the future of health care in the region.

Mission Statement: To create a remarkable health experience, freeing people to be their best.

Vision Statement: A world where everyone embraces health.

Figure 3: Allegheny Health Network Primary Service Area (PSA)



Allegheny Health Network Grove City

In 1978, AHN Grove City captured national attention with the merger of Grove City Hospital and Bashline Memorial Hospital. Both institutions were established in the early 1900s, with Grove City staffed by allopathic physicians and Bashline Memorial Hospital staffed with osteopathic physicians. At the time of the merger, the new hospital's medical staff included 15 medical doctors and 11 doctors of osteopathy. Today, with 493 physicians, nearly half of AHN Grove City's staff are DOs, reflecting a harmonious balance and a culture of mutual respect among physicians at AHN Grove City.

The strong collaborations that AHN Grove City has with other hospitals and health care systems enhance their ability to offer exceptional health care services to the community. AHN Grove City has been providing excellent health care to the Grove City area, including Mercer, Butler, Venango, and Lawrence counties. AHN Grove City employs over 493 physicians, with 67 full-service hospital beds.²

AHN Grove City has greatly enhanced the variety of local specialty medical services available to those who need them. AHN Grove City provides the following specialized medical services and health care clinics:

- Cancer Care
- Cardiac Care
- Center for Sleep Disorders
- Center for Pain Management
- Center for Wound Healing
- Emergency Services
- Medical Imaging
- Neuroscience

- Orthopedics
- Primary Care
- Therapy Services
- Women's Health

² Allegheny Health Network

Defined Community

In the context of a CHNA, the "defined community" refers to the specific population or geographic area that the assessment targets. This community can be identified based on geographic boundaries (such as counties, cities, or neighborhoods), demographic factors (age, race, or socioeconomic status), or the population served by a health care provider or organization. Accurately defining the community is crucial for assessing health needs effectively, as it ensures that the collected and analyzed data accurately reflects that particular population's unique characteristics and health challenges.

By concentrating on a well-defined community, the CHNA delivers detailed and actionable insights, aiding in the creation of targeted health interventions, policies, and programs tailored to the residents' needs. This approach ensures that health resources are allocated efficiently and that efforts to improve health outcomes are focused where they are most needed, ultimately enhancing the overall well-being of the community.

For AHN Grove City, the defined community is the geographic area from which a substantial number of patients accessing hospital services come. Although the CHNA considers other health care providers, AHN Grove City is the primary provider of acute care services in the region. Therefore, using hospital service data offers the most accurate representation of the community. In 2024, 22 ZIP codes were identified as the primary service area for AHN Grove City. The following table highlights the study area focus for AHN Grove City's 2024 CHNA.

Figure 4: 2024 AHN Grove City's Primary Service Area

Zip Code	Town	County
16124	Fredonia	Mercer
16127	Grove City	Mercer
16137	Mercer	Mercer
16153	Stoneboro	Mercer
16145	Sandy Lake	Mercer
16133	Jackson Center	Mercer
16142	New Wilmington	Mercer
16057	Slippery Rock	Butler
16038	Harrisville	Butler
16020	Boyers	Butler
16051	Portersville	Butler
16040	Hilliards	Butler
16061	West Sunbury	Butler
16001	Butler	Butler
16342	Polk	Venango
16374	Kennerdell	Venango
16373	Emlenton	Venango
16372	Clintonville	Venango
16156	Volant	Lawrence
16101	New Castle	Lawrence
16102	New Castle	Lawrence
16105	New Castle	Lawrence

AHN Grove City Awards and Recognitions

2024 Spring and 2024 Fall Grade "A" Leapfrog Hospital Safety Grade

2024 AHN Grove City listed as one of the top 350 cleanest hospitals in the nation based on CMS patient survey (HCAHPS)

2023 GWTG Silver Award for Stroke Recognition by the American Heart Association and American Stroke Association

2021 CareChex rated AHN Grove City as the No. 1 hospital in Southwestern PA for Medical Excellence in General Surgery

Primary Data Analysis

Community Stakeholder Interviews

Community stakeholder interviews are essential in a CHNA as they provide valuable insights into the local population's unique challenges, priorities, and strengths. These interviews capture the perspectives of key leaders and service providers who have firsthand knowledge of health disparities, barriers to care, and available resources. Engaging stakeholders fosters collaboration, builds trust, and ensures the assessment reflects the community's needs and priorities. Their input informs the development of targeted strategies and promotes more effective and sustainable solutions, leading to improved health outcomes and stronger community partnerships.

For the CHNA, telephone interviews were conducted with community stakeholders in the service area to gain a deeper understanding of the changing environment. These conversations provided an opportunity for community leaders to offer feedback on local needs, recommend secondary data sources for review, and share other relevant insights for the study. The interviews with stakeholders took place from July to September 2024 and involved individuals from the below organizations.

- 1. AHN Cancer Institute
- 2. Allegheny County Health Department
- 3. Allegheny Family Network
- 4. Allen Place Community Services, Inc
- 5. Alliance for Nonprofit Resources, Inc
- 6. Canonsburg Borough
- 7. Chautauqua Health Department
- 8. City Mission, Hope for the Homeless
- 9. Community Health Clinic Inc. Greensburg
- 10. Erie County Health Department
- 11. Grove City Area United Way
- 12. Grove City Chamber of Commerce
- 13. Grove City Police Department

14. Grove City School District
15. Jeannette City Schools
16. Jefferson Regional Foundation
17. Life Options Pittsburgh
18. Municipality of Monroeville
19. Neighborhood Resilience Project
20. North Side/Shore Chamber
21. Sheep Health Care Center
22. The Monroeville Foundation
23. Westfield Memorial Hospital Board
24.Westfield Memorial Hospital Foundation
25. Westmoreland Chamber of Commerce
26. Westmoreland Transit

As part of the assessment, 30 interviews were conducted with community leaders and stakeholders. It is important to note that while 26 organizations are listed, multiple individuals were interviewed representing the same organization. The qualitative data collected from these interviews capture the opinions, perceptions, and insights of the CHNA participants, offering valuable perspectives that enriched the qualitative analysis. Through these discussions, key health needs, themes, and concerns were identified. Each broad theme included several specific issues. Below are the primary themes highlighted by community stakeholders as the most significant health concerns in their area.

- 1. Affordability
- 2. Behavioral health (mental health and substance abuse)
- 3. Transportation issues
- 4. Health literacy
- 5. Insurance coverage/issues
- 6. Health care coordination (lack of health care coordination services)

- 7. Chronic conditions/diseases (heart disease, diabetes, cancers, etc.)
- 8. Affordable housing
- 9. Lifestyle and health habits (unhealthy eating habits and inadequate physical activity)
- 10. Aging problems

	Community	Stakeholder Su	ummary Analy	ysis: Communit [,]	y Residents
--	-----------	----------------	--------------	-----------------------------	-------------

Largest Barriers (Top 5)

- 1. Affordability
- 2. Lack of transportation
- 3. Health literacy
- 4. No insurance coverage
- 5. Lack of health care coordination services

Persistent Health Problems (Top 5)

- 1. Behavioral/Mental Health
- 2. Heart Disease/Stroke
- 3. Obesity
- 4. Diabetes
- 5. Substance Use Disorder/Addiction

Significant Barriers to Improving Health & Quality of Life (Top 5)

- 1. Access to substance use/drug/alcohol resources
- 2. Access to behavioral health resources
- 3. Access to affordable prescription and OTC medication
- 4. Affordable, quality childcare
- 5. Affordable, quality housing/utilities

Persistent High-Risk Behaviors (Top 3)

- 1. Overall feeling of safety/security
- 2. Safe places to walk/play
- 3. Affordable, safe, quality housing/utilities

Vulnerable Populations (Top 3)

- 1. Older adults
- 2. People living with mental illness
- 3. Low-income

What Should Be Offered to Maintain Optimal Health (Top 5)

- 1. Preventive health care services
- 2. Health promotion and education
- 3. Behavioral health/stress management
- 4. Community engagement and support
- 5. Access to healthy foods

Public Commentary

As part of the CHNA, Tripp Umbach gathered feedback on the 2021 CHNA and Implementation Strategy Plan on behalf of AHN Grove City. Input was requested from community stakeholders identified by the working group. This process allowed community representatives to respond to the methods, findings, and actions taken as a result of the 2021 CHNA and ISP. Stakeholders addressed questions developed by Tripp Umbach. The public comments below summarize the feedback provided by stakeholders regarding the previous documents. The study's data collection took place from July to September 2024.

In the assessment, 54.5% of respondents confirmed that input from community members or organizations was included. Additionally, 33.3% indicated that the report did not exclude relevant community members or organizations. When asked about unrepresented health needs in the community, 42.8% stated no such needs.

Respondents identified several benefits of the CHNA and ISP for their community. They highlighted improved care quality, which enhances patient outcomes and reduces provider biases, as a significant advantage. There was also an expanded understanding of social determinants of health and behavioral health services. Data provided by the CHNA supported funding and planning efforts, though some felt the initiatives did not achieve their intended impact. Participants noted consistent perceptions of health care needs across organizations and appreciated engagement in community meetings and support for events through AHN. While new initiatives, such as a café and a more diverse staff, were introduced, respondents emphasized the need for increased collaboration and follow-through, particularly regarding pediatric and mental health services. Additionally, there were concerns about the lack of implementation of proposed initiatives. Overall, respondents recognized the CHNA as a valuable tool for hospitals to better understand the root causes of health issues and to serve as a useful framework for future planning.

Group Interviews

Group interviews were conducted to gather diverse perspectives and foster collaborative dialogue among key stakeholders. This approach encourages participants to share insights, identify common challenges, and explore potential solutions in a collective setting.

The group interviews allowed more stakeholders to actively participate in the CHNA by creating a collaborative environment where multiple voices could be heard simultaneously. This format encouraged open dialogue, allowing participants to share their experiences, insights, and concerns freely. It also allowed individuals who might not have engaged in one-on-one interviews to contribute their perspectives, fostering inclusivity. This collective input enriched the CHNA, ensuring a more well-rounded and representative understanding of the community's health priorities.

Qualitative data was collected from two group interviews representing the Patient Family Advisory Council (PFAC) at AHN. The group interviews had seven participants. Feedback from the PFAC interviews provided information through the lens of representatives who provide services and directly interact with community residents.

PFAC Group 1

The PFAC group identified the following as the most significant barriers and issues for people not receiving care:

- Continuity of care, especially for older people with multiple providers and little coordination. This led in part to the opioid crisis.
- Obtaining appointments promptly need more providers.
- Management of chronic illnesses such as diabetes and hypertension must be improved.
- Reimbursement and insurance issues, including cost of care and copays.
- Domestic violence with an increase in elder abuse.

- Food insecurity in children and elderly population.
- Transportation is a significant barrier, especially in rural communities, leading to less preventive care access.
- Need for an integrated technology system that brings all providers and care not just medical to coordinate care and health maintenance.
- Housing insecurity, transportation, food insecurity.
- They ask SDOH questions upon intake but don't follow up. It feels more like a "check the box" with no intention of doing anything. There are not enough community health and social workers to follow up.
- Behavioral health services that integrate with medical and wellness services are needed; the systems are separate and not coordinated.
- Staffing issues and lack of workforce have resulted in experienced providers who provide poor care.
- The staffing of health care workers who provide care navigation and health coordination must be increased.
- Must take services to where people are and expand public health models that work to provide services much earlier.
- More church food banks where education and screenings are provided where folks are picking up food.
- Mobile vans that bring care into the community regularly.
- The economic design of health care must change from the old model of investing billions in health care facilities and expensive equipment to using the money for prevention and wellness.
- It sends a mixed message in the community that hospitals invest billions in facilities for sick care when the community needs population health investment.
- Health fairs, health literacy classes, and care coordination with patient engagement through technology are more often controlled by the patients.

PFAC Group 2

The PFAC group identified the following as the most significant barriers and issues for people not receiving care:

- Lack of clear communication with patients.
- Health literacy and issues with patients using technology.
- Poor navigation between insurance and care delivery throughout the entire health care system.
- Not enough specialists cause impossibly long wait times that impact care and health.
- Long wait times for care and even to talk with someone to help patients know what to do.
- Impossible to navigate the system.
- Solutions for staying healthy include focusing the health care system on chronic conditions, especially with older patients.
- Better health care coordination is essential.
- Education on treatments, medication, how to pay, and how to work with insurance companies.
- Health improvement and maintenance are overlooked in a sick care-focused system, and they must become a priority, as in other countries.
- There is a need for patient health coordinators who prioritize preventive care, but there is a power struggle between what is suitable for patients and what is best for the health care system's bottom line.
- The health care system must move from passiveness to a proactive health-first organization that fights for patients' health, not their dollars.
- The system must be accountable and look at inefficiencies and waste, like building new buildings.
- There is a need to advocate for better public policy that promotes collaboration among health care systems and does not promote competition.
- Focusing on telehealth can be a beneficial, cost-effective model of care, but the government and payers need to support this financially.
- The ability for patients to finally see their medical reports represents a massive change for good. The patient must drive the entire system, not the provider or insurance company.

Community Survey

A community survey was conducted to collect data from residents within AHN's service area and the broader region. The survey highlighted specific health needs and concerns, including those of vulnerable populations that may not be apparent through other methods. By obtaining detailed input from community members and stakeholders, organizations can make more informed decisions on resource allocation and develop targeted interventions. Ultimately, the community survey ensures that health and social initiatives align with the community's needs, leading to more effective and efficient health care delivery.

Working with the CHNA working group, a quality-of-life survey instrument was created and distributed to patients and community residents using AHN services.

The community survey was active from July to September 2024, and 3,437 surveys were collected and used for analysis. Below are the top "health problems" AHN Grove City residents reported in their community, descending from the most to the least identified.

- 1. Overweight/obesity/diabetes
- 2. Cancer
- 3. Heart disease, stroke, high blood pressure
- 4. Substance use disorder/addiction
- 5. Behavioral health (anxiety, depression, post-traumatic stress disorder, suicide, etc.)

Below are the top "risky behaviors" AHN Grove City stakeholders reported in their community, descending from the most to the least identified.

- 1. Substance use/drug/alcohol/smoking/tobacco
- 2. Lack of exercise/physical activity
- 3. Poor eating habits
- 4. Unmanaged stress or anxiety
- 5. Risky/excessive social media use

Community Stake	holder Summary Analysis: Co	ommunity Residents
 Significant Health Problems (Top 5) 1. Overweight/Obesity/Diabetes 2. Heart disease/stroke/high blood pressure 3. Behavioral health 4. Substance use disorder/addiction 5. Aging problems Risky Behaviors (Top 5)	 Health Factors Contributing to Healthy Community (Top 3) 1. Access to preventive screenings and vaccinations 2. Access to affordable prescription and OTC medication 3. Access to affordable healthy food options Social Factors Contributing to Healthy Community (Top 3) 	 Factors that Improve Quality of Life in the Community (Top 5) 1. Safe places to walk/play and accessible, affordable community activities 2. Access to affordable prescription and OTC medication 3. Access to affordable healthy food options 4. Affordable, quality child and/or senior care options 5. Access to mental health resources
 Substance use/drug/alcohol/smoking/ tobacco Lack of exercise/physical activity Poor eating habits Unsafe driving Unmanaged stress or anxiety 	 Overall feeling of safety/security Safe places to walk/play Affordable, safe, quality housing/utilities 	

Provider Survey

A provider survey was employed to capture health care professionals' unique insights and experiences interacting directly with the community. Providers offer perspectives on emerging health trends, service gaps, barriers to care, and population health challenges. Their input helps identify both unmet needs and existing resources, guiding the development of targeted strategies to improve health outcomes. Additionally, provider surveys enhance the credibility of the CHNA by incorporating expert opinions, ensuring that recommendations align with the realities of health care delivery and the population's specific needs.

The provider survey was conducted from September 4 through September 15, 2024, during which time 232 surveys were collected for analysis. The responses below summarize the key results from the survey.

Figure 7: Provider Survey Summary Analysis

Provider Survey Summary Analysis								
Community	Economics	Health	Population					
 Most Important Health Factors (Top 3) 1. Access to affordable prescription and OTC medication 2. Access to mental health resources 3. Access to healthy food options Most Important Social Factors (Top 3) 1. Affordable, safe, quality housing 2. Adequate employment 3. Overall feeling of safety and security AHN Hospitals 1. Address the needs of diverse and at-risk population 2. Ensure access to care for everyone, regardless of race, gender, education, and economic status 	 Barriers to Care (Top 5) Affordability Availability of services No insurance coverage Lack of transportation Lack of health care coordination services What is needed to improve quality of life and health Access to affordable prescription and OTC medication Access to mental health resources Access to affordable healthy food options Affordable, safe, quality housing Affordable, quality child and/or senior care options 	 Most Significant Health Problems Behavioral health Overweight/obesity/diabetes Substance use disorder/ addiction (tie) Heart disease/stroke/high blood pressure (tie) Overall health concerns Behavioral health Overweight/obesity/diabetes Substance use disorder/ addiction Heart disease/stroke/high blood pressure Substance use disorder/ addiction Heart disease/stroke/high blood pressure Cancer 	 Vulnerable Populations Seniors Mentally ill Low-income Top solution to health vulnerable populations meet health needs: Community outreach services 					

Evaluation of Previous CHNA and ISP

Over the past three years, representatives from AHN Grove City have focused on developing and implementing strategies to address the health needs and concerns in the study area. Additionally, AHN Grove City has evaluated the effectiveness of these strategies in meeting its goals and tackling health challenges within the community. This review of the previous implementation strategy aimed to assess how well the methods and approaches from the prior ISP were executed.

The working group reviewed each goal, objective, and strategy to identify ways to enhance their effectiveness. Internal self-assessments were used to track progress and refine each strategy and action step over the next three years. AHN Grove City has addressed the following strategies.

Social Determinants of Health

Health Priority: Access to Care

Goal: To remove barriers to achieving access to pediatric health care.

Figure 8: SDOH Access to Care Strategies from 2021 CHNA and ISP

Strategies	Action Steps	2022	2023	2024	Metrics Per Year	Outcomes 2022- June 30, 2024
 Collaborate with YMCA & Grove City Area School District to establish Pediatric Health Care Center at Highland Elementary 	 Acquire funding and open AHN facility at Highland Elementary 	X	X	Х	 Completion of the pediatric health care center Number of services and events provided Number of children, youth served 	 Secured \$850K grant; Phase #3 Planning continues, review process completed, planning for staffing, and construction of new Pediatric site. Development Office continuing funding efforts. Construction documents provided to YMCA for bidding.

Behavioral Health

Health Priority: Mental Health Services

Goal: Improve access to behavioral health services in Grove City Area School District.

Figure 9: Behavioral Health, Mental Health Strategies from 2021 CHNA and ISP

Strategies	Action Steps	2022	2023	2024	Metrics Per Year	Outcomes 2022- June 30, 2024
 Collaborate with YMCA & Grove City Area School District to establish Behavioral Health Care Center at Highland Elementary. 	 Acquire funding and open AHN facility at Highland Elementary. Develop and implement BH services and group therapy programs for elementary students. 	Х	Х	Х	 Opening of Behavioral Health (BH) Center. Number of BH services and group therapy programs provided. Number of school aged children and families served. 	• Set up display for family day at local fire department highlighting teen behavioral health and coping mechanisms.

Chronic Disease

Health Priority: Diabetes

Goal: Support community members in achieving a healthy weight and improving lifestyle choices.

Strategies	Action Steps	2022	2023	2024	Metrics Per Year	Outcomes 2022- June 30, 2024
Support community members in improving access to diabetes education.	 Partner with Primary Care Institute to add additional services and educational opportunities. Promote Onduo Program. 	х	х	х	 Number of community residents served. Number of diabetes education events provided. Number of Onduo program participants. 	 Health & Wellness Expo providing blood and glucose screenings to 75 participants

Health Priority: Heart Disease

Goal: Increase awareness and education on cardiovascular disease.

Strategies	Action Steps	2022	2023	2024	Metrics Per Year	Outcomes 2022- June 30, 2024
 Increase awareness of risks of cacardiovascular disease with healthy lifestyle changes. 	• Partner with AHN Grove City Cardiovascular Institute & Primary Care Institute to create community educational events.	X	X	x	 Number of education events provided. Number of attendees 	 Provided stroke awareness class presented to AHN Volunteers Participated in several fall prevention fairs and provided blood pressure screening, stroke education, BMI assessment, and healthy eating tips to over 1,000 attendees Stroke awareness community awareness month participant Healthy Heart Month – provided blood pressure, BMI screening, and stroke awareness activities to 30 participants Grove City College Wellness Event – Education of cardiology services at AHN – open forum

Figure 11: Chronic Disease, Heart Disease Strategies from 2021 CHNA and ISP

Health Priority: Obesity

Goal: Improve healthy lifestyle choices across the community.

Strategies	Action Steps	2022	2023	2024	Metrics Per Year	Outcomes 2022- June 30, 2024
• Encourage healthy lifestyles among community members of all ages.	• Implement community fitness programs partnering with YMCA and other community partners.	Х	х	x	 Fitness program implemented. Number of fitness programs provided. Number of community members participating in fitness programs. 	 Provided 50 food boxes and promoted healthy eating, physical activity, women's health, and fall prevention Conducted glucose, cholesterol, bone density and BMI screenings for 75 participants Participated in several hospital & community health fairs; provided health education, disease prevention screenings, BMI assessments, and fall prevention information to seniors, adults and youth (approximately 1,100 attendees) Provided 185 food boxes

Figure 12: Chronic Disease, Obesity Strategies from 2021 CHNA and ISP

Health Equity

Goal: Facilitate access and connect community to health care services.

Figure 13: Health Equity Strategies from 2021 CHNA and ISP

Strategies	Action Steps	2022	2023	2024	Metrics Per Year	Outcomes 2022- June 30, 2024
• Improve access of health care services for low-income households.	 Partner with community organizations to promote established programs. Increase marketing of current AHN initiatives in underserved communities in Mercer County. 	X	X	X	 Number of community partners. Number of low-income families connected to available services and resources. Number of underserved communities reached. 	 DEI conducted Diversity Fair at AHN Grove City for employees Dr. Tupponce presented health care careers to 200 5th graders at Hillview Elementary School Held annual holiday Light Up Night, highlighted preventive care and services at AHN to over 200 attendees of all ages, Dec. 2023; Event covered by local media Highlighted DEI throughout hospital and community Reached out to diverse populations through health education, preventive screenings to 1,059+ persons Presented health careers and health education to 265 elementary students Distributed educational materials from DEI to all staff (190)

Challenges Impacting CHNA Objectives, Path Forward Strategy

AHN Grove City did not have data readily available for the mental health services health priority goal in 2022 and 2024. While the lack of immediate data presents a challenge, the objective remains vital to the well-being of the community. It is important to note that AHN Grove City addressed the objective in 2023, where efforts were made to improve health care access and affordability. Looking forward, AHN Grove City plans to continue leveraging its partnerships with other health care organizations to maintain progress toward its goal. This continued collaboration and partnership will be central to ensuring that community members have the access to care they need, despite the current absence of detailed cost data for the upcoming year.

Secondary Data Analysis

A robust secondary data compilation provided a comprehensive and objective foundation for understanding the community's health status. The data included credible information such as public health records, census data, and behavioral health information, which offer insights into trends such as chronic disease prevalence, mortality rates, and social determinants of health. Utilizing secondary data complements findings from the primary data (e.g., interviews and surveys), and allows for comparisons with regional, state, or national benchmarks.

Information was gathered to create a regional community health profile based on the location and service areas of AHN Grove City. The main data source was Community Commons, a publicly available dashboard aggregating health indicators from national data sources. This enabled the analysis of historical trends and changes in demographics, health, social, and economic factors. Additional data sources included County Health Rankings and the U.S. Census Bureau. The data is also peer reviewed and validated, ensuring high credibility. This data compilation identifies key health priorities, informs evidence-based decision-making, and ensures the CHNA reflects a broader, data-driven understanding of the community's needs.

The comprehensive community profile generated a deeper understanding of regional issues, particularly in identifying regional and local health and socioeconomic challenges. The secondary quantitative data collection process included the following:

- 1. America's Health Rankings
- 2. Centers for Disease Control and Prevention (CDC)
- 3. Centers for Medicare and Medicaid Services
- 4. Community Commons Data
- 5. County Health Rankings
- 6. Dartmouth College Institute for Health Policy & Clinical Practice
- 7. Federal Bureau of Investigation
- 8. Feeding America

AHN Grove City Community at a Glance

Figure 14: Population

- 9. Kids Count Data Center
- 10. National Center for Education Statistics
- 11. Pennsylvania Department of Health
- 12. U.S. Department of Agriculture
- 13. U.S. Census Bureau
- 14. U.S. Department of Health & Human Services
- 15. U.S. Department of Housing and Urban Development
- 16. U.S. Department of Labor

	Total Population	Males	Females
Butler County	194,562	97,055	97,507
Lawrence County	85,907	41,879	44,028
Mercer County	110,600	54,917	55,683
Venango County	50,475	25,174	25,301
Pennsylvania	12,989,208	6,410,766	6,578,442

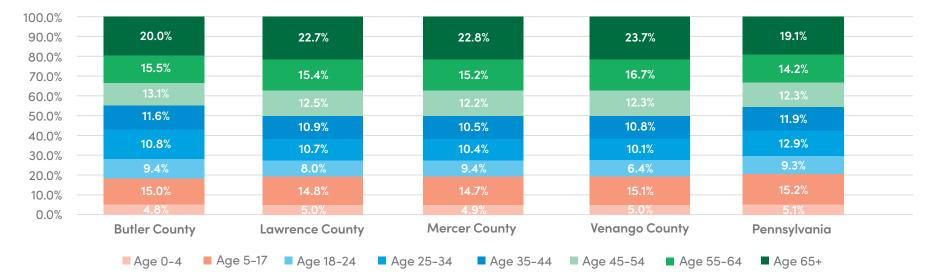
Source: U.S. Census Bureau, American Community Survey 2018-2022

Figure 15: Race

	White	Black	Asian	American Indian or Alaska Native	Native Hawaiian or Pacific Islander	Some Other Race	Multiple Races
Butler County	92.5%	1.2%	1.5%	0.1%	0.0%	0.7%	4.1%
Lawrence County	88.7%	4.3%	0.4%	0.1%	0.0%	0.8%	5.8%
Mercer County	88.1%	5.8%	0.6%	0.1%	0.0%	0.6%	4.7%
Venango County	93.8%	0.9%	0.3%	0.2%	0.0%	0.4%	4.4%
Pennsylvania	75.0%	11.0%	3.9%	0.2%	0.0%	3.9%	6.0%

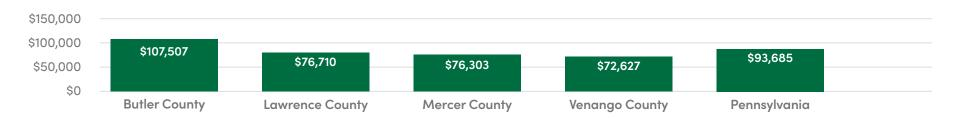
Source: U.S. Census Bureau, American Community Survey, 2020

Figure 16: Age Distribution



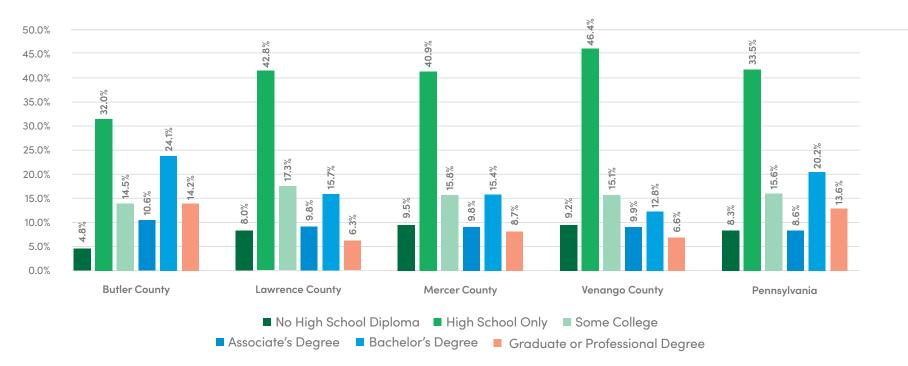
Source: Census Bureau, American Community Survey 2020

Figure 17: Median Household Income



Source: Census Bureau, American Community Survey, 2018-2022

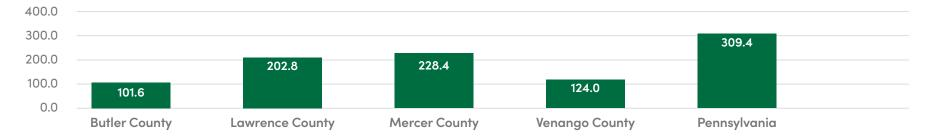
Figure 18: Education Attainment



Source: Census Bureau, American Community Survey, 2020

Figure 19: Violent Crime

(per 100,000 population)



Source: Census Bureau, American Community Survey 2020

Figure 20 below reports the number and percentage of owner- and renter-occupied housing units having at least one of the following conditions: 1) lacking complete plumbing facilities, 2) lacking complete kitchen facilities, 3) with 1 or more occupants per room, 4) selected monthly owner costs as a percentage of household income greater than 30%, and 5) gross rent as a percentage of household income greater than 30%.

Figure 20: Substandard Conditions Present in Owner- and Renter-Occupied Housing Units

Report Area	No Conditions	One Condition	Two or Three Conditions	Four Conditions
Butler County	78.62%	20.66%	0.72%	0.00%
Lawrence County	75.55%	22.96%	1.50%	0.00%
Mercer County	78.28%	20.50%	1.18%	0.05%
Venango County	80.05%	19.42%	0.53%	0.00%
Pennsylvania	72.77%	26.16%	1.07%	0.01%

Source: U.S. Census Bureau, American Community Survey 2018-2020

County Health Rankings

It is important to review rankings as they provide a clear and concise way to compare performances across different entities, helping identify areas of strength and weakness for targeted improvements. Pennsylvania's score of 1 in the Robert Wood Johnson Foundation's County Health Rankings & Roadmaps represents the "healthiest" county in a given measure. Figure 21 reveals that in 2023, Butler County's morbidity score worsened, from 1 in 2020 to 23. Additionally, Mercer County's morbidity score shifted from 2020 to 2023, going from 44 to a ranking of 47.

Examining social and economic factors is essential because they greatly impact health outcomes and disparities, shaping access to key resources such as education, employment, and health care.⁵ Understanding these factors allows for the identification of root causes and the development of targeted interventions to enhance community health. Social and economic conditions play a pivotal role in influencing our health and life expectancy. These determinants emphasize the deep connection between socioeconomic conditions and health, underscoring the need to address them to improve overall well-being and achieve better health outcomes across populations.⁴

	Year	Health Outcomes	Health Factors	Mortality	Morbidity	Health Behaviors	Clinical Care	Social & Economic Factors	Physical Environment
Butler	2023	6	6	10	3	7	4	5	60
County	2020	6	7	16	1	8	10	6	63
Lawrence	2023	65	57	64	61	50	55	59	18
County	2020	65	54	65	63	49	48	56	24
Mercer County	2023	58	42	58	47	41	21	55	32
	2020	53	50	54	44	50	54	46	23
Venango County	2023	51	54	53	42	61	57	39	20
	2020	48	46	45	43	57	44	38	26

Figure 21: County Health Rankings: (1-67 Counties in PA) (1=Healthiest)

Note: Figures in bold and highlighted in yellow indicate a value worse in 2023 than in 2020.

⁵ Social and economic factors include income, education, employment, community safety, injury and death rates, social support, and the prevalence of children in poverty.

⁶ County Health Rankings & Roadmaps

County Health Rankings are critical in shaping public health strategies and improving community well-being. These rankings serve as a vital benchmark, allowing counties to measure their health outcomes and contributing factors against those of other regions. This comparative analysis provides valuable insights into a county's strengths and weaknesses, helping to highlight areas where public health initiatives are successful and where improvements are needed. By identifying gaps in care or specific health challenges, counties can implement more focused and effective interventions to improve overall health outcomes.

Moreover, rankings play a significant role in the distribution of resources. Counties with lower rankings often face greater health disparities and may qualify for additional state or federal funding. This targeted financial assistance can be instrumental in addressing critical issues such as access to health care, economic instability, or social determinants of health that disproportionately affect vulnerable populations. As a result, poorer-ranked counties can prioritize investments in areas like health care access, nutrition programs, or housing improvements, directly contributing to health equity and long-term community development.

Publicizing county health rankings guides funding and intervention efforts and increases community awareness of health issues. When residents and stakeholders are informed about their county's standing in relation to others, it sparks greater public engagement and mobilizes support for health improvement programs. Community members, leaders, and advocacy groups are more likely to collaborate when they see where their county excels or lags, driving collective action and accountability.

Health departments, hospitals, and organizations rely heavily on rankings to shape strategic health improvement plans. These plans often include setting measurable goals, identifying priority areas such as chronic disease prevention, maternal health, or mental health services, and tracking progress. Rankings offer a quantifiable means of assessing whether health outcomes are improving, stagnating, or declining, and they allow for the adjustment of strategies to meet the community's evolving needs.

Furthermore, health rankings highlight disparities among counties, underscoring inequalities that must be addressed. For instance, counties with better access to health care, higher income levels, and robust public health infrastructure often outperform counties that lack these advantages. Highlighting these inequities encourages policy changes and concerted efforts to reduce gaps in health outcomes across regions, ensuring that all residents, regardless of where they live, have equal opportunities to achieve good health.

In summary, county health rankings are indispensable tools in public health. They enable effective monitoring of health outcomes, facilitate community engagement, and provide a foundation for evidence-based decision-making. By identifying areas for improvement, guiding resource allocation, and raising awareness of health issues, rankings are crucial in driving health equity, improving overall well-being, and ensuring that all communities can thrive.

Identifying and Prioritizing Significant Health Needs

Identification and Prioritization Planning Session

Tripp Umbach conducted an internal hospital identification and prioritization session with steering group members to present the community health need findings and to gather input on the community's overall needs and concerns. A 90-minute virtual meeting took place to rank, target, and align resources while focusing on achievable goals and strategies to address community needs. The community health needs were identified by examining data and overarching themes from the community input process and secondary data analyses.

Criteria for Identification and Prioritization

The following decision-making criteria were used to guide prioritization processes for the assessment cycle.

- Consider the CHNA needs from the previous assessment. Were those needs addressed? Or are they still being addressed?
- What were the top needs/issues from the community stakeholder's data?
- What were the top needs/issues from the community surveys?
- What were the top needs/issues from the secondary data?
- What is the magnitude/severity of the problem?
- What are the needs of vulnerable populations?
- What is the community's capacity and willingness to act on the issue?
- What is the hospital's ability to have a measurable impact on the issue?
- What hospital and community resources are available?

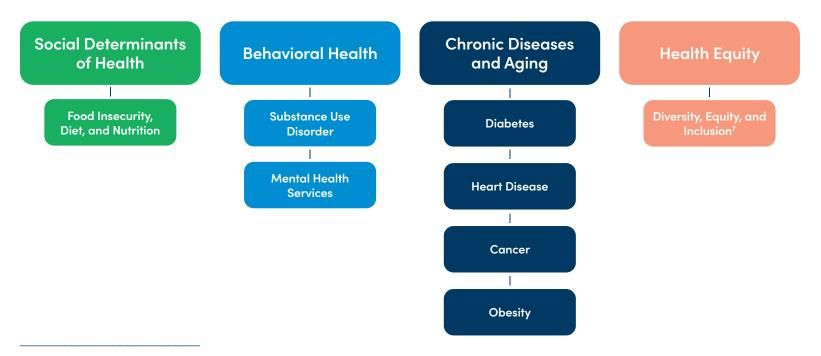
Identification and Prioritization Process

The identification and prioritization process was designed to endorse inclusivity, participation, and a data-driven approach. Participants were encouraged to review and discuss data, share narratives relevant to each community's needs, and offer their perspectives on the most pressing issues. Following an in-depth group analysis of the data, consensus was reached, and the group identified key health needs for the CHNA. This collaborative approach ensured that diverse viewpoints were considered, leading to a comprehensive understanding of the community's health priorities. The agreedupon needs reflect the shared commitment to addressing the most urgent health concerns within the AHN community.

2024 CHNA Final Identified and Prioritized Needs

AHN hospitals are dedicated to serving the residents of Pennsylvania and southwestern New York, as a nonprofit, community-focused organization. As a comprehensive health care provider, the 14 hospitals as a part of AHN serve a 14-county area and employ more than 22,000 people. The 2024 CHNA for AHN Grove City highlighted the following community needs:

Figure 22: AHN Grove City Hospital 2024 CHNA Needs



⁷ Diversity, Equity, & Inclusion includes LGBTQ+, cultural competency, and Culturally and Linguistically Appropriate Services (CLAS).

A.) Social Determinants of Health

Social determinants of health (SDOH) was identified as a community need in the stakeholder interviews, community survey, and provider survey. In addition to those three data points, SDOH was identified in the secondary data analysis. Social determinants of health (SDOH) are the conditions in which individuals are born, grow, live, work, and age, and they significantly influence a person's health and well-being. These determinants encompass a wide array of factors including socioeconomic status, education, employment, social support networks, and access to health care. These elements play a crucial role in shaping individual and community health outcomes. For example, a person's socioeconomic background can dictate their ability to afford essential resources such as nutritious food, safe housing, and quality health care services. Without these basic necessities, individuals are more susceptible to health issues, both physical and mental. Therefore, understanding and addressing SDOH is critical in promoting health equity and improving overall population health.

Economic stability is one of the most significant factors influencing health. Individuals with steady employment and higher income levels generally enjoy greater financial security, allowing them access to critical resources. These resources include the basics like food and shelter and the ability to afford health care services, including preventive care, which helps maintain long-term health. Financial stability also reduces stress levels, directly linked to better mental health. Those who experience financial hardship, on the other hand, are often at greater risk of developing chronic stress and mental health issues such as anxiety and depression. The stress of economic instability can exacerbate existing health problems and create barriers to seeking timely medical care, further contributing to poor health outcomes. Moreover, economic stability influences access to safe neighborhoods and clean environments, which are essential for preventing illnesses and promoting well-being.

Education is another fundamental determinant of health. It is pivotal in improving health outcomes by empowering individuals with the knowledge and skills necessary to make informed health decisions. Higher levels of education increase health literacy, enabling people to understand health care information, navigate the health care system more effectively, and adopt healthier behaviors. Education also opens doors to better job opportunities, improving economic stability and access to employer-sponsored health care benefits. Furthermore, educational institutions often serve as platforms for social interaction, developing community engagement and emotional support, and contributing to better mental health. In contrast, individuals with limited education may face challenges understanding health information or accessing job opportunities that offer sufficient income and health benefits. As a result, education influences individual health choices and impacts long-term health trajectories by shaping economic opportunities and social standing.

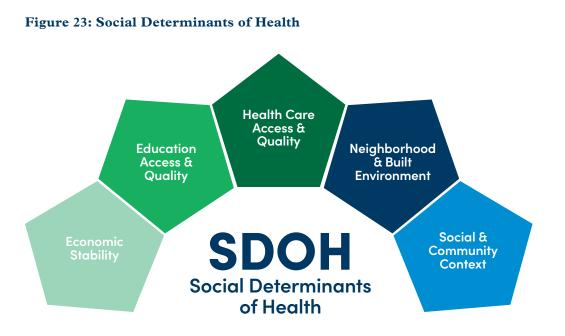
The physical environment in which individuals live is equally important. Safe housing, clean air, and access to recreational spaces influence physical health and quality of life. Living in a safe and clean environment can prevent respiratory diseases, accidents, and other health risks. For example,

exposure to pollution in urban areas or hazardous living conditions in poorly maintained housing can lead to chronic respiratory problems, allergies, or other serious health issues. Additionally, access to parks, walking paths, and recreational facilities promotes physical activity, essential for preventing chronic conditions such as obesity, diabetes, and heart disease. Conversely, individuals living in environments that lack these resources are more likely to lead sedentary lifestyles, increasing their risk of developing these conditions. Improving the physical environment by ensuring access to clean air, safe housing, and recreational facilities can greatly enhance the overall health of communities, especially in underserved or marginalized areas. Access to health care, including preventive services and timely medical interventions, ensures that health issues are addressed before they escalate, promoting better long-term health outcomes.

Equally important is the social and community context in which individuals find themselves. Strong social connections and support networks are crucial for maintaining mental and physical health. A sense of belonging within a community and access to emotional support during times of stress or hardship can significantly mitigate the impact of life's challenges. Social support has been shown to reduce the risks of mental health issues such as depression and anxiety, as well as to encourage healthy behaviors, such as regular physical activity and adherence to medical advice. On the other hand, experiences of social exclusion, discrimination, or isolation can have devastating effects on health. Discrimination and exclusion, whether based on race, gender, socioeconomic status, or other factors, can lead to chronic stress, which has been linked to a range of negative health outcomes, including cardiovascular disease, mental health disorders, and weakened immune function. Thus, creating inclusive communities and addressing social inequities is critical to reducing health disparities and ensuring all individuals have the support they need to thrive.

Access to health care is perhaps the most direct determinant of health. Obtaining timely and appropriate medical care, including preventive services such as vaccinations and screenings, is critical to maintaining good health and preventing the escalation of health problems. Individuals with regular access to health care providers are more likely to receive early diagnoses and interventions, reducing the need for costly emergency care or hospitalizations. However, many people, especially those in low-income or rural areas, face significant barriers to accessing health care, whether because of financial constraints, lack of insurance, or geographic isolation. Addressing these barriers is essential for improving health outcomes and reducing disparities. Expanding health care access through policy changes, community health initiatives, and telemedicine can help ensure that everyone, regardless of their background, has the opportunity to receive the care they need.

Ultimately, the complex interplay of these social determinants — economic stability, education, social support, the physical environment, and health care access — shapes our health and well-being. Addressing these factors is critical to promoting health equity, improving population health, and reducing community disparities. By recognizing and addressing these underlying social drivers, we can create a more equitable health care system that ensures everyone has the opportunity to achieve optimal health. Collaborative efforts among health care providers, policymakers, and community organizations are essential to tackle these determinants effectively. By recognizing and addressing the broader social factors that influence health, we can create healthier, more resilient communities and work toward reducing health disparities for future generations.

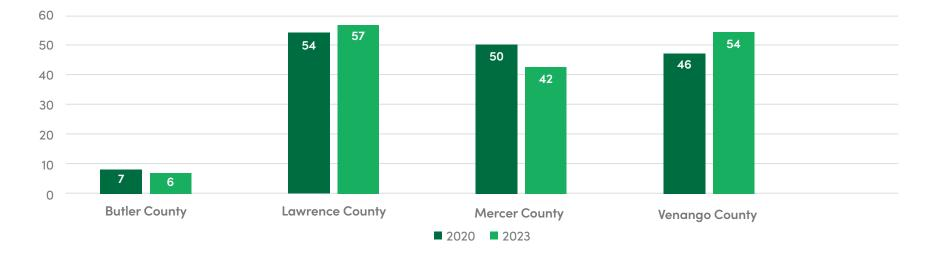


The key themes identified across stakeholder groups — through stakeholder interviews, Patient and Family Advisory Council (PFAC) group interviews, community surveys, and provider surveys — reveal several significant barriers to accessing health care. These barriers include affordability challenges, such as high out-of-pocket costs and deductibles, lack of insurance coverage, and the cost of services. Other common issues include transportation difficulties, food and housing insecurity, and a shortage of health care providers and specialists.

Additionally, gaps in health care coordination services and health literacy were highlighted, as many individuals struggle to navigate the health care system or comprehend the information provided. Access to mental health and substance use resources, affordable medications, and preventive screenings are also prominent concerns. Long waiting times, inconvenient appointment schedules, and a lack of culturally appropriate care were issues noted in the community surveys. These findings point to significant socioeconomic and systemic barriers affecting access to quality health care services.

Health factors are based on weighted scores of health behaviors, clinical care, social and economic factors, and physical environment. Those having high ranks, e.g., 1 or 2, are considered the "healthiest." Figure 24 below shows that Butler and Mercer Counties improved their health factor rankings from 2020 to 2023.

Figure 24: Health Factors Rankings



Source: County Health Rankings

Figure 25 delineates the responses from the community leader stakeholder interviews, PFAC group interviews, community surveys, and providers regarding the community's needs and health care barriers.

Figure 25: Engaging the Community Through Primary Data Collection

Stakeholder Interview	PFAC Group Interviews	Community Surveys	Provider Survey
 Affordability (i.e., out- of-pocket costs/high deductibles/copays) Lack of transportation Health literacy (i.e., inability to comprehend the information provided) No insurance coverage (uninsured/underinsured) Lack of health care coordination services (i.e., not being able to navigate the health care system) Access to substance use/ drug/alcohol resources Access to behavioral health resources Access to affordable prescription and over-the- counter medication Affordable, quality childcare 	 Health care navigation and health care coordination Lack of providers Food insecurity Transportation Housing insecurity Not enough specialists Cost of services 	 Access to preventive screenings and vaccinations Access to affordable prescription and over-the-counter medication Access to affordable healthy food options 	 Affordability Availability of services No insurance coverage Lack of transportation Lack of health care coordination services

Food Insecurity, Diet, and Nutrition

Food insecurity, diet, and nutrition was identified as a prioritized health need for AHN Grove City based on the community survey and provider survey results as well as the secondary data analysis. In addition to those data points, AHN Grove City considered their capacity to implement food insecurity, diet, and nutrition programming. Food insecurity, poor diet, and inadequate nutrition are critical social determinants of health that profoundly impact individual and population health outcomes. Food insecurity refers to the lack of reliable access to sufficient, safe, and nutritious food necessary for an active and healthy life. When individuals or families face food insecurity, they are often forced to make trade-offs between purchasing food and meeting other basic needs, such as health care or housing, which directly impact their health. According to the USDA, more than 47 million people in the United States, including one in five children, are food insecure. People who are food insecure often turn to cheaper, calorie-dense, but nutritionally poor food options, leading to increased risks of chronic diseases such as obesity, diabetes, and heart disease.

Diet and nutrition are also key factors in health, influencing everything from physical health to cognitive development. A diet lacking in essential nutrients can impair immune function, reduce energy levels, and increase susceptibility to illness. Furthermore, poor nutrition in early childhood has long-term consequences, including developmental delays, learning difficulties, and higher risks of chronic diseases later in life. Chronic conditions are disproportionately prevalent in low-income communities where access to healthy foods is limited because of food deserts, a term used to describe areas where residents have little access to affordable, nutritious food.

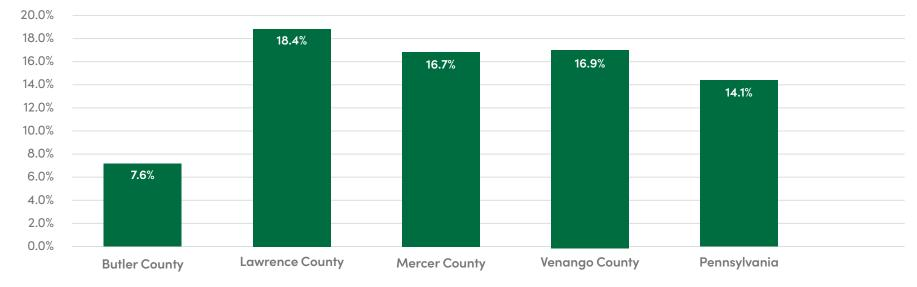
The issue of food insecurity and poor nutrition is deepened by socioeconomic disparities. Low-income families are more likely to live in neighborhoods without grocery stores that offer fresh produce, relying instead on convenience stores or fast-food outlets where unhealthy, processed foods are more accessible. This imbalance perpetuates health disparities, as individuals in these communities are at greater risk for poor diet-related health outcomes.

Addressing food insecurity and improving access to nutritious foods are essential to promoting health equity. By improving diet and nutrition, society can work toward reducing chronic disease rates and cultivating healthier communities, narrowing health disparities linked to food insecurity.

SNAP benefits are crucial because they enhance food security for low-income individuals and families, ensuring access to nutritious food and reducing hunger. By improving dietary quality, SNAP contributes to better health outcomes, lowering the incidence of chronic diseases. The program also supports economic stability by freeing up household resources for other essential needs and stimulates local economies through food purchases. SNAP is vital for children's proper growth and cognitive development, contributing to better academic performance and overall well-being. Ultimately, SNAP plays a key role in alleviating poverty and promoting a healthier, more stable society.

⁶ U.S. Department of Agriculture





Source: U.S. Census Bureau, 2021

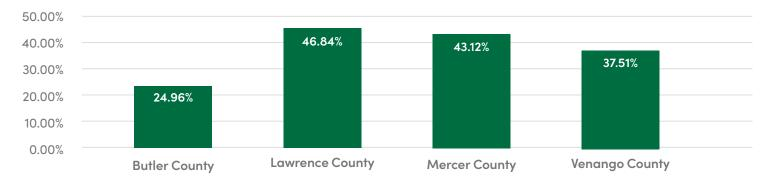


Figure 27: Unmarried Partner Households Receiving SNAP Benefits

Source: The Agency for Health care Research and Quality, 2020

Healthy dietary behaviors are supported by access to healthy foods, and grocery stores are a major provider of these foods. Grocery stores are defined as supermarkets and smaller grocery stores primarily engaged in retailing a general line of food, such as canned/frozen foods; fresh fruits/vegetables; and fresh/prepared meats, fish, and poultry. Delicatessen-type establishments are also included. Convenience stores and large general merchandise stores that also retail food, such as supercenters and warehouse club stores, are excluded.

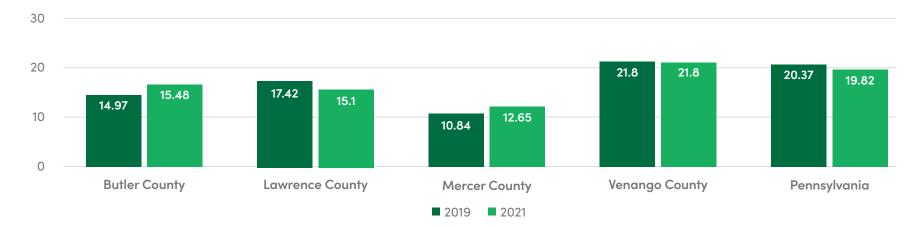


Figure 28: Food Environment – Grocery Stores (per 10,000 population)

Source: U.S. Census Bureau

The USDA Food Access Research Atlas defines a food desert as any neighborhood that lacks healthy food sources because of income level, distance to supermarkets, or vehicle access.

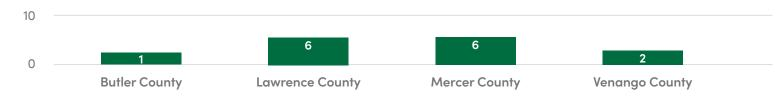
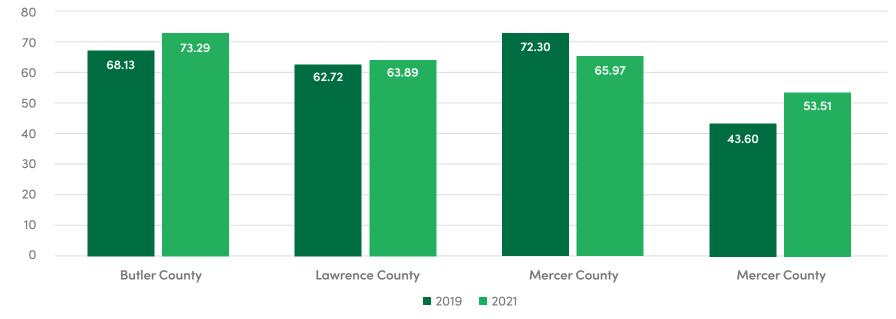


Figure 29: Food Environment – Food Desert Census Tracts

Source: U.S. Census Bureau, 2019

The prevalence of fast-food restaurants provides a measure of access to healthy food and environmental influences on dietary behaviors. Fast-food restaurants are limited-service establishments primarily providing food services (except snack and non-alcoholic beverage bars) where patrons generally order or select items and pay before eating.

Figure 30: Food Environment - Fast-Food Restaurants (per 10,000 population)



Source: U.S. Census Bureau

B.) Behavioral Health

Behavioral Health was identified as a prioritized health need for AHN Grove City based on the stakeholder interviews, community survey, and provider survey results as well as the secondary data analysis. In addition to those data points, AHN Grove City considered their capacity to implement behavioral health programming. Behavioral health is a critical issue in Pennsylvania, as the state faces rising challenges related to mental health and substance use disorders. Behavioral health encompasses mental health and substance use conditions, and Pennsylvania has taken significant steps to address the growing demand for services in these areas. According to the Pennsylvania Department of Health, nearly 20% of adults in Pennsylvania reported experiencing a mental illness in the past year; while, in 2021, there were 4,081 opioid overdose deaths in Pennsylvania, which accounted for 75% of all drug overdose deaths in the state.⁷ Mental health is an important part of Pennsylvanians' overall health and well-being, and the prevalence of mental health-related issues is increasing. Access to adequate behavioral health care remains a significant concern, especially in rural areas of the state, where provider shortages and transportation barriers further limit care options.

Including behavioral health in the CHNA allows communities to gain deeper insights into the prevalence and impact of mental health and substance use issues. This data-driven approach enables targeted interventions and the strategic allocation of resources to address these challenges effectively. By incorporating behavioral health, communities can identify obstacles to accessing care, such as stigma, lack of insurance coverage, and limited provider availability, often preventing individuals from seeking the help they need.

In Pennsylvania, the shortage of mental health professionals, particularly in rural areas, amplifies access challenges. The CHNA process highlights these disparities, allowing communities to advocate for increased funding, policy reforms, and implementing programs that expand access to behavioral health services. These actions improve individual health outcomes and strengthen the community's overall resilience and well-being. Addressing behavioral health concerns requires a collaborative approach, engaging health care providers, policymakers, community organizations, and residents to develop effective solutions that enhance mental health care across the region.

⁷ Kaiser Family Foundation

Figure 31: Behavioral Health Measures, Pennsylvania State Rankings

Measure	2020	2023
Depression	24	25
Excessive Drinking	19	25
Frequent Mental Distress	24	16
Smoking	32	31
Suicide	19	13

Source: America's Health Rankings

Substance Use Disorder

Substance Use Disorder was identified as a prioritized health need for AHN Grove City based on the stakeholder interviews, community survey, and provider survey results as well as the secondary data analysis. In addition to those data points, AHN Grove City considered their capacity to implement substance use disorder programming. The opioid crisis has been particularly devastating in Pennsylvania, one of the states most affected by the epidemic. In 2022, Pennsylvania had one of the highest opioid overdose death rates in the country, with 5,146 drug overdose deaths reported. An average of 14 Pennsylvanians die every day from overdose, and based on available data, the death toll will only continue to rise.

Besides opioids, other substances, including alcohol and methamphetamines, contribute to the state's substance use issues. Recent data indicate that alcohol use disorders affect a significant portion of the population, escalating health problems and leading to higher rates of hospitalization and emergency room visits. Moreover, the emergence of methamphetamines as a prevalent substance in Pennsylvania has raised concerns among communities.

Addressing substance use disorder requires a comprehensive approach that encompasses prevention, treatment, and recovery support. Pennsylvania has made strides in expanding access to treatment services, including medication-assisted treatment (MAT) and behavioral therapies, to meet the needs of individuals struggling with addiction. However, barriers remain, such as stigma, lack of insurance coverage, and insufficient provider availability, especially in rural areas. To combat these challenges, the state has implemented initiatives aimed at improving access to care, promoting public awareness, and enhancing coordination among health care providers, community organizations, and law enforcement agencies.

⁸ Pennsylvania Department of Health

⁹ Pennsylvania Office of the Attorney General

By prioritizing substance use disorder within the health care framework, Pennsylvania can work toward reducing the prevalence of addiction and its associated consequences. Collaborative efforts that include education, outreach, and support can help create healthier communities and aid resilience among individuals and families affected by substance use disorder.

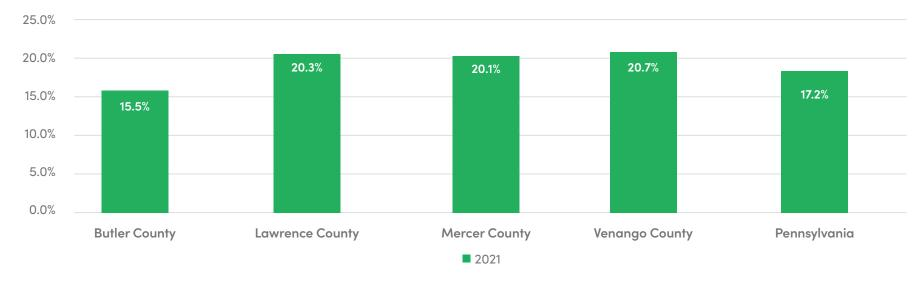
Alcohol and tobacco use are root causes and can aggravate behavioral health conditions. In Pennsylvania, alcohol and tobacco use pose significant health risks. The number of liquor stores per 10,000 population provides a measure of environmental influences on dietary behaviors and the accessibility of healthy foods. Note this data excludes establishments preparing and serving alcohol for consumption on premises (including bars and restaurants) or which sell alcohol as a secondary retail product (including gas stations and grocery stores).

Figure 32: Built Environment - Liquor Stores (per 10,000 population)



Source: U.S. Census Bureau, American Community Survey

Figure 33: Current Smokers, Percentage



Source: Centers for Disease Control and Prevention, Behavioral Risk Factor Surveillance System, 2021

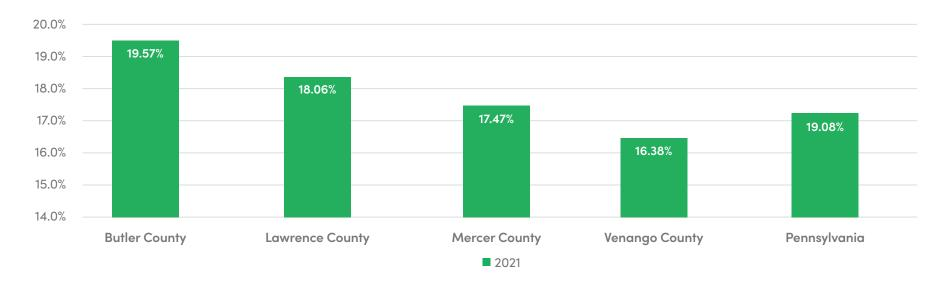
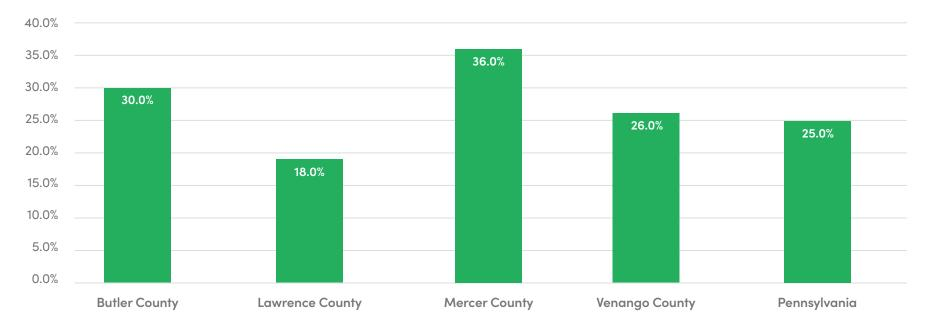


Figure 34: Adults Reporting Excessive Drinking

Source: Centers for Disease Control and Prevention, Behavioral Risk Factor Surveillance System, 2021

Figure 35: Alcohol-Impared Driving Deaths



Source: County Health Rankings, 2017-2021

Mental Health Services

Mental Health Services was identified as a prioritized health need for AHN Grove City based on the stakeholder interviews, community survey, and provider survey results as well as the secondary data analysis. In addition to those data points, AHN Grove City considered their capacity to implement mental health programming. The mental health care landscape in Pennsylvania is similarly complex. The demand for mental health services has surged in recent years, worsened by the COVID-19 pandemic, which led to increases in anxiety, depression, and stress-related conditions among the population. Around 19.7% of adults, nearly 2 million people, experience some form of mental illness, placing Pennsylvania 17th in the nation for mental illness prevalence. In Pennsylvania, 51.9% of adults with mental illness do not receive the treatment they need, impacting more than 1 million Pennsylvanians. This issue is even more critical considering the state's suicide rate, which includes 482,000 adults suffering from suicidal thoughts.¹⁰

On September 2023, the Pennsylvania Department of Human Services (DHS) announced its intent to increase rates paid in its Behavioral HealthChoices program, which provides access to mental health, substance use disorder, and other behavioral health services for Medicaid recipients. "Access to mental and behavioral health care is essential to our overall health and well-being. If we cannot get the care we need, our ability to participate in and engage fully in our responsibilities like work, school, and family will not be possible," said DHS Secretary Val Arkoosh.¹¹

Expanding access to mental health services, ensuring adequate insurance coverage, and addressing barriers such as provider shortages are essential to tackling these challenges. Additionally, targeted interventions are required for underserved populations, including those facing socioeconomic hardships and specific demographic groups disproportionately affected by mental health issues, such as minorities and the LGBTQ+ community.

¹⁰ Commonwealth of Pennsylvania

¹¹ Commonwealth of Pennsylvania

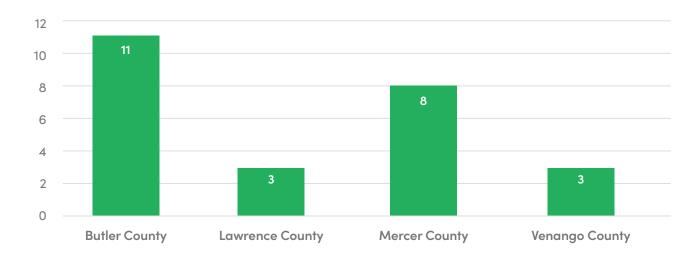
Figure 36 below shows the average number of mentally unhealthy days reported in the past 30 days (age-adjusted).

Figure 36: Poor Mental Health Days

	Avgerage Number of Mentally Unhealthy Days in the Last 30 Days
Butler County	4.4
Lawrence County	5.2
Mercer County	5.5
Venango County	5.1
Pennsylvania	4.7

Source: County Health Rankings, 2023

Figure 37: Facilities That Provide Mental Health Services



Source: County Health Rankings, 2017-2021

Mental Health Providers is the ratio of the population to mental health providers. The ratio represents the number of individuals served by one mental health provider in a county if providers were equally distributed across the population.

	Mental Health Providers Rate (per 100,000 population)
Butler County	470:1
Lawrence County	610:1
Mercer County	460:1
Venango County	460:1
Pennsylvania	370:1

Source: County Health Rankings, 2023

C.) Chronic Diseases and Aging

Chronic diseases and aging was identified as a prioritized health need for AHN Grove City based on the stakeholder interviews, community survey, and provider survey results as well as the secondary data analysis. In addition to those data points, AHN Grove City considered their capacity to implement chronic disease and aging programming. Chronic diseases and the effects of aging pose significant health challenges and have far-reaching impacts on individuals and society. Defined as long-lasting conditions that often require ongoing medical attention, chronic diseases include conditions such as diabetes, heart disease, and cancer (plus aging). These diseases can lead to severe health complications, reduced quality of life, and increased health care costs. An estimated 129 million people in the United States have at least one major chronic disease, according to the U.S. Department of Health and Human Services.¹² Addressing these risk factors is crucial for prevention and management strategies.

According to the Centers for Disease Control and Prevention (CDC), 90% of the nation's \$4.5 trillion in annual health care expenditures are for people with chronic and mental health conditions.¹³ Chronic care costs are often higher because of the increased risk of patients ending up in an emergency room or hospital. Patients with chronic conditions and "highly fragmented care" were 13% to 14% more likely to visit the ER.¹⁴ Additionally, chronic diseases contributed to 60% of all ER visits, and 4.3 million visits were likely preventable. Avoiding these preventable visits would save \$8.3 billion yearly in health care costs.¹⁵ This financial strain affects health care systems, businesses, and communities through increased insurance premiums, lost productivity, and disability costs. Moreover, individuals suffering from chronic diseases often face limitations in daily activities, leading to diminished work capacity and economic stability.

The impacts of chronic diseases extend beyond physical health; they also significantly affect mental and emotional well-being. People living with chronic illnesses frequently experience anxiety, depression, and social isolation. This interplay between physical and mental health can complicate treatment and management strategies, necessitating an integrated approach that addresses both aspects.

Adopting healthy behaviors and positive habits, including regular exercise, sufficient sleep, a nutritious diet, and avoiding tobacco and excessive alcohol can greatly lower the risk of disease and enhance overall quality of life. Maintaining a healthy lifestyle is crucial for managing specific health issues, ensuring general well-being, and decreasing the chances of being diagnosed with chronic illnesses. Chronic diseases, though prevalent, are among the most preventable health problems. Proper management of chronic diseases involves a combination of regular screenings, routine checkups, and vigilant

¹² Centers for Disease Control and Prevention

¹³ Centers for Disease Control and Prevention

¹⁴ Fragmented care often means lack of continuity in care and treatment plans. These people may not have a primary care provider to coordinate care and monitor their health over time.

¹⁵ Highmark Blue Cross Blue Shield

monitoring of treatment plans. These proactive measures help in early detection and effective management of conditions, thereby improving patient outcomes. Patient education is also crucial, as it empowers individuals to manage their conditions better, adhere to prescribed treatments, and make lifestyle changes that promote overall well-being. Multiple chronic conditions may involve or cause a person's immune system to not function properly.

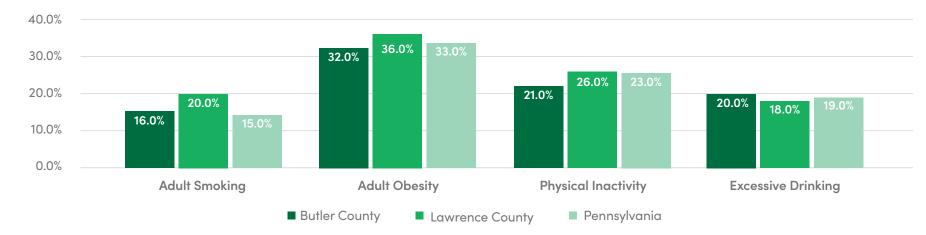


Figure 39: Behaviors Leading to Chronic Conditions

Source: County Health Rankings, 2021

Rankings for health outcomes are based on equal weighting of one length of life (mortality) measure and four quality of life (morbidity) measures. Those having high ranks, e.g., 1 or 2, are considered the "healthiest." A ranking of Figure 40 below shows that county health outcomes rankings remained the same for Butler County and Lawrence County between 2020 and 2023.

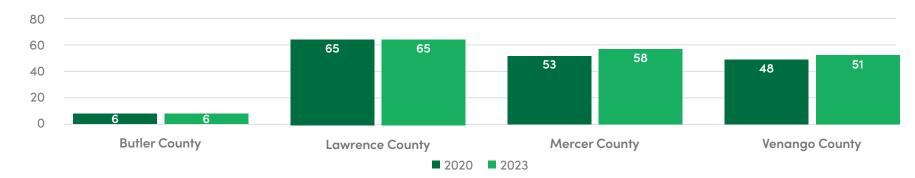


Figure 40: Health Outcomes Rankings

Source: County Health Rankings

The data collected from stakeholder interviews, PFAC group interviews, community surveys, and provider surveys highlight several major health concerns within the community. Behavioral health issues, such as anxiety, depression, post-traumatic stress disorder, and suicide, are consistently emphasized across all sources. Other prevalent concerns include chronic conditions such as heart disease, stroke, diabetes, and cancer and issues related to substance use disorders, including opioid abuse and alcohol addiction.

Being overweight and obese, often tied to poor eating habits, lack of physical activity, and unmanaged stress, are recurring themes. Aging-related problems such as memory loss, vision or hearing loss, and mobility challenges are also significant. Additionally, some groups highlighted the dangers of unsafe driving practices (e.g., DUI, speeding) as a public health concern. Overall, the findings reflect a broad spectrum of health issues, from mental and behavioral health to chronic disease management and lifestyle-related challenges.

Figure 41 delineates the responses from the community leader stakeholder interviews, PFAC group interviews, community surveys, and provider surveys regarding the top health problems the community is facing.

Stakeholder Interview	PFAC Group Interviews	Community Surveys	Focus Groups/ Interviews
 Behavioral health (anxiety, depression, post-traumatic stress disorder, suicide, etc.) Heart disease and stroke Being overweight/obesity (lack of exercise/physical inactivity) Diabetes Substance use disorder/addiction (including alcohol abuse) Aging problems (i.e., hearing or vision loss, memory loss, etc.) Cancer Poor eating habits 	 Opioid abuse Chronic illnesses (diabetes, cancer, heart disease) Behavioral health 	 Overweight/obesity/diabetes Cancer Heart disease, stroke, high blood pressure Substance use disorder/addiction Behavioral health (anxiety, depression, post-traumatic stress disorder, suicide, etc.) Lack of physical activity Poor eating habits Unmanaged stress or anxiety Risky/excessive social media use 	 Behavioral health Overweight/obesity/diabetes Substance use disorder/ addiction Heart disease/stroke/high blood pressure Cancer

Figure 41: Engaging the Community Through Primary Data Collection

Diabetes

Diabetes was identified as a prioritized health need for AHN Grove City based on the stakeholder interviews, community survey, and provider survey results as well as the secondary data analysis. In addition to those data points, AHN Grove City considered their capacity to implement diabetes programming. Diabetes is an epidemic in the United States. According to the Centers for Disease Control and Prevention, more than 38 million Americans have diabetes and face its devastating consequences. Diabetes is a significant public health concern in Pennsylvania; 1.1 million adults in the state, or 11.1% of the adult population, have been diagnosed with diabetes.

The prevalence of diabetes has been steadily increasing, reflecting national trends influenced by factors such as obesity, sedentary lifestyles, and aging populations. Among those diagnosed, many suffer from type 2 diabetes, which is often associated with lifestyle choices and can lead to serious complications if not managed effectively.

The impact of diabetes on individuals and the health care system in Pennsylvania is profound. People living with diabetes face a higher risk of developing serious health complications, including heart disease, kidney failure, and vision loss. According to the Pennsylvania Department of Health, diabetes and its complications are among the leading causes of death in the state, underscoring the urgent need for effective prevention and management strategies.

Efforts to combat diabetes in Pennsylvania include public health initiatives aimed at raising awareness about prevention, encouraging healthier lifestyle choices, and increasing access to medical care. Programs focusing on nutrition education, physical activity, and regular health screenings are essential components of these initiatives. Additionally, community organizations are working to provide resources and support for individuals with diabetes, helping them to manage their condition effectively and reduce the risk of complications.

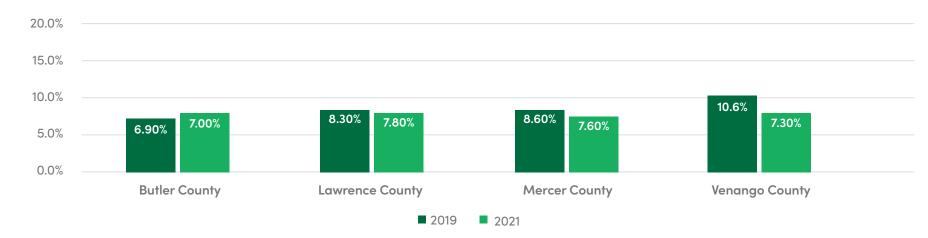
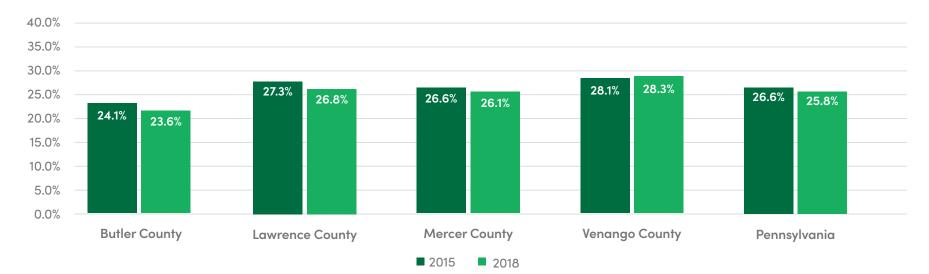


Figure 42: Adults with Diabetes

Source: Centers for Disease Control and Prevention

Figure 43: Diabetes (Medicare Population)



Source: Centers for Medicare and Medicaid Services

	Diabetes Mellitus Death Rate
Butler County	22.9
Lawrence County	27.1
Mercer County	27.2
Venango County	29.4
Pennsylvania	22.1

Source: Pennsylvania Department of Health, 2018-2022

Heart Disease

Heart disease was identified as a prioritized health need for AHN Grove City based on the stakeholder interviews, community survey, and provider survey results as well as the secondary data analysis. In addition to those data points, AHN Grove City considered their capacity to implement heart disease programming. Heart disease is a leading chronic condition in Pennsylvania, significantly impacting the health and well-being of its residents. It encompasses a range of cardiovascular conditions, including coronary artery disease, heart failure, and arrhythmias. According to the Pennsylvania Department of Health, heart disease is the leading cause of death in Pennsylvania.

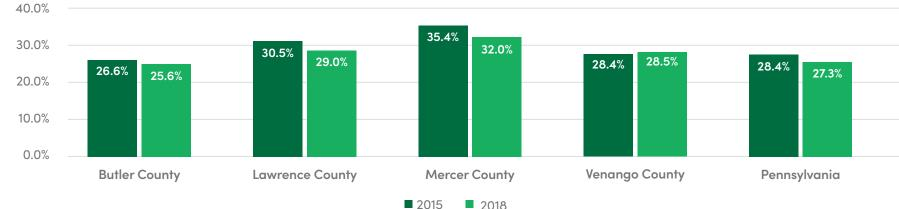


Figure 44: Heart Disease (Medicare Population)

Source: Centers for Medicare and Medicaid Services

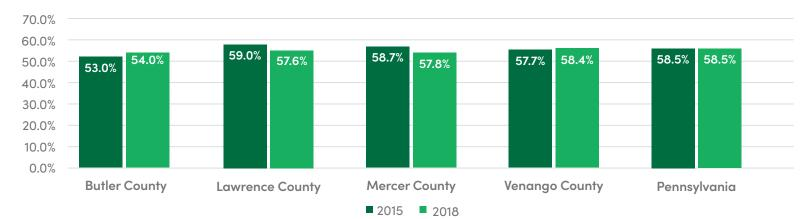
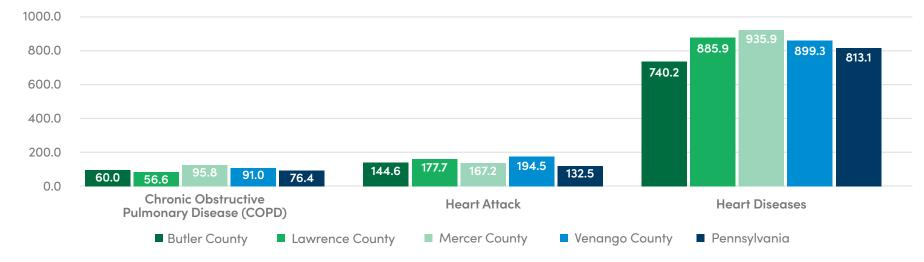


Figure 45: High Blood Pressure (Medicare Population)

Source: Centers for Medicare and Medicaid Services

Figure 46: Hospitalization Discharge Rates



Source: Pennsylvania Department of Health, 2022

Figure 47: Heart Disease Death Rates

	Heart Disease Death Rate
Butler County	171.8
Lawrence County	209.5
Mercer County	211.1
Venango County	212.5
Pennsylvania	176.4

Source: Pennsylvania Department of Health, 2018-2022

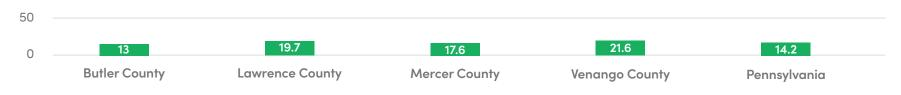
Heart disease is a broad term that encompasses various types of heart conditions that affect the heart's structure and function. The most common type of heart disease is coronary heart disease. Coronary heart disease is often referred to as "heart disease," although it is not the only type of heart disease. In America, nearly 650,000 people die from heart disease each year, and about 366,000 Americans die from coronary heart disease each year.¹⁷

Figure 48: Coronary Heart Disease Mortality Rate (Per 100,000 Population)



Source: Centers for Disease Control and Prevention, 2016-2020

Figure 49: Stroke Mortality Rate (Per 100,000 Population)



Source: Centers for Disease Control and Prevention, 2016-2020

¹⁷ National Heart, Lung, and Blood Institute

Cancer

Cancer was identified as a prioritized health need for AHN Grove City based on the community survey results as well as the secondary data analysis. In addition to those data points, AHN Grove City considered their capacity to implement cancer-related programming. Cancer is a significant chronic disease in Pennsylvania, affecting thousands of residents each year. In a study by the American Cancer Society, the number of cancer diagnoses and deaths is expected to climb in 2024. The study says about 89,410 people in Pennsylvania are projected to be diagnosed with cancer for 2024, and 27,570 people are expected to die. That is slightly up from the organization's 2023 projection of 88,450 diagnoses and 27,460 deaths.

Types of Cancer	2024 Diagnosis Estimate	2024 Death Estimate
Female Breast	13,370	1,820
Colon and Rectum	6,550	2,230
Leukemia	2,710	1,070
Lung and Bronchus	11,200	5,570
Melanoma of the Skin	3,870	N/A
Non-Hodgkin Lymphoma	3,610	930
Prostate	13,010	1,500
Urinary Bladder	4,290	N/A
Uterine Corpus	3,460	N/A

Figure 50: Pennsylvania New Cancer Diagnoses Estimates, 2024

Source: American Cancer Society

¹⁸ American Cancer Society

Figure 51 below reports the percentage of female Medicare beneficiaries aged 35 and older who had a mammogram in the most recent reporting year. The American Cancer Society recommends that women aged 45 to 54 should get a mammogram every year, and women aged 55 and older should get a mammogram every other year.

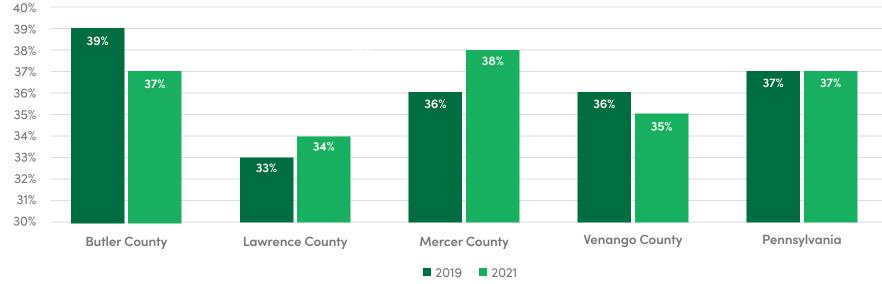


Figure 51: Mammogram Screenings

Source: Centers for Medicare and Medicaid Services

Figure 52: Age-Adjusted Rates of Selected Causes of Death

	Butler County	Lawrence County	Mercer County	Venango County	Pennsylvania
All Causes of Death	815.0	960.2	920.8	908.3	821.9
Cancer	153.1	167.8	161.9	162.3	152.9

Source: Pennsylvania Department of Health, 2018-2022

Several factors contribute to the prevalence of cancer in Pennsylvania, including lifestyle choices, environmental exposures, and genetic predispositions. Risk factors such as tobacco use, poor diet, physical inactivity, and obesity have been linked to an increased risk of developing cancers. Additionally, environmental factors, including exposure to carcinogens in air and water, can heighten cancer risk. Understanding these risk factors is crucial for implementing effective public health initiatives for cancer prevention and education.

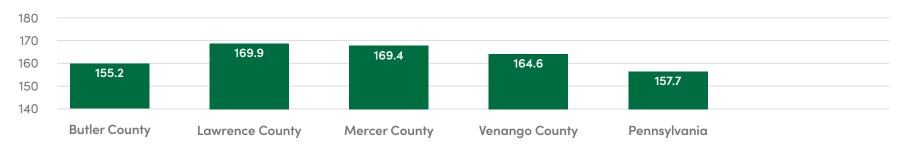


Figure 53: Cancer Mortality Rate (Per 100,000 Population)

Source: Centers for Disease Control and Prevention, CDC, 2016-2020

Figure 54: Incidence Rates by Type of Cancers

	Butler County	Lawrence County	Mercer County	Venango County	Pennsylvania
All Cancers – Male	432.4	472.9	481.9	498.7	468.0
All Cancers - Female	400.6	432.5	415.0	425.9	424.1
Breast – Female	119.3	127.8	119.3	128.1	129.1
Colon and Rectum – Male	36.3	38.4	44.6	35.1	41.5
Colon and Rectum – Female	25.3	35.4	32.6	29.0	32.7
Lung and Bronchus - Male	54.5	76.1	70.5	73.1	63.1
Lung and Bronchus - Female	44.6	55.5	50.3	62.5	51.9
Melanoma of the Skin – Male	26.0	18.1	25.7	21.5	24.0
Melanoma of the Skin – Female	25.8	14.9	20.5	15.5	16.3
Non-Hodgkin Lymphoma – Male	19.7	23.4	19.6	25.9	22.4
Non-Hodgkin Lymphoma - Female	16.6	15.6	16.1	16.5	15.8
Prostate – Male	88.2	89.8	105.0	114.8	104.6
Urinary Bladder – Male	32.4	44.3	42.2	38.8	36.5
Urinary Bladder – Female	8.4	12.0	8.3	13.8	9.4

Note: The shaded cells indicate a value that is higher than the state rate.

Source: Pennsylvania Department of Health

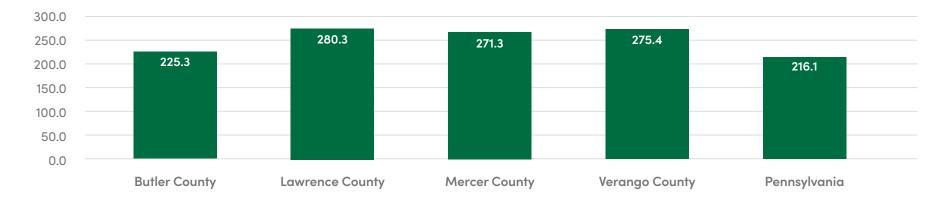


Figure 55: Cancer Mortality Rate (Per 100,000 Population)

Source: Centers for Disease Control and Prevention, CDC, 2018-2022

Obesity

Obesity was identified as a prioritized health need for AHN Grove City based on the stakeholder interviews, community survey, and provider survey results as well as the secondary data analysis. In addition to those data points, AHN Grove City considered their capacity to implement obesity-related programming. Obesity is a significant public health concern in Pennsylvania, affecting more than 3.4 million adults in the state, which translates to about 33.4% of the adult population, have obesity.

Regular physical activity can help people live longer and reduce the risk of serious health problems such as heart disease, type 2 diabetes, obesity, and certain cancers. For those already living with chronic diseases, physical activity can aid in managing these conditions and preventing complications. However, only one in four U.S. adults meets the physical activity guidelines for aerobic and muscle-strengthening activities. Insufficient physical activity carries high health and financial costs, totaling \$117 billion nationally in annually related health care expenses.

Figure 56 below shows the percentage of the population with adequate access to locations for physical activity. Individuals are considered to have adequate access to exercise opportunities if they 1) reside in a census block that is within a half mile of a park, or 2) reside in a census block that is within one mile of a recreational facility in an urban area, or 3) reside in a census block that is within three miles of a recreational facility in a rural area.

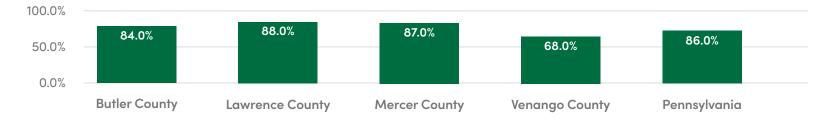
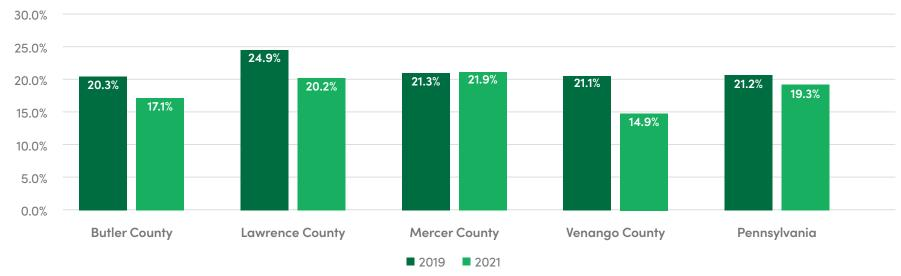


Figure 56: Access to Exercise Opportunities

Source: County Health Rankings, 2020-2023

¹⁹ Centers for Disease Control and Prevention

Figure 57: Physical Inactivity



Source: Centers for Disease Control and Prevention

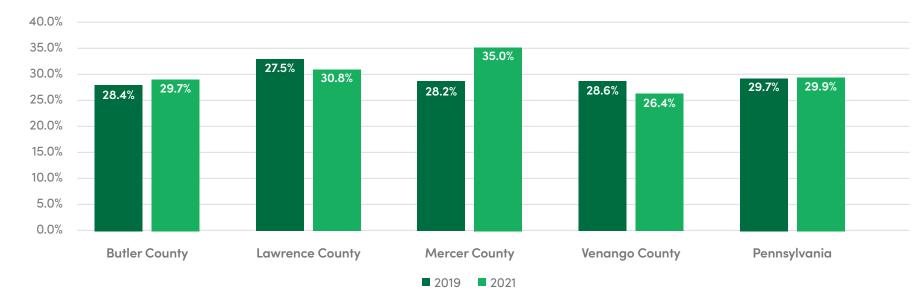


Figure 58: Obesity - Adults with BMI Exceeding 30.0%

Source: Centers for Disease Control and Prevention

D.) Health Equity

Health equity was identified as a prioritized health need for AHN Grove City based upon it being an enterprise-wide priority. In addition, AHN Grove City considered their capacity to implement health equity programming. Health equity is a crucial aspect of public health that aims to ensure that all individuals, regardless of socioeconomic status, race, ethnicity, or geographic location, have equal access to health care resources and opportunities for optimal health. The importance of health equity lies in its potential to reduce health disparities, improve health outcomes, and enhance overall community well-being.

Disparities in health outcomes are often linked to social determinants of health, including income, education, and environmental factors, which disproportionately affect marginalized populations. We can work toward a more just health care system that benefits everyone by addressing these inequities. When health disparities are reduced, it leads to healthier populations, which can result in decreased health care costs and increased productivity.

The World Health Organization (WHO) emphasizes that reducing inequities in health can lead to improved social and economic outcomes, as healthier individuals are more capable of contributing to their communities. Health equity is achieved when everyone can attain their full potential for health and well-being. Moreover, equitable access to health care develops a sense of trust and engagement among community members, encouraging them to seek necessary care and adhere to preventive measures.

Health equity is essential for creating a fair and effective health care system that serves all individuals. Addressing the root causes of health disparities and promoting equitable access to care can improve health outcomes and advance a healthier, more resilient society.

The key themes identified from stakeholder interviews, PFAC group interviews, community surveys, and provider surveys reveal a strong emphasis on improving access to both preventive health care services and education about navigating the health care system. Preventative services such as health screenings, mental health and substance abuse services, and behavioral health support are consistently highlighted as critical needs.

There is also a focus on improving community engagement through health promotion and education, community-based health programs, and services that address the social determinants of health (SDOH), such as transportation assistance, access to affordable healthy food, and safe spaces for recreation. Additionally, respondents stressed the importance of having affordable, quality care for children and seniors, as well as access to affordable housing and utilities.

Many stakeholders also called for increased access to mental health resources and education on how to utilize available health care services effectively. Health literacy classes, health coordinators, and community outreach services are seen as key components in addressing these gaps, ultimately aiming to improve overall health outcomes within the community. Figure 59 delineates the responses from the community leader stakeholder interviews, community surveys, and provider surveys regarding equitable care and maintaining optimal health.

Figure 59: Engaging the Community

Stakeholder Interviews	PFAC Group Interviews	Community Surveys	Focus Groups/ Interviews
 Preventive health care services (health screenings) Health promotion and education Behavioral health/stress management Community engagement and support Access to healthy foods Mental health and substance abuse services Transportation assistance Community-based health programs Address SDOH 	 Education on how to navigate the health care system Health coordinators Behavioral health services – education on resources Health literacy classes Preventive services 	 Access to affordable health food options Affordable, quality child and/or senior care options Affordable, safe, quality housing and utilities Access to affordable prescription and over-the-counter medication Access to affordable dental/vision care 	 Access to affordable prescription and over-the- counter medication Access to mental health resources Access to affordable healthy food options Affordable, safe, quality housing and utilities Affordable, quality child and/ or senior care options Community outreach services

Diversity, Equity, and Inclusion

Diversity, equity, and inclusion (DEI) was identified as a prioritized health need for AHN Grove City based upon it being an enterprise-wide priority. In addition, AHN Grove City considered their capacity to implement DEI programming. DEI in health care is essential for creating a system that addresses the needs of all patients and communities effectively. A diverse health care workforce brings perspectives, experiences, and cultural understandings that can enhance patient care and improve health outcomes. Research has shown that when health care providers reflect the diversity of their communities, patients are more likely to feel understood and receive culturally competent care. This representation can lead to better communication, increased trust, and better adherence to medical recommendations. Diversity in health care also benefits financial performance and employee retention, as it emphasizes the importance of addressing bias for better patient care and employee relations. Addressing health disparities, particularly those affecting people of color and LGBTQ+ communities, can significantly reduce excess medical costs, as much as \$93 billion annually.

Equity in health care involves ensuring that all individuals have access to the resources they need to achieve optimal health. This includes addressing systemic barriers that disproportionately affect marginalized groups, such as racial and ethnic minorities, the LGBTQ+ community, and individuals with disabilities. By promoting equity, health care organizations can work to eliminate disparities in health outcomes and ensure that every patient receives the quality care they deserve, regardless of their background. Implementing DEI initiatives can significantly reduce disparities in treatment, diagnosis, and overall health outcomes.

Inclusion in health care focuses on representation and creating an environment where everyone feels valued and respected. Inclusive practices encourage patients to share their concerns and experiences, leading to more personalized and effective care. Health care organizations prioritizing inclusion will likely improve employee satisfaction and retention, as staff members feel empowered to contribute their unique perspectives.

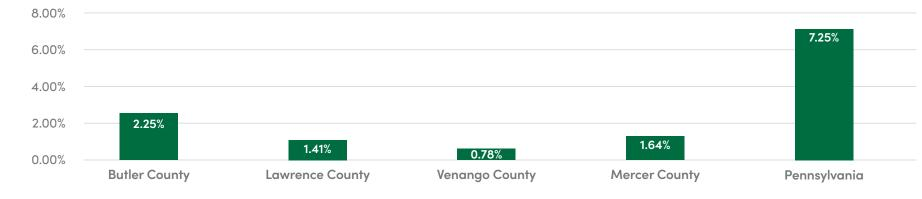
Moreover, stimulating an inclusive environment helps create a culture of safety where patients can communicate openly about their health needs without fear of discrimination or bias.

Diversity, equity, and inclusion are vital to a successful health care system. By prioritizing DEI, health care organizations can enhance patient care, reduce health disparities, and create a more supportive and effective environment for patients and health care providers.

²¹ Newsweek

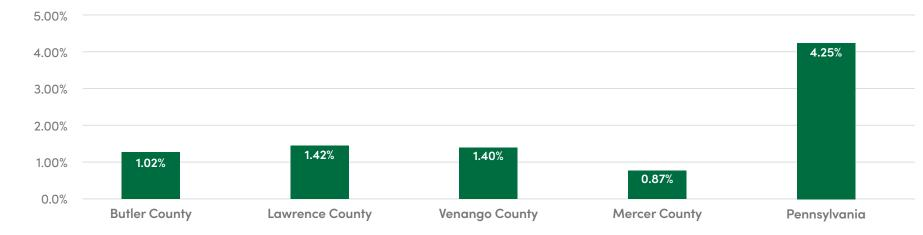
Figure 60 below reports the percentage of the population that is foreign-born. The foreign-born population includes anyone who was not a U.S. citizen or a U.S. national.

Figure 60: Foreign-Birth Population, Percent of Total Population



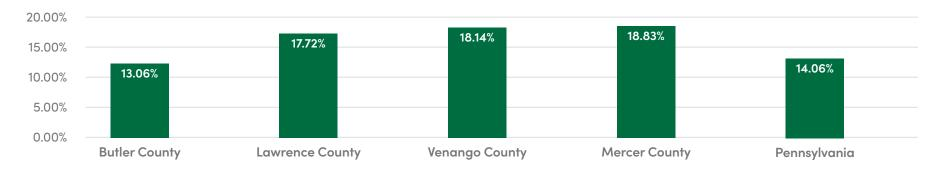
Source: U.S. Census Bureau, 2018-2022

Figure 61: Population with Limited English Proficiency (age 5+)



Source: U.S. Census Bureau, 2018-2022

Figure 62: Percentage of Population with a Disability



Source: U.S. Census Bureau, 2018-2022

Community Resources Available to Address Identified Needs

In addition to the programs and services offered to the community through AHN Grove City, there are various existing community resources available throughout the community that have additional programs and services tailored to meet all the identified needs. The following is a list of community agencies that address the identified needs.

Figure 63: Community Resources

Identified Significant Health Needs	Local Community Resources Available to Address Needs
Social Determinants of Health – Food Insecurity, Diet, and Nutrition	Mercer County Food Bank, Grove City Community Food Pantry
Behavioral Health – Substance Use Disorder	Adagio Health, Unity Recovery
Behavioral Health – Mental Health Services	Renewed Hope Behavioral Health, Catholic Charities
Chronic Diseases and Aging – Diabetes	Novo Nordisk Patient Assistance Program, American Diabetes Association
Chronic Diseases and Aging – Heart Disease	Mended Hearts, American Heart Association
Chronic Diseases and Aging – Cancer	Kits to Heart, Phil's Friends
Chronic Diseases and Aging – Obesity	American Diabetes Association, MOVE! Weight Management Program
Health Equity – Diversity, Equity, and Inclusion	Immigrant Services & Connections (ISAC), LGBT National Help Center

AHN Community Resource Inventory

AHN created a comprehensive inventory of programs and services available in the region. The inventory includes programs and services within the service areas corresponding to each priority need area. It identified the organizations and agencies serving the target populations within these priority needs, provided detailed program descriptions, and gathered information on the potential for coordinating community activities and establishing linkages among agencies. The interactive community resource can be directly accessed at ahn.findhelp.com.

Conclusion

Achieving health equity is a multifaceted challenge that exceeds the traditional boundaries of health care and requires the collaboration of various sectors within the community. Realizing that health outcomes are shaped by social, economic, and environmental factors has prompted a growing recognition that true health equity cannot be reached through medical interventions alone. It necessitates a comprehensive approach that addresses broader systemic issues such as transportation, housing, education, and employment — all of which are integral to an individual's overall well-being. The limitations of public transportation, for example, highlight how access to health care, employment, and nutritious food are interconnected and essential to bolstering health equity.

AHN Grove City's commitment, through developing its CHNA and forthcoming implementation strategy plan, demonstrates a forward-thinking approach that values community engagement and collaboration. By incorporating feedback from stakeholder interviews, group interviews, community surveys, and provider surveys, AHN Grove City ensures that the voices of the community are heard and reflected in its health strategies. Partnering with community organizations allows AHN Grove City to address not only the medical needs of the population but also the underlying social determinants of health, laying the foundation for sustainable and impactful change. This collaborative effort is essential for reducing health disparities and promoting equitable access to health care and other critical resources.

The path to achieving health equity is long and requires persistent effort, but initiatives such as those undertaken by AHN Grove City serve as a blueprint for how health care institutions can lead the charge in building healthier, more equitable communities. By embracing a multi-sector approach and addressing the root causes of health disparities, we can move closer to a future where everyone has the opportunity to achieve optimal health, regardless of their socioeconomic status, geographic location, or background. Health equity is not just a matter of fairness, but a fundamental requirement for building strong, resilient communities that can thrive for generations.

AHN Grove City is taking steps toward supporting health equity by engaging with the communities it serves. Recognizing that solutions must be informed by the lived experiences and needs of the community, AHN Grove City has committed to gathering insights through methods including surveys and interviews. These tools allow community members to share their perspectives, identify barriers to care, and suggest areas for improvement. By listening to community voices, AHN Grove City aims to ensure that its strategies are aligned with the real needs of the population. This participatory approach helps identify the root causes of health disparities and encourages trust and collaboration between health care institutions and the community. It shifts the dynamic from a top-down approach to one that empowers community members to be active partners in shaping the future of health care and health equity.

Building on the insights gathered through community engagement, AHN Grove City is preparing to develop its CHNA Implementation Strategy Plan.

This plan represents a strategic roadmap for addressing the health disparities identified in the assessment phase. The CHNA Implementation Strategy Plan will be developed in close partnership with community organizations, ensuring that it is grounded in the data collected and the population's unique needs. These partnerships are critical to the success of any health equity initiative, as community organizations often have deep connections with underserved populations and a nuanced understanding of the barriers these groups face. By collaborating with these organizations, AHN Grove City can create more targeted and effective interventions that address health care needs and the broader social determinants of health. The plan will likely include strategies to improve access to health care, enhance transportation services, promote food security, and strengthen social support networks — key areas that contribute to overall health and well-being.

AHN Grove City's commitment to developing the CHNA Implementation Strategy Plan reflects a broader dedication to improving health outcomes and advancing health equity. The focus is on treating illness and creating conditions that prevent illness and promote long-term well-being. By addressing health's social, economic, and environmental drivers, AHN Grove City and its community partners are working to reduce health disparities and ensure that all individuals can achieve optimal health, regardless of their background or circumstances. This forward-thinking approach acknowledges that achieving health equity requires sustained efforts, ongoing collaboration, and a willingness to adapt as new challenges arise. It also underscores the importance of continuous dialogue between health care providers and their communities, ensuring that health equity is not a distant goal but a reality for everyone.

Additional Information

AHN will create implementation plans that utilize the organization's strengths and resources to effectively meet the health needs of their communities and enhance the overall health and well-being of community members. For more details and to share feedback, please visit the CHNA landing page at www.ahn.org/about/caring-for-our-community/community-health-needs-assessment.



Data Limitations

It is important to acknowledge that the data collected for the 2024 CHNA has certain limitations. Secondary data used in the report covers a broader geographic area and is not specifically focused on AHN Grove City's primary service area. Additionally, the primary data gathered through stakeholder interviews, group interviews, community surveys, and provider surveys are limited in its representation of AHN Grove City's service area, as it was collected using convenience sampling.

CHNA Needs Reevaluated as Priorities Are Met

AHN Grove City has decided not to address Access to Care for the 2024 CHNA cycle while still closely monitoring Patient Access. This decision follows significant progress in enhancing access to care as approximately 30 new specialty providers have been added, increasing patient access to a wider range of services. Additionally, a new pediatrician and two new primary care providers are expected to join in January 2025, further expanding the capacity to meet community needs. Care availability for oncology patients has also improved with the integration of the New Castle Oncology practice into hospital operations. Furthermore, imaging volume has continued to grow yearly, allowing for better fulfillment of patient needs.

About Tripp Umbach

Tripp Umbach, a private consulting company, is a nationally renowned firm with extensive experience in conducting CHNAs across diverse regions and populations. In fact, more than one in five Americans lives in a community where our firm has worked. With a deep understanding of health care dynamics, Tripp Umbach employs a comprehensive approach combining quantitative and qualitative data collection methods. This enables them to capture a holistic view of community health needs, including the perspectives of medically underserved and vulnerable populations. Tripp Umbach's methodology ensures that regional stakeholders, from local health care providers to community leaders, are engaged, ensuring that the CHNA reflects a broad spectrum of community insights and priorities.

Over the years, Tripp Umbach has completed numerous CHNAs for hospitals and health care systems, nonprofit organizations, and state entities. Tripp Umbach leverages expertise in identifying pressing health needs and assists organizations in developing targeted strategies to address these issues effectively. Tripp Umbach's CHNAs comply with IRS guidelines for charitable 501(c)(3) tax-exempt hospitals, ensuring that health care providers meet regulatory requirements while improving community health outcomes. Through its rigorous and inclusive process, Tripp Umbach has consistently enabled communities to enhance their health care services, address disparities, and improve overall public health.

Trìpp Umbach