Allegheny Health Network – AHN Jefferson Hospital

Community Health Needs Assessment

2024 Report



Table of Contents

A Message From Our Presidents	4
About This Report	5
Community Health Needs Assessment Overview	6
IRS Mandate	6
CHNA Methodology	6
Community Engagement	7
About Allegheny Health Network and AHN Jefferson Hospital	8
Allegheny Health Network	8
AHN Jefferson Hospital	9
AHN Jefferson Hospital Awards and Recognitions	12
Primary Data Analysis	13
Community Stakeholder Interviews	13
Public Commentary	15
Group Interviews	16
Community Survey	19
Provider Survey	20
Evaluation of Previous CHNA and ISP	21
Social Determinants of Health	22
Behavioral Health	29
Chronic Disease	30
Health Equity	33
Challenges Impacting CHNA Objectives, Path Forward Strategy	34
Secondary Data Analysis	34
AHN Jefferson Community at a Glance.	35
County Health Rankings	39

Identification and Prioritization Planning Session. Identification and Prioritization Process A) Social Determinants of Health Food Insecurity, Diet, and Nutrition C) Chronic Diseases and Aging Cancer 60 AHN Community Resource Inventory

A Message From Our Presidents

A Healthier Future: Community Health Needs Assessment Results

Dear Valued Members of Our Community,

Earlier this year, we embarked on a journey to understand the health needs of our community through the Community Health Needs Assessment (CHNA). This comprehensive process involved gathering valuable insight from thousands of residents, hundreds of health care providers, community organizations, and local leaders. This collective effort has provided us with a clear picture of the health priorities that matter most to our community.

The CHNA identified several key areas of focus, and AHN Jefferson Hospital is committed to taking action. We are developing a strategic plan that will address the priorities, as summarized below:

• Social Determinants of Health: Food insecurity, the lack of consistent access to enough food for an active, healthy life, is a serious issue in our community. It affects individuals and families of all backgrounds, impacting their health, well-being, and overall quality of life. In addition, community members are searching for family-sustaining employment while the health care system is looking for qualified and dedicated team members.

• Behavioral Health: We believe that everyone deserves access to comprehensive and compassionate care for their mental health. However, we recognize many individuals continue to struggle in silence. • Chronic Disease Management: Chronic diseases, such as cancer, are a growing concern in our community. These conditions not only impact individual health and well-being, but also place a significant strain on our loved ones, health care system, and local economy.

• Health Equity: We believe that everyone in our community deserves access to quality health care and the opportunity to live a healthy life. We must ensure that all residents have equal access to quality, culturally appropriate health care, regardless of background, primary language, or socioeconomic status.

This is not just a hospital initiative; it's a community-wide effort. We invite you to join us in building a healthier future for our community. Together, we can make a difference.

Sincerely,

Jim Benedict, JD, CPA, MAFIS, FACHE President, Allegheny Health Network

Chong Park, MD, FACS President, AHN Jefferson Hospital

About This Report

Community Health Needs Assessment Overview

As a nonprofit organization, Allegheny Health Network (AHN) Jefferson Hospital (AHN Jefferson Hospital) is mandated by the Internal Revenue Service (IRS) to conduct a Community Health Needs Assessment (CHNA) every three years. The CHNA report from AHN Jefferson Hospital complies with the guidelines set forth by the Affordable Care Act (ACA) and meets IRS requirements. This document comprehensively analyzes primary and secondary data, examining socioeconomic, public health, and demographic information at the local, state, and national levels. AHN Jefferson Hospital proudly presents its 2024 CHNA report and findings to the community.

The community health needs assessment is vital for AHN Jefferson Hospital as it provides a thorough understanding of the health needs and challenges faced by the local population. The hospital can identify key concerns and prioritize resource allocation effectively by systematically collecting and analyzing data on socioeconomic factors, public health trends, and demographic information. This process highlights critical health issues and reveals social and environmental barriers that affect health outcomes. For AHN Jefferson Hospital, conducting a CHNA is essential for developing targeted strategies to enhance health services, improve patient care, and address the needs of underserved and vulnerable communities. By engaging stakeholders, including community-based organizations (CBOs) and public health experts, AHN Jefferson Hospital fosters a collaborative approach to health improvement, promoting a healthier, more resilient community.

AHN Jefferson Hospital's CHNA utilized a systematic method to identify and address the needs of underserved and marginalized communities within the hospital's service area. The CHNA report and the subsequent Implementation Strategy Planning (ISP) report outline strategies to improve health outcomes for those affected by diseases and social and environmental barriers.

The community needs assessment process involved significant engagement and input collection from community-based organizations, establishments, and institutions. The CHNA spanned multiple counties in Pennsylvania and New York, and encompassed 261 ZIP codes. Managed and consulted by Tripp Umbach, the CHNA process incorporated insights from community representatives, particularly those with specialized knowledge of public health issues and data concerning underserved, hard-to-reach, and vulnerable populations.

AHN Jefferson Hospital expresses gratitude to the region's stakeholders, community providers, and community-based organizations participating in this assessment and appreciates their valuable contributions throughout the CHNA process.

IRS Mandate

The CHNA report thoroughly analyzes primary and secondary data, exploring local, state, and national demographic, health, and socioeconomic factors. This report fulfills the requirements of Internal Revenue Code 501(r)(3), as stipulated by the Patient Protection and Affordable Care Act (PPACA), which mandates that nonprofit hospitals conduct CHNAs every three years. AHN Jefferson Hospital's CHNA report aligns with the guidelines established by the Affordable Care Act and adheres to IRS regulations, ensuring a comprehensive assessment of community health needs and guiding effective strategies to address them.

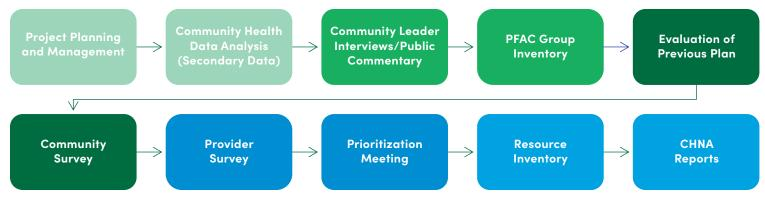
CHNA Methodology

AHN and AHN Jefferson Hospital partnered with Tripp Umbach to carry out the 2024 CHNA for AHN Jefferson Hospital. This assessment complies with IRS regulations for 501(c)(3) nonprofit hospitals and includes input from a range of stakeholders who reflect the varied needs of the communities served by AHN Jefferson Hospital. To meet IRS requirements related to the ACA, the study methodology included qualitative and quantitative data methods to identify the needs of underserved and disenfranchised populations. While multiple steps made up the overall CHNA process, Tripp Umbach worked closely with members of the CHNA working group to collect, analyze, and identify the results to complete AHN Jefferson Hospital's assessment.

CHNA Process

The CHNA roadmap was crafted to involve every segment of the community, including residents, community-based organizations, health and business leaders, educators, policymakers, and health care providers. Its purpose is to pinpoint health care needs and propose viable solutions to the identified health issues.





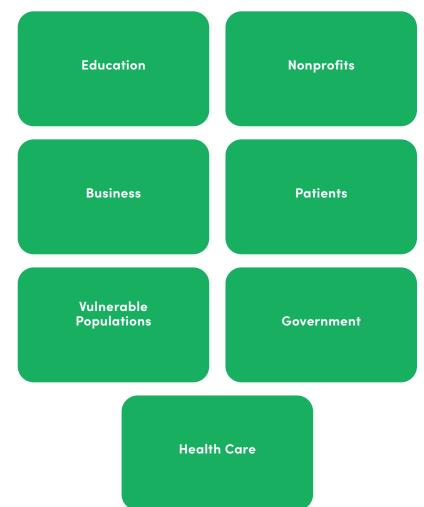
Community Engagement

The CHNA process commenced in April 2024, with the collection of quantitative and qualitative data concluding in October 2024. During this needs assessment, a diverse group of residents, educators, government and health care professionals, and leaders in health and human services from AHN Jefferson Hospital's service area participated in the study. Feedback from these leaders offered valuable insights into community issues, factors related to health equity, and overall community needs. AHN Jefferson Hospital gathered data through stakeholder interviews, group interviews, community surveys, and provider surveys to capture the community's perspectives.

County demographics and chronic disease prevalence data were obtained from local, state, and federal databases to compile secondary data. Surveys and interviews with stakeholders and providers were conducted to encourage participation from everyone living or working in the primary service area. The information collected helped identify needs, high-risk behaviors, barriers, social issues, and concerns affecting underserved and vulnerable populations.

Although the CHNA process consisted of multiple steps, Tripp Umbach collaborated closely with a working group and steering group to collect, analyze, and identify the findings necessary to complete the hospital's assessment.

Figure 2: Key Stakeholders



About Allegheny Health Network and AHN Jefferson Hospital

Allegheny Health Network

Allegheny Health Network is a leading nonprofit health system based in Pittsburgh, Pennsylvania, dedicated to providing high-quality, comprehensive health care services to the communities it serves. AHN, which is part of the Highmark Health enterprise, operates 14 hospitals, employs over 22,000 people, and has more than 250 locations providing care. AHN is an integrated health system dedicated to providing exceptional care to people in the local communities. Serving 12 Pennsylvania counties and two counties in New York, AHN brings together the services of AHN Allegheny General Hospital, AHN Allegheny Valley Hospital, AHN Canonsburg Hospital, AHN Forbes Hospital, AHN Grove City Hospital, AHN Jefferson Hospital, AHN Saint Vincent Hospital, AHN West Penn Hospital, AHN Westfield Memorial Hospital, AHN Wexford Hospital, and AHN Neighborhood Hospitals (AHN Brentwood Neighborhood Hospital, AHN Harmar Neighborhood Hospital, AHN Hempfield Neighborhood Hospital, and AHN McCandless Neighborhood Hospital).

AHN provides exceptional quality care to the region. AHN employs diverse health care professionals, including physicians, nurses, allied health staff, and support personnel. Its staff includes over 3,000 physicians, residents, and fellows; 6,000 nurses; and 22,000 employees.² The facilities have nine surgical centers, six regional cancer centers, and six health and wellness pavilions.

AHN encompasses a wide range of health care services, including acute care, outpatient services, rehabilitation, emergency care, and specialty programs. AHN is also recognized for its cutting-edge technology and research initiatives, focusing on advancing medical science and enhancing patient care.

Allegheny Health Network is a vital component of the health care landscape focused on delivering high-quality, patient-centered care. Through its extensive services, community engagement, and commitment to health equity, AHN strives to improve the health and well-being of the communities it serves. With a dedication to innovation and excellence, AHN continues to play a crucial role in shaping the future of health care in the region.

Mission Statement: To create a remarkable health experience, freeing people to be their best.

Vision Statement: A world where everyone embraces health.

² Allegheny Health Network

Figure 3: Allegheny Health Network Primary Service Area (PSA)



AHN Jefferson Hospital

AHN Jefferson Hospital is a modern, 341-bed facility located 13 miles south of Pittsburgh. The hospital is deeply committed to providing exceptional medical care in a convenient location to residents of the South Hills communities.

The facility offers a comprehensive range of health care services, including emergency treatment, diagnostic testing, medical and surgical treatment, inpatient and outpatient care, and laboratory and pathology services. Additionally, AHN Jefferson Hospital provides specialized care programs for cancer, heart and lung conditions, behavioral health, and rehabilitation.

Patient care programs are delivered by a medical staff of more than 856 physicians, supported by experienced nursing teams. Primary nursing has been a cornerstone of the hospital's approach to care since its inception, with skilled nursing units where nurses collaborate directly with physicians to develop personalized recovery plans for patients.

Most notably, many physicians, nurses, and administrative staff at AHN Jefferson Hospital share a strong sense of community with their patients. Since numerous employees reside in the South Hills, they are personally dedicated to delivering the highest quality medical care to their neighbors.

Defined Community

In the context of a CHNA, the "defined community" refers to the specific population or geographic area that the assessment targets. This community can be identified based on geographic boundaries (such as counties, cities, or neighborhoods), demographic factors (age, race, or socioeconomic status), or the population served by a health care provider or organization. Accurately defining the community is crucial for assessing health needs effectively, as it ensures that the collected and analyzed data accurately reflects that particular population's unique characteristics and health challenges.

By concentrating on a well-defined community, the CHNA delivers detailed and actionable insights, aiding in the creation of targeted health interventions, policies, and programs tailored to the residents' needs. This approach ensures that health resources are allocated efficiently and that efforts to improve health outcomes are focused where they are most needed, ultimately enhancing the overall well-being of the community.

For AHN Jefferson Hospital, the defined community is the geographic area from which a substantial number of patients accessing hospital services come. Although the CHNA considers other health care providers, AHN Jefferson Hospital is the primary provider of acute care services in the region. Therefore, using hospital service data offers the most accurate representation of the community.

In 2024, 18 ZIP codes were identified as the primary service area for AHN Jefferson Hospital. The following table highlights the study area focus for AHN Jefferson Hospital's 2024 CHNA.

Figure 4: 2024 AHN Jefferson Hospital's Primary Service Area

Zip Code	Town	County
15025	Clairton	Allegheny
15034	Dravosburg	Allegheny
15037	Elizabeth	Allegheny
15045	Glassport	Allegheny
15063	Monongahela	Washington
15102	Bethel Park	Allegheny
15110	Duquesne	Allegheny
15120	Homestead	Allegheny
15122	West Mifflin	Allegheny
15129	South Park	Allegheny
15131	McKeesport	Allegheny
15132	McKeesport	Allegheny
15133	McKeesport	Allegheny
15135	McKeesport	Allegheny
15227	Pittsburgh	Allegheny
15236	Pittsburgh	Allegheny
15028	South Versailles	Allegheny
15088	West Elizabeth	Allegheny

AHN Jefferson Hospital Awards and Recognitions

2023 The Hospital + Healthsystem Association of Pennsylvania Optimal Operations Award for the Talent Attraction Program. 2022 The Hospital + Healthsystem Association of Pennsylvania Donate Life Hospital Challenge Titanium Award 2022 The Joint Commission Hip/Knee Replacement Recertification 2022 The Joint Commission Advanced Primary Stroke Center Recertification AHN Jefferson is recognized by the National Accreditation Program for Breast Centers (NAPBC) for improving outcomes for patients with cancer. Blue DistinctionSM Center for Maternity Care. 2021 Magnet Recognition for Nursing Excellence 2021 NCDR Chest Pain-MI Registry Silver Performance Achievement Award 2021 Bariatric Surgery Excellence Award™ 2021 Superior Performance in Bariatric Surgery 2021 Among the top 10% of hospitals evaluated for Bariatric Surgery 2020-2021 Five-Star Recipient for Overall Bariatric Surgery 2019-2021 One of Healthgrades America's 50 Best Hospitals for Vascular Surgery[™] Gold Plus Heart Failure Achievement Award and Gold Plus Stroke Quality Achievement Award recognition from American Heart Association/American Stroke Association Get with The Guidelines® Blue Distinction CenterSM designation for efficiency in delivering high-quality care and better overall outcomes for spine surgery care Cribs for Kids[®] National Safe Sleep Hospital Certification at its highest designation, Gold Safe Sleep Champion International Board of Lactation Consultants (IBCLC) Care Award Baby-Friendly designation³ Keystone 10 designation for Quality Improvement in Breastfeeding First hospital in Allegheny County to earn The Joint Commission's Gold Seal of Approval® for Perinatal Care Certification Earned the Gold Seal of Approval® for Advanced Total Hip and Knee Replacement by The Joint Commission 2021 American College of Radiology (ACR) Accreditation – Mammography

³ The Baby-Friendly designation is a global initiative sponsored by the World Health Organization (WHO) and United Nations Children's Fund (UNICEF) and promoted by the Colorado Department of Public Health and Environment (CDPHE). The rigorous designation requires birth centers to have policies that enhance mother-baby bonding, offer optimal care for infant feeding, and ensure a baby's nutritional needs are adequately met, regardless of whether a mother chooses to breastfeed or formula feed.

Primary Data Analysis

Community Stakeholder Interviews

Community stakeholder interviews are essential in a CHNA as they provide valuable insights into the local population's unique challenges, priorities, and strengths. These interviews capture the perspectives of key leaders and service providers who have firsthand knowledge of health disparities, barriers to care, and available resources. Engaging stakeholders fosters collaboration, builds trust, and ensures the assessment reflects the community's needs and priorities. Their input informs the development of targeted strategies and promotes more effective and sustainable solutions, leading to improved health outcomes and stronger community partnerships. For the CHNA, telephone interviews were conducted with community stakeholders in the service area to gain a deeper understanding of the changing environment. These conversations provided an opportunity for community leaders to offer feedback on local needs, recommend secondary data sources for review, and share other relevant insights for the study. The interviews with stakeholders took place from July to September 2024 and involved individuals from the below organizations.

- 1. AHN Cancer Institute
- 2. Allegheny County Health Department
- 3. Allegheny Family Network
- 4. Allen Place Community Services, Inc
- 5. Alliance for Nonprofit Resources, Inc
- 6. Canonsburg Borough
- 7. Chautauqua Health Department
- 8. City Mission, Hope for the Homeless
- 9. Community Health Clinic Inc. Greensburg
- 10. Erie County Health Department
- 11. Grove City Area United Way
- 12. Grove City Chamber of Commerce
- 13. Grove City Police Department

14. Grove City School District
15. Jeannette City Schools
16. Jefferson Regional Foundation
17. Life Options Pittsburgh
18. Municipality of Monroeville
19. Neighborhood Resilience Project
20. North Side/Shore Chamber
21. Sheep Health Care Center
22. The Monroeville Foundation
23. Westfield Memorial Hospital Board
24.Westfield Memorial Hospital Foundation
25. Westmoreland Chamber of Commerce
26. Westmoreland Transit

As part of the assessment, 30 interviews were conducted with community leaders and stakeholders.⁴ The qualitative data collected from these interviews capture the opinions, perceptions, and insights of the CHNA participants, offering valuable perspectives that enriched the qualitative analysis. Through these discussions, key health needs, themes, and concerns were identified. Each broad theme included several specific issues. Below are the primary themes highlighted by community stakeholders as the most significant health concerns in their area.

1. Affordability

- 2. Behavioral health (mental health and substance abuse)
- 3. Transportation issues
- 4. Health literacy
- 5. Insurance coverage/issues

- 6. Health care coordination (lack of health care coordination services)
- 7. Chronic conditions/diseases (heart disease, diabetes, cancers, etc.)
- 8. Affordable housing
- 9. Lifestyle and health habits (unhealthy eating habits and inadequate physical activity)
- 10. Aging problems

⁴ It is important to note that while 26 organizations are listed, multiple individuals were interviewed representing the same organization.

Figure 5: Community Stakeholder Summary Analysis

Community Stakeholder Summary Analysis: Community Residents								
 Significant Health Problems (Top 5) 1. Overweight/Obesity/Diabetes 2. Heart disease/stroke/high blood pressure 3. Behavioral Health 4. Substance use disorder/addiction 5. Aging problems Risky Behaviors (Top 5) 1. Substance use/drug/alcohol/smoking/ tobacco 2. Lack of exercise/physical activity 3. Poor eating habits 4. Unsafe driving 5. Unmanaged stress or anxiety 	 Health Factors Contributing to Healthy Community (Top 3) 1. Access to preventive screenings and vaccinations 2. Access to affordable prescription and OTC medication 3. Access to affordable healthy food options Social Factors Contributing to Healthy Community (Top 3) 1. Overall feeling of safety/security 2. Safe places to walk/play 3. Affordable, safe, quality housing/ utilities 	 Factors that Improve Quality of Life in the Community (Top 5) 1. Safe places to walk/play and accessible, affordable community activities 2. Access to affordable prescription and OTC medication 3. Access to affordable healthy food options 4. Affordable, quality child and/or senior care options 5. Access to mental health resources 						

Public Commentary

As part of the CHNA, Tripp Umbach gathered feedback on the 2021 CHNA and Implementation Strategy Plan on behalf of AHN Jefferson Hospital. Input was requested from community stakeholders identified by the working group. This process allowed community representatives to respond to the methods, findings, and actions taken as a result of the 2021 CHNA and ISP. Stakeholders addressed questions developed by Tripp Umbach. The public comments below summarize the feedback provided by stakeholders regarding the previous documents. The study's data collection took place from July to September 2024.

In the assessment, 54.5% of respondents confirmed that input from community members or organizations was included. Additionally, 33.3% indicated that the report did not exclude relevant community members or organizations. When asked about unrepresented health needs in the community, 42.8% stated no such needs.

Respondents identified several benefits of the CHNA and ISP for their community. They highlighted improved care quality, which enhances patient outcomes and reduces provider biases, as a significant advantage. There was also an expanded understanding of social determinants of health and behavioral health services. Data provided by the CHNA supported funding and planning efforts, though some felt the initiatives did not achieve their intended impact. Participants noted consistent perceptions of health care needs across organizations and appreciated engagement in community meetings and support for events through AHN. While new initiatives, such as a café and a more diverse staff, were introduced, respondents emphasized the need for increased collaboration and follow-through, particularly regarding pediatric and mental health services. Additionally, there were concerns about the lack of implementation of proposed initiatives. Overall, respondents recognized the CHNA as a valuable tool for hospitals to better understand the root causes of health issues and to serve as a useful framework for future planning.

Group Interviews

Group interviews were conducted to gather diverse perspectives and foster collaborative dialogue among key stakeholders. This approach encourages participants to share insights, identify common challenges, and explore potential solutions in a collective setting.

The group interviews allowed more stakeholders to actively participate in the CHNA by creating a collaborative environment where multiple voices could be heard simultaneously. This format encouraged open dialogue, allowing participants to share their experiences, insights, and concerns freely. It also allowed individuals who might not have engaged in one-on-one interviews to contribute their perspectives, fostering inclusivity. This collective input enriched the CHNA, ensuring a more well-rounded and representative understanding of the community's health priorities.

Qualitative data was collected from two group interviews representing the Patient Family Advisory Council (PFAC) at AHN. The group interviews had seven participants. Feedback from the PFAC interviews provided information through the lens of representatives who provide services and directly interact with community residents.

PFAC Group 1

The PFAC group identified the following as the most significant barriers and issues for people not receiving care:

- Continuity of care, especially for older people with multiple providers and little coordination. This led in part to the opioid crisis.
- Obtaining appointments promptly need more providers.
- Management of chronic illnesses such as diabetes and hypertension must be improved.
- Reimbursement and insurance issues, including cost of care and copays.
- Domestic violence with an increase in elder abuse.

- Food insecurity in children and elderly population.
- Transportation is a significant barrier, especially in rural communities, leading to less preventive care access.
- Need for an integrated technology system that brings all providers and care not just medical to coordinate care and health maintenance.
- Housing insecurity, transportation, food insecurity.
- They ask SDOH questions upon intake but don't follow up. It feels more like a "check the box" with no intention of doing anything. There are not enough community health and social workers to follow up.
- Behavioral health services that integrate with medical and wellness services are needed; the systems are separate and not coordinated.
- Staffing issues and lack of workforce have resulted in experienced providers who provide poor care.
- The staffing of health care workers who provide care navigation and health coordination must be increased.
- Must take services to where people are and expand public health models that work to provide services much earlier.
- More church food banks where education and screenings are provided where folks are picking up food.
- Mobile vans that bring care into the community regularly.
- The economic design of health care must change from the old model of investing billions in health care facilities and expensive equipment to using the money for prevention and wellness.
- It sends a mixed message in the community that hospitals invest billions in facilities for sick care when the community needs population health investment.
- Health fairs, health literacy classes, and care coordination with patient engagement through technology are more often controlled by the patients.

PFAC Group 2

The PFAC group identified the following as the most significant barriers and issues for people not receiving care:

- Lack of clear communication with patients.
- Health literacy and issues with patients using technology.
- Poor navigation between insurance and care delivery throughout the entire health care system.
- Not enough specialists cause impossibly long wait times that impact care and health.
- Long wait times for care and even to talk with someone to help patients know what to do.
- Impossible to navigate the system.
- Solutions for staying healthy include focusing the health care system on chronic conditions, especially with older patients.
- Better health care coordination is essential.
- Education on treatments, medication, how to pay, and how to work with insurance companies.
- Health improvement and maintenance are overlooked in a sick care-focused system, and they must become a priority, as in other countries.
- There is a need for patient health coordinators who prioritize preventive care, but there is a power struggle between what is suitable for patients and what is best for the health care system's bottom line.
- The health care system must move from passiveness to a proactive health-first organization that fights for patients' health, not their dollars.
- The system must be accountable and look at inefficiencies and waste, like building new buildings.
- There is a need to advocate for better public policy that promotes collaboration among health care systems and does not promote competition.
- Focusing on telehealth can be a beneficial, cost-effective model of care, but the government and payers need to support this financially.
- The ability for patients to finally see their medical reports represents a massive change for good. The patient must drive the entire system, not the provider or insurance company.

Community Survey

A community survey was conducted to collect data from residents within AHN's service area and the broader region. The survey highlighted specific health needs and concerns, including those of vulnerable populations that may not be apparent through other methods. By obtaining detailed input from community members and stakeholders, organizations can make more informed decisions on resource allocation and develop targeted interventions. Ultimately, the community survey ensures that health and social initiatives align with the community's needs, leading to more effective and efficient health care delivery.

Working with the CHNA working group, a quality-of-life survey instrument was created and distributed to patients and community residents using AHN services.

The community survey was active from July to September 2024, and 3,437 surveys were collected and used for analysis. Below are the top "health problems" AHN Jefferson Hospital residents reported in their community, descending from the most to the least identified.

- 1. Overweight/obesity/diabetes
- 2. Heart disease, stroke, high blood pressure
- 3. Behavioral health (anxiety, depression, post-traumatic stress disorder, suicide, etc.)
- 4. Substance use disorder/addiction
- 5. Aging problems (hearing or vision loss, memory loss)

Below are the top "risky behaviors" AHN Jefferson Hospital residents reported in their community, descending from the most to the least identified.

- 1. Substance use/drug/alcohol/smoking/tobacco
- 2. Lack of exercise/physical activity
- 3. Poor eating habits
- 4. Unsafe driving
- 5. Unmanaged stress or anxiety

Figure 6: Community Survey Summary Analysis

Community Stakeholder Summary Analysis: Community Residents									
Significant Health Problems (Top 5) 1. Overweight/Obesity/Diabetes	Health Factors Contributing to Healthy Community (Top 3)	Factors that Improve Quality of Life in the Community (Top 5)							
 Heart disease/stroke/high blood pressure 	 Access to preventive screenings and vaccinations 	 Safe places to walk/play and accessible, affordable community activities 							
 Behavioral Health Substance use disorder/addiction 	2. Access to affordable prescription and OTC medication	 Access to affordable prescription and OTC medication 							
5. Aging problems	 Access to affordable healthy food options 	 Access to affordable healthy food options Affordable, guality child and/or senior 							
Risky Behaviors (Top 5)	Social Factors Contributing to Healthy Community (Top 3)	5. Access to mental health resources							
 Substance use/drug/alcohol/smoking/ tobacco 	1. Overall feeling of safety/security								
2. Lack of exercise/physical activity	2. Safe places to walk/play								
3. Poor eating habits	3. Affordable, safe, quality housing/utilities								
4. Unsafe driving									
5. Unmanaged stress or anxiety									

Provider Survey

A provider survey was employed to capture health care professionals' unique insights and experiences interacting directly with the community. Providers offer perspectives on emerging health trends, service gaps, barriers to care, and population health challenges. Their input helps identify both unmet needs and existing resources, guiding the development of targeted strategies to improve health outcomes. Additionally, provider surveys enhance the credibility of the CHNA by incorporating expert opinions, ensuring that recommendations align with the realities of health care delivery and the population's specific needs.

The provider survey was conducted from September 4 through September 15, 2024, during which time 232 surveys were collected for analysis. The responses below summarize the key results from the survey.

Figure 7: Provider Survey Summary Analysis

Provider Survey Summary Analysis									
Community	Economics	Health	Population						
 Most Important Health Factors (Top 3) 1. Access to affordable prescription and OTC medication 2. Access to mental health resources 3. Access to healthy food options Most Important Social Factors (Top 3) 1. Affordable, safe, quality housing 2. Adequate employment 3. Overall feeling of safety and security AHN Hospitals 1. Address the needs of diverse and at-risk population 2. Ensure access to care for everyone, regardless of race, gender, education, and economic status 	 Barriers to Care (Top 5) Affordability Availability of services No insurance coverage Lack of transportation Lack of health care coordination services What is needed to improve quality of life and health Access to affordable prescription and OTC medication Access to mental health resources Access to affordable healthy food options Affordable, safe, quality housing Affordable, quality child and/or senior care options 	 Most Significant Health Problems Behavioral Health Overweight/obesity/diabetes Substance use disorder/ addiction (tie) Heart disease/stroke/high blood pressure (tie) Overall health concerns Behavioral Health Overweight/obesity/diabetes Substance use disorder/ addiction Heart disease/stroke/high blood pressure Substance use disorder/ addiction Heart disease/stroke/high blood pressure Cancer 	 Vulnerable Populations Seniors Mentally ill Low-income Top solution to health vulnerable populations meet health needs: Community outreach services 						

Evaluation of Previous CHNA and ISP

Over the past three years, representatives from AHN Jefferson Hospital have focused on developing and implementing strategies to address the health needs and concerns in the study area. Additionally, AHN Jefferson Hospital has evaluated the effectiveness of these strategies in meeting its goals and tackling health challenges within the community. This review of the previous implementation strategy aimed to assess how well the methods and approaches from the prior ISP were executed. The working group reviewed each goal, objective, and strategy to identify ways to enhance their effectiveness. Internal self-assessments were used to track progress and refine each strategy and action step over the next three years. AHN Jefferson Hospital has addressed the following strategies.

Social Determinants of Health

Health Priority: Cost of Care

Goal (1 of 2): Reduce costs that may have a direct benefit to reducing patients' out-of-pocket and risk adjusted per member per month insurance health care expenses.

Impact: (1) Eliminate inefficient prescribing process; (2) decreased out-of-pocket costs for patients' medication; (3) reduced readmission rates; and (4) reduced emergency department (ED) visits due to negative side effects or ineffective antibiotic treatment.

Figure 8: SDOH Cost of Care Strategies from 2021 CHNA and ISP

Strategies	Action Steps	2022	2023	2024	Metrics Per Year	Summary of Outcomes 2022 – June 30, 2024
Implement at least one project(s) aimed at reducing medical prescription (Rx) expenditures.	 Introduce Real-Time Prescription Benefit (RTPB) tool. Educate providers on new technology. Demonstrate how to use the platform to providers/staff for optimal outcomes. 	x	x	x	 The cost savings of moving the patients to the lower cost medications. Number of patients benefitting from services. 	 Achieved over \$6 Million in estimated and reduced medical prescription costs using the RTPB and education enabled providers to make lower cost choices for patients. Practice champions have been identified and training as begun. Other staff have been notified as to what is being asked of the practice. The platform identifies how many days until the refill is due ad well as days past due. The champion will notify the patient using motivational interview language such as "Can Dr. Smith count on you to pick up your medication today?
Reduce incidence of negative side effects or ineffective antibiotic treatment for infection.	 Involve pharmacists in culture follow-up process for Emergency Department (ED) visits for urinary tract infections (UTIs), wound infections, throat cultures, and sexually transmitted diseases (STDs). Develop an algorithm or a standardized protocol that pharmacists can make recommendations. Review culture alerts received after discharge from ED and when appropriate. 	x	x	x	 Percent of appropriate antibiotic based on bacteria. Percent of appropriate duration of treatment based on type of infection. Percent of readmissions return visits to ED for same issue of side effect from treatment. 	 Reviewed 815 patients for incidence of negative side effects or ineffective antibiotic treatment. The Pharmacy Department request 100 day fills at the same price as 90 days. The patient gets 30 days of free medication. CMS's definition of proportion of days covered members need at least 80% of their medication covered, and 3x100 is 300/365 is >80%.
Implement a project to address medication needs of discharged patients.	• Develop Meds to Bed program to improve patient outcomes with medication adherence through upfront education, clarification of questions, and resolution of insurance issues.	x	x	x	 Number of patients utilizing the Meds to Beds program. Number of patients utilizing Meds to Beds with medication-related admissions. 	 Served medication needs of 18,907 patients Prescription needs of 13,310

Health Priority: Cost of Care

Goal (2 of 2): Increase access to appropriate primary and specialist care.

Impact: Patients more connected to PCP and additional resources.

Strategies	Action Steps	2022	2023	2024	Metrics Per Year	Summary of Outcomes 2022 – June 30, 2024
Address health care needs of Front Door Initiative patients discharged from ED.	 Connect patients without a PCP with a primary care office. Support patients who would like to change their PCP to identify a new provider. Connect patients with additional resources if they have barriers for reaching their PCP. Connect patients with case managers or social workers for their insurance providers for further support. 	Х	X		 Number of patients without a PCP who have been connected to a PCP. Number of patients connected with additional resources to overcome barriers that prevent them from accessing health care. Number of patients connected with insurance providers; social worker/ case manager. 	 Connected 106 patients to a PCP Connected 281 to additional resources Referred 28 to social worker/ case worker

Figure 9: SDOH Cost of Care Strategies from 2021 CHNA and ISP

Health Priority: Food Insecurity, Diet, and Nutrition

Goal: Identify and address food insecurity for AHN Jefferson patients.

Impact: (1) Number of patients referred to food distribution sites; (2) patient consultations at AHN Jefferson Healthy Food Center; (3) patients receive food bags through inpatient of Emergency Department (ED).

Figure 10: SDOH Food Insecurity Strategies from 2021 CHNA and ISP

Strategies	Action Steps	2022	2023	2024	Metrics Per Year	Summary of Outcomes 2022 – June 30, 2024
Connect food-insecure patients to Health Food Center and other regional food resources.	 Identify food insecure patients. Partner with the Healthy Food Center, food distribution sites, and Greater Pittsburgh Area Food Bank. Refer patients who screen positive for food insecurity to Health Food Center or food distribution sites through the Greater Pittsburgh Area Food Bank. 	x	х	х	 Number of patients referred to the Healthy Food Center through the Front Door Initiative. Number of patients referred to food distribution sites. Number of patients who receive food bags through the ED. 	 Served/referred over 2257 persons to the Healthy Food Center, Lifespan and other food services. 9 patients referred to other food distribution site 331 referrals from (FindHelp) Community Support Platform
Increase utilization of food screenings and referral process.	 Educate providers and CBOs on food insecurity screening and referral process. Identify food-insecure patients and community members through SDOH screening tool. Screen patients for food insecurity. Refer patients to Health Food Center who screen positive. Assess needs of population served (food access, transportation, utensils, education, recipes, other SDOH needs). Provide healthy foods based on individual needs (chronic disease/preference/cultural, education, community resources, SNAP, WIC). 	x	х	X	 Number of patients referred to Health Food Center. Number of patients who complete referral process and visits new vs. follow up. Number of people served. Number of meals provided. 	 6,601 total people served Provided over 98,230 meals

Health Priority: Transportation

Goal: Increase patient access to available transportation resources in the region.

Impact: (1) Number of Emergency Department (ED) patients connected with Medical Assistance Transportation Program (through Allegheny County) (MATP); (2) Number of patients connected with MATP and ACCESS; and (3) Number of patients supported by Outpatient Transportation Program.

Figure 11: SDOH Transportation Strategies from 2021 CHNA and ISP

Strategies	Action Steps	2022	2023	2024	Metrics Per Year	Summary of Outcomes 2022 – June 30, 2024
Increase access to MATP and ACCESS services.	 Provide transportation for rides home from ED by Allegheny County MATP contract holder Traveler's Aid. Track every patient who receives a ride home from the ED to receive an MATP application and enroll all eligible patients. Refer patients with transportation needs to Front Door Initiative (FDI) for further MATP. Enrollment and ACCESS referrals. 	Х	x	X	 Number of patients receiving zTrip or bus pass vouchers in the ED due to lack of transportation. Number of FDI patients referred to MATP and ACCESS. Number of patients enrolled in ACCESS or MATP. 	 Provided 858 ZTrip, cab or bus transports Referred 50 to MATP and ACCESS Referred 4 FDI patients to MATP and ACCESS
Increase transportation for already established AHN Jefferson patients unable to utilize any other forms of transportation (i.e., public transportation, ACCESS, MATP, family, friends).	 Gain approval through application and review process. Provide rides for AHN Jefferson Hospital service at the hospital, Medical Office Building (MOB), Jefferson Medical Arts Building (JMA), Behavioral Health, or Aquatics Center. 	Х	x	Х	• Number of free round-trip rides provided.	 Arranged 2,705 round trip transport rides

Health Priority: Workforce Development

Goal: Provide support and career opportunities to prospective and current JH employees.

Impact: (1) Number of environmental services (EVS) employees and supervisors participating in English as a Second Language (ESL) classes; (2) results of pre- and post-evaluation for ESL classes; (3) engage current and potential talent.

Figure 12: SDOH Workforce Development Strategies from 2021 CHNA and ISP

Strategies	Action Steps	2022	2023	2024	Metrics Per Year	Summary of Outcomes 2022 – June 30, 2024
Increase internal outreach efforts to increase allied health career paths.	 Conduct internal meetings for AHN Jefferson Hospital employees. Implement community events. 	Х	x	x	 Number of community events. Number of internal meetings. Number of participants. 	 Held 15 community events: 8 high school visits; targeted 5 community organizations with culturally diverse populations; held 2 college campus events Held 32 1:1 meetings with potential students; 7 current JH employees and 25 external candidates. Five (5) of the 32 were diverse students Conducted over 105 community events and held over 197 internal meetings for employees, students, and potential students
Partner with Literacy Pittsburgh to implement ESL courses for the Environmental Services Department.	 Determine level of English for current employees who are non-English speakers. Establish curriculum and class cadence. Establish class start date and timing. 	Х	х	x	 Number of EVS employees enrolled in courses. Number of supervisors participating in ESL cultural competency trainings. Number of classes held throughout the year. 	• 46 total participants

Health Priority: SDOH – All

Goal: Identify and connect patients with SDOH needs to community resources at Front Door Initiative.

Impact: (1) Referrals to community resources; (2) decreased readmission rates; (3) increased community referrals; (4) increased number of food packages provided; (5) improved adherence to medical appointments and follow-up appointments; (6) improved quality of life.

Summary of Outcomes Strategies Action Steps 2022 2023 2024 **Metrics Per Year** 2022 – June 30, 2024 • Number of patients Screen and assess social factors • screened for SDOH in the impacting patient health and acute ED. physical emergencies. Number of referrals to FDI • Connect with organizations to from various sources (iPad understand what resources are Through the self-assessment, nurses, available for patients with a multiplicity Front Door physicians, social work, of needs. Initiative, case management). • Screened 18,344 ED assess and patients • Follow up with patients for three to four address social Number of referrals to months post-discharge. determinants community resources. • Referred 4,170 patients of health Document demographic, referral, and (SDOH) needs Х Х Х Documented Healthy Days • Connected 448 patients to closed loop data for patients referred to measures for patients for patients community resources the Front Door Initiative. across FDI touchpoints. in the ED by Closed loop data for connecting them • Increase opportunities for ED staff to • Comparison of per member patient connections with to community engage with FDI and learn about SDOH. per month (PMPM) costs community resources - 151 resources to help of patients engaged with them meet their • Implement staff training on cultural FDI to those who are needs. competency, social determinants of not engaged in similar health, Emergency Nursing Pediatric populations. Course (ENCP). Closed loop data for Integrate SDOH screening tool in EPIC . patient connections with for ED patients. community resources.

Figure 13: SDOH Strategies from 2021 CHNA and ISP

Behavioral Health

Health Priority: Substance Use Disorder

Goal: Improve awareness of substance use disorder and treatment options.

Impact: (1) Number of patients referred to MAT at Squirrel Hill Health Center (SHHC); (2) number of patients referred to a PCP with a behavioral health center (BHC); and (3) number of patients referred to other behavioral health resources in the community.

Figure 14: Behavioral Health, Substance Use Disorder Strategies from 2021 CHNA and ISP

Strategies	Action Steps	2022	2023	2024	Metrics Per Year	Summary of Outcomes 2022 – June 30, 2024
Improve patient connections to behavioral health resources.	 Determine pathways for treatment for patients including referrals to the Center for Excellence. Continue MAT program at SHHC. Connect patients with primary care when possible. Identify patients with substance use disorder who come to the ED. Connect patients who have behavioral health concerns and Highmark insurance to primary care providers with a Behavioral Health Center (BHC). Identify other community resources such as Steel Smiling or Auberle Behavioral Health where patients can receive behavioral health services. 	Х	Х	Х	 Number of patients referred to Squirrel Hill Health Center for MAT. Number of patients referred to primary care practices with a BHC. Number of patients referred to other behavioral health resources in the community. 	 Identified 5 patients with SUD AHN Ctr for Inclusion Health Recovery Medicine in the ED to help patients with substance abuse issues. FDI receives referrals from CIHRM for additional social needs. Identified 5 MAT patients Referred 35 patients to Primary Care and BH services

Chronic Disease

Health Priority: Cancer

Goal (1 of 2): Reduce the number of cancer-related deaths.

Impact: (1) Increased number of education events at AHN hospitals; (2) increased number of hospital employees trained on tobacco cessation counseling; (3) increased number of trained community partners; (4) increased number of cancer screenings; and (5) increased number of early cancer diagnoses.

Figure 15: Chronic Disease, Cancer Strategies from 2021 CHNA and ISP

Strategies	Action Steps	2022	2023	2024	Metrics Per Year	Summary of Outcomes 2022 - June 30, 2024
Provide resources to help individuals stop the use of tobacco products.	 Collaborate with Adagio Health to provide pathways for patients to access tobacco cessation workshops. Train hospital employees on motivational interviewing for tobacco cessation. Offer workshops at Jefferson Hospital. 	х	х	Х	 Number of educational events. Number of participants in tobacco cessation programs. Number of participants in tobacco cessation programs with Adagio (inside and outside the hospital). 	 rolled 936 in Adagio Smoking Cessation Program Held 39 smoking cessation education events with 400+ attendees Made 213 referrals
Increase the number of adults who receive timely age- appropriate cancer screenings based on the most recent guidelines.	 Plan free cancer screenings for prostate, breast, skin, cervical, colon/rectal, and lung cancer. Distribute booklet on Age-Appropriate Cancer Screenings. 	х	Х	Х	 Number of screenings performed. Number of abnormal screenings identified and referred for additional testing. Number of individuals screened for at least one cancer. 	 Performed 5,927 screenings 1,319 abnormal screenings identified and referred for additional testing Screened 605 individuals for at least one cancer

Health Priority: Cancer

Goal (2 of 2): Improve the life of those diagnosed with cancer.

Impact: (1) Increased number of education events at AHN hospitals; (2) increased number of hospital employees trained on tobacco cessation counseling; (3) increased number of trained community partners; (4) increased number of cancer screenings; and (5) increased number of early cancer diagnoses.

Figure 16: Chronic Disease, Cancer Strategies from 2021 CHNA and ISP

Strategies	Action Steps	2022	2023	2024	Metrics Per Year	Summary of Outcomes 2022 – June 30, 2024
Increase the volume of patients participating in programs that help people dealing with a cancer diagnosis and the challenges related to treatment.	 Promote Cancer Bridges Cancer Support Group. Promote Cancer Bridges Living Life Post Cancer Treatment program. Promote The AHN Care and Cosmetics Program. Promote AHN Cancer Institute pre-chemo treatment visits for all patients undergoing chemotherapy at AHN Jefferson. Partner with EBeauty to provide a Free Wig Salon. Provide Satchels of Caring for cancer patients. Provide free nutrition consultation to oncology patients. Engage an oncology social worker to offer free assistance to oncology patients with their SDOH of need. Utilize a nurse navigator to provide coordination of their care as patients go through their cancer journey. 	Х	Х	X	 Number of programs. Number of participants. 	 Navigator: Served 90 new breast cancer patients. Cancer Center: Referred 25 patients: American Cancer Society, AHN Care & Cosmetics Programs, Lending Hearts, and Cancer Bridges we 6 attendees referred to Jefferson Support Group Conducted over 20 programs with 784 participants

Health Priority: Obesity

Goal: Reduce rate of obesity in the service area.

Impact: (1) Increased number of children educated on physical activity; (2) increased number of people enrolled in physical activity programs; (3) increased number of community events; and (4) increased opportunities for physical activity and nutrition.

Strategies	Action Steps	2022	2023	2024	Metrics Per Year	Summary of Outcomes 2022 – June 30, 2024
Offer nutrition education seminars to metabolic institute patients.	 Nutritionist will have a one-on-one session (in person, phone, or virtual) with each patient at first visit. 	x	х	x	 Number of medical weight loss patients educated. 	 4,115 medical weight loss patients 2,140 surgical weight loss patients
Offer support to individuals working on weight management.	 Offer a monthly support group for people to share personal experiences, feelings, and coping strategies on weight management. 	x	x	x	 Number of programs provided. Number of participants. 	 Held monthly support meetings with 20–30/meeting Approx. 240–360 attendees to monthly support group meeting

Figure 17: Chronic Disease, Obesity Strategies from 2021 CHNA and ISP

Health Priority: Diversity, Equity, and Inclusion

Goal: Increased cultural competency for a more equitable and inclusive workplace at JH.

Impact: (1) Patients will feel more relaxed, understood, and represented; (2) viable career pathways; and (3) higher employee retention rates.

Figure 18: Health Equity Strategies from 2021 CHNA and ISP

Strategies	Action Steps	2022	2023	2024	Metrics Per Year	Summary of Outcomes 2022 – June 30, 2024
Increase cultural competency training for ED staff.	 Require cultural competency myLearning module for all incoming ED staff. Include SDOH and cultural competency training segment in annual Training Days for ED staff. Provide guidance for appropriate greetings for different immigrant and refugee groups. 	х	Х	х	 Number of ED staff trained in cultural competency course on myLearning. Number of staff included in SDOH trainings during annual training days. Number of signs and informational flyers that are provided to staff for different greeting customs in the inpatient and ED settings. 	 Number of staff trained in Cultural Competency – 29 Number of staff included in SDoH trainings – 191 Educated 117 employees with compassion fatigue and cultural bias training Number of signs provided to staff for different greeting customs in the inpatient and ED settings – 9
Implement Talent Attraction Program at AHN Jefferson.	 Identify barriers in education and hiring practices. Collaborate with allied health training partners and community organizations to provide educational opportunities. Seek candidates for the program. Identify continued career advancement pathways for diverse students, and current employees of color. Implement regular diversity and inclusion trainings. 	Х	Х	Х	 Number of program participants. Amount of increase in minority workforce. Rate of increase in minority retention. 	 Implemented Talent Attraction Program (TAP) with 217 diverse students enrolled in 38 allied fields Amount of increase in minority workforce - +16 employees

Challenges Impacting CHNA Objectives, Path Forward Strategy

AHN Jefferson Hospital did not have data readily available for the cost of care health priority goal two to increase access to appropriate primary and specialist care for 2024. While the lack of immediate data presents a challenge, the objective itself remains vital to the well-being of the community. It is important to note that AHN Jefferson Hospital has addressed the objective in 2022 and 2023, where efforts were made to improve health care access and affordability. Looking forward, AHN Jefferson Hospital plans to continue leveraging its partnerships with other health care organizations to maintain progress toward its goal. This continued collaboration and partnership will be central to ensuring that community members have the access to care they need, despite the current absence of detailed cost data for the upcoming year.

Secondary Data Analysis

A robust secondary data compilation provided a comprehensive and objective foundation for understanding the community's health status. The data included credible information such as public health records, census data, and behavioral health information, which offer insights into trends such as chronic disease prevalence, mortality rates, and social determinants of health. Utilizing secondary data complements findings from the primary data (e.g., interviews and surveys), and allows for comparisons with regional, state, or national benchmarks.

Information was gathered to create a regional community health profile based on the location and service areas of AHN Jefferson Hospital. The main data source was Community Commons, a publicly available dashboard aggregating health indicators from national data sources. This enabled the analysis of historical trends and changes in demographics, health, social, and economic factors. Additional data sources included County Health Rankings and the U.S. Census Bureau. The data is also peer-reviewed and validated, ensuring high credibility. This data compilation identifies key health priorities, informs evidence-based decision-making, and ensures the CHNA reflects a broader, data-driven understanding of the community's needs.

The comprehensive community profile generated a deeper understanding of regional issues, particularly in identifying regional and local health and socioeconomic challenges. The secondary quantitative data collection process included the following:

- 1. America's Health Rankings
- 2. Centers for Disease Control and Prevention (CDC)
- 3. Centers for Medicare and Medicaid Services
- 4. Community Commons Data
- 5. County Health Rankings
- 6. Dartmouth College Institute for Health Policy & Clinical Practice
- 7. Federal Bureau of Investigation
- 8. Feeding America

- 9. Kids Count Data Center
- 10. National Center for Education Statistics
- 11. Pennsylvania Department of Health
- 12. U.S. Department of Agriculture
- 13. U.S. Census Bureau
- 14. U.S. Department of Health & Human Services
- 15. U.S. Department of Housing and Urban Development
- 16. U.S. Department of Labor

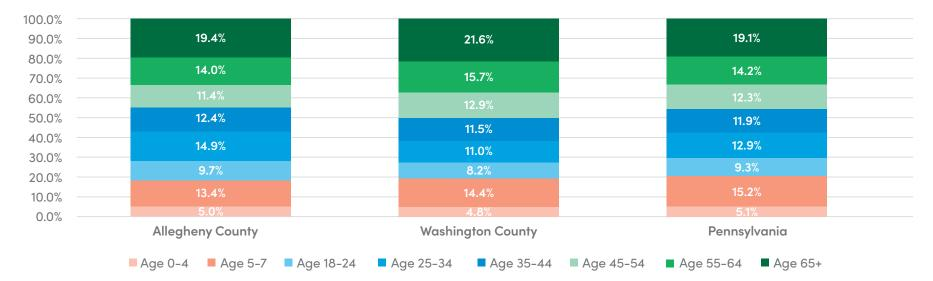
AHN Jefferson Community at a Glance

Figure 19: Population

	Total Population	Males	Females
Allegheny County	1,245,310	607,557	637,753
Washington County	209,631	103,708	105,923
Pennsylvania	12,989,208	6,410,766	6,578,442

Source: U.S. Census Bureau, American Community Survey 2018-2022

Figure 20: Age Distribution



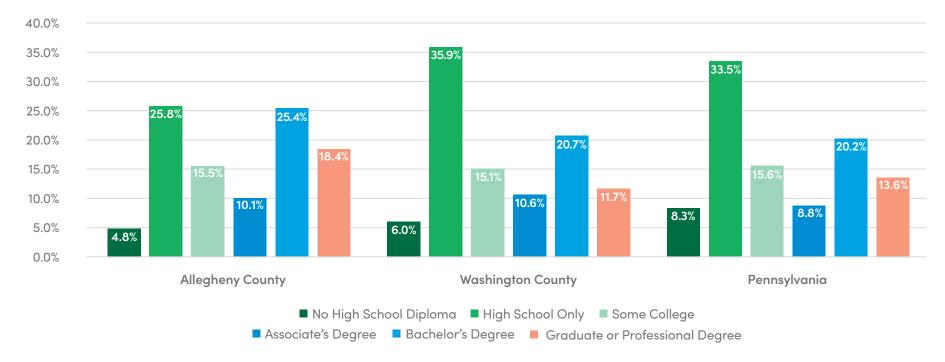
Source: Census Bureau, American Community Survey 2020



Figure 21: Median Household Income

Source: Census Bureau, American Community Survey 2020

Figure 22: Education



Source: Census Bureau, American Community Survey 2020

Figure 23: Violent Crime

(per 100,000 population)



Source: Census Bureau, American Community Survey 2020

Figure 24 below reports the number and percentage of owner- and renter-occupied housing units having at least one of the following conditions: 1) lacking complete plumbing facilities, 2) lacking complete kitchen facilities, 3) with 1 or more occupants per room, 4) selected monthly owner costs as a percentage of household income greater than 30%, and 5) gross rent as a percentage of household income greater than 30%.

Figure 24: Substandard Conditions

Report Area	No Conditions	One Condition	Two or Three Conditions	Four Conditions
Allegheny County	74.76%	24.40%	0.83%	0.01%
Washington County	79.20%	19.86%	0.94%	0.00%
Pennsylvania	72.77%	26.16%	1.07%	0.01%

Source: U.S. Census Bureau, American Community Survey 2018-2020

County Health Rankings

It is important to review rankings as they provide a clear and concise way to compare performances across different entities, helping identify areas of strength and weakness for targeted improvements. Pennsylvania's score of 1 in the Robert Wood Johnson Foundation's County Health Rankings & Roadmaps represents the "healthiest" county in a given measure. Figure 25 reveals that in 2023, Allegheny County's health outcomes score worsened, from 14 in 2020 to 27. Additionally, Allegheny County's morbidity score dramatically shifted from 2020 to 2023, going from 6 to a ranking of 20. Washington County's social and economic factor score was the only score that worsened from 2020 to 2023, going from 13 to a ranking of 20.

Examining social and economic factors is essential because they greatly impact health outcomes and disparities, shaping access to key resources such as education, employment, and health care.⁵ Understanding these factors allows for the identification of root causes and the development of targeted interventions to enhance community health. Social and economic conditions play a pivotal role in influencing our health and life expectancy. These determinants emphasize the deep connection between socioeconomic conditions and health, underscoring the need to address them to improve overall well-being and achieve better health outcomes across populations.⁶

	Year	Health Outcomes	Health Factors	Mortality	Morbidity	Health Behaviors	Clinical Care	Social & Economic Factor	Physical Environment
Allegheny	2023	27	13	37	20	9	12	17	67
County	2020	14	20	39	6	19	14	20	64
Washington	2023	30	15	50	12	14	23	20	13
County	2020	33	15	53	14	17	24	13	33

Figure 25: County Health Rankings: (67 Counties in PA) (1=Healthiest)

Note: Figures in bold and highlighted in yellow indicate a value worse in 2023 than in 2020.

⁵ Social and economic factors include income, education, employment, community safety, injury and death rates, social support, and the prevalence of children in poverty.

⁶ County Health Rankings & Roadmaps

County Health Rankings are critical in shaping public health strategies and improving community well-being. These rankings serve as a vital benchmark, allowing counties to measure their health outcomes and contributing factors against those of other regions. This comparative analysis provides valuable insights into a county's strengths and weaknesses, helping to highlight areas where public health initiatives are successful and where improvements are needed. By identifying gaps in care or specific health challenges, counties can implement more focused and effective interventions to improve overall health outcomes.

Moreover, rankings play a significant role in the distribution of resources. Counties with lower rankings often face greater health disparities and may qualify for additional state or federal funding. This targeted financial assistance can be instrumental in addressing critical issues such as access to health care, economic instability, or social determinants of health that disproportionately affect vulnerable populations. As a result, poorer-ranked counties can prioritize investments in areas like healthcare access, nutrition programs, or housing improvements, directly contributing to health equity and long-term community development.

Publicizing county health rankings guides funding and intervention efforts and increases community awareness of health issues. When residents and stakeholders are informed about their county's standing in relation to others, it sparks greater public engagement and mobilizes support for health improvement programs. Community members, leaders, and advocacy groups are more likely to collaborate when they see where their county excels or lags, driving collective action and accountability.

Health departments, hospitals, and organizations rely heavily on rankings to shape strategic health improvement plans. These plans often include setting measurable goals, identifying priority areas such as chronic disease prevention, maternal health, or mental health services, and tracking progress. Rankings offer a quantifiable means of assessing whether health outcomes are improving, stagnating, or declining, and they allow for the adjustment of strategies to meet the community's evolving needs better.

Furthermore, health rankings highlight disparities among counties, underscoring inequalities that must be addressed. For instance, counties with better access to health care, higher income levels, and robust public health infrastructure often outperform counties that lack these advantages. Highlighting these inequities encourages policy changes and concerted efforts to reduce gaps in health outcomes across regions, ensuring that all residents, regardless of where they live, have equal opportunities to achieve good health.

County Health Rankings are indispensable tools in public health. They enable effective monitoring of health outcomes, facilitate community engagement, and provide a foundation for evidence-based decision-making. By identifying areas for improvement, guiding resource allocation, and raising awareness of health issues, rankings are crucial in driving health equity, improving overall well-being, and ensuring that all communities can thrive.

Identifying and Prioritizing Significant Health Needs

Identification and Prioritization Planning Session

Tripp Umbach conducted an internal hospital identification and prioritization session with steering group members to present the community health need findings and to gather input on the community's overall needs and concerns. A 90-minute virtual meeting took place to rank, target, and align resources while focusing on achievable goals and strategies to address community needs. The community health needs were identified by examining data and overarching themes from the community input process and secondary data analyses.

Criteria for Identification and Prioritization

The following decision-making criteria were used to guide prioritization processes for the assessment cycle.

- Consider the CHNA needs from the previous assessment. Were those needs addressed? Or are they still being addressed?
- What were the top needs/issues from the community stakeholder's data?
- What were the top needs/issues from the community surveys?
- What were the top needs/issues from the secondary data?
- What is the magnitude/severity of the problem?
- What are the needs of vulnerable populations?
- What is the community's capacity and willingness to act on the issue?
- What is the hospital's ability to have a measurable impact on the issue?
- What hospital and community resources are available?

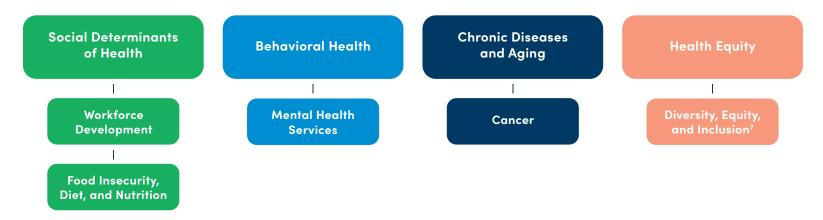
Identification and Prioritization Process

The identification and prioritization process was designed to endorse inclusivity, participation, and a data-driven approach. Participants were encouraged to review and discuss data, share narratives relevant to each community's needs, and offer their perspectives on the most pressing issues. Following an in-depth group analysis of the data, consensus was reached, and the group identified key health needs for the CHNA. This collaborative approach ensured that diverse viewpoints were considered, leading to a comprehensive understanding of the community's health priorities. The agreedupon needs reflect the shared commitment to addressing the most urgent health concerns within the Allegheny Health Network community.

2024 CHNA Final Identified and Prioritized Needs

AHN hospitals are dedicated to serving the residents of Pennsylvania and southwestern New York as a nonprofit, community-focused organization. As a comprehensive health care provider, the 14 hospitals in AHN serve a 14-county area and employ more than 22,000 people. The 2024 CHNA for AHN Jefferson Hospital highlighted the following community needs:

Figure 26: AHN Jefferson Hospital 2024 CHNA Needs



⁷ Diversity, Equity, & Inclusion includes LGBTQ+, cultural competency, and Culturally and Linguistically Appropriate Services (CLAS).

A.) Social Determinants of Health

Social determinants of health (SDOH) was identified as a community need in the stakeholder interviews, community survey, and provider survey. In addition to those three data points, SDOH was identified in the secondary data analysis. Social determinants of health (SDOH) are the conditions in which individuals are born, grow, live, work, and age, and they significantly influence a person's health and well-being. These determinants encompass a wide array of factors including socioeconomic status, education, employment, social support networks, and access to healthcare. These elements play a crucial role in shaping individual and community health outcomes. For example, a person's socioeconomic background can dictate their ability to afford essential resources such as nutritious food, safe housing, and quality health care services. Without these basic necessities, individuals are more susceptible to health issues, both physical and mental. Therefore, understanding and addressing SDOH is critical in promoting health equity and improving overall population health.

Economic stability is one of the most significant factors influencing health. Individuals with steady employment and higher income levels generally enjoy greater financial security, allowing them access to critical resources. These resources include the basics like food and shelter and the ability to afford health care services, including preventive care, which helps maintain long-term health. Financial stability also reduces stress levels, directly linked to better mental health. Those who experience financial hardship, on the other hand, are often at greater risk of developing chronic stress and mental health issues such as anxiety and depression. The stress of economic instability can exacerbate existing health problems and create barriers to seeking timely medical care, further contributing to poor health outcomes. Moreover, economic stability influences access to safe neighborhoods and clean environments, which are essential for preventing illnesses and promoting well-being.

Education is another fundamental determinant of health. It is pivotal in improving health outcomes by empowering individuals with the knowledge and skills necessary to make informed health decisions. Higher levels of education increase health literacy, enabling people to understand health care information, navigate the health care system more effectively, and adopt healthier behaviors. Education also opens doors to better job opportunities, improving economic stability and access to employer-sponsored health care benefits. Furthermore, educational institutions often serve as platforms for social interaction, developing community engagement and emotional support, and contributing to better mental health. In contrast, individuals with limited education may face challenges understanding health information or accessing job opportunities that offer sufficient income and health benefits. As a result, education influences individual health choices and impacts long-term health trajectories by shaping economic opportunities and social standing.

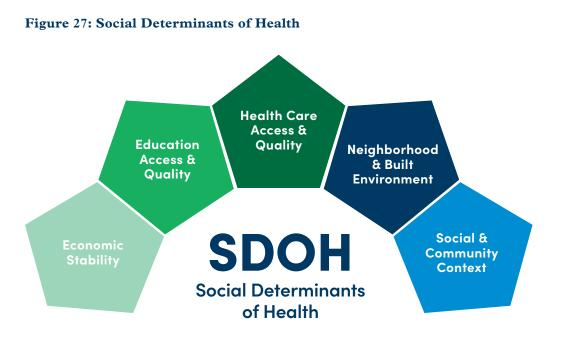
The physical environment in which individuals live is equally important. Safe housing, clean air, and access to recreational spaces influence physical health and quality of life. Living in a safe and clean environment can prevent respiratory diseases, accidents, and other health risks. For example,

exposure to pollution in urban areas or hazardous living conditions in poorly maintained housing can lead to chronic respiratory problems, allergies, or other serious health issues. Additionally, access to parks, walking paths, and recreational facilities promotes physical activity, essential for preventing chronic conditions such as obesity, diabetes, and heart disease. Conversely, individuals living in environments that lack these resources are more likely to lead sedentary lifestyles, increasing their risk of developing these conditions. Improving the physical environment by ensuring access to clean air, safe housing, and recreational facilities can greatly enhance the overall health of communities, especially in underserved or marginalized areas. Access to health care, including preventive services and timely medical interventions, ensures that health issues are addressed before they escalate, promoting better long-term health outcomes.

Equally important is the social and community context in which individuals find themselves. Strong social connections and support networks are crucial for maintaining mental and physical health. A sense of belonging within a community and access to emotional support during times of stress or hardship can significantly mitigate the impact of life's challenges. Social support has been shown to reduce the risks of mental health issues such as depression and anxiety, as well as to encourage healthy behaviors, such as regular physical activity and adherence to medical advice. On the other hand, experiences of social exclusion, discrimination, or isolation can have devastating effects on health. Discrimination and exclusion, whether based on race, gender, socioeconomic status, or other factors, can lead to chronic stress, which has been linked to a range of negative health outcomes, including cardiovascular disease, mental health disorders, and weakened immune function. Thus, creating inclusive communities and addressing social inequities is critical to reducing health disparities and ensuring all individuals have the support they need to thrive.

Access to health care is perhaps the most direct determinant of health. Obtaining timely and appropriate medical care, including preventive services such as vaccinations and screenings, is critical to maintaining good health and preventing the escalation of health problems. Individuals with regular access to health care providers are more likely to receive early diagnoses and interventions, reducing the need for costly emergency care or hospitalizations. However, many people, especially those in low-income or rural areas, face significant barriers to accessing health care, whether because of financial constraints, lack of insurance, or geographic isolation. Addressing these barriers is essential for improving health outcomes and reducing disparities. Expanding health care access through policy changes, community health initiatives, and telemedicine can help ensure that everyone, regardless of their background, has the opportunity to receive the care they need.

Ultimately, the complex interplay of these social determinants — economic stability, education, social support, the physical environment, and health care access — shapes our health and well-being. Addressing these factors is critical to promoting health equity, improving population health, and reducing community disparities. By recognizing and addressing these underlying social drivers, we can create a more equitable health care system that ensures everyone has the opportunity to achieve optimal health. Collaborative efforts among health care providers, policymakers, and community organizations are essential to tackle these determinants effectively. By recognizing and addressing the broader social factors that influence health, we can create healthier, more resilient communities and work toward reducing health disparities for future generations.

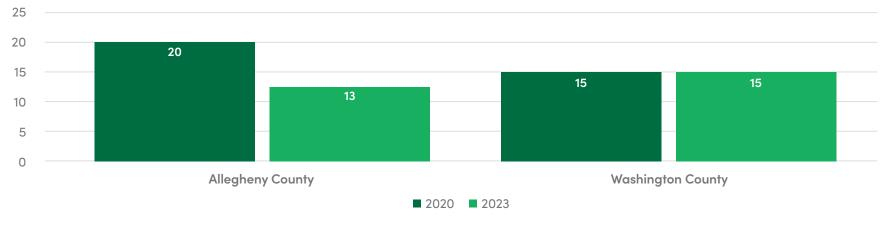


The key themes identified across stakeholder groups — through stakeholder interviews, Patient and Family Advisory Council (PFAC) group interviews, community surveys, and provider surveys — reveal several significant barriers to accessing health care. These barriers include affordability challenges, such as high out-of-pocket costs and deductibles, lack of insurance coverage, and the cost of services. Other common issues include transportation difficulties, food and housing insecurity, and a shortage of healthcare providers and specialists.

Additionally, gaps in health care coordination services and health literacy were highlighted, as many individuals struggle to navigate the health care system or comprehend the information provided. Access to mental health and substance use resources, affordable medications, and preventive screenings are also prominent concerns. Long waiting times, inconvenient appointment schedules, and a lack of culturally appropriate care were issues noted in the community surveys. These findings point to significant socioeconomic and systemic barriers affecting access to quality health care services.

Health factors are based on weighted scores of health behaviors, clinical care, social and economic factors, and physical environment. Those having high ranks, e.g., 1 or 2, are considered the "healthiest." Figure 28 below shows that Allegheny County improved their health factor rankings from 20 in 2020 to 13 in 2023. Washington County stayed the same.

Figure 28: : Health Factors Rankings



Source: County Health Rankings

Figure 29 delineates the responses from the community leader stakeholder interviews, PFAC group Interviews, community surveys, and providers regarding the community's needs and healthcare barriers.

Stakeholder Interview	PFAC Group Interviews	Community Surveys	Provider Survey
 Affordability (i.e., out-of-pocket costs/high deductibles/co-pays) Lack of transportation Health literacy (i.e., inability to comprehend the information provided) No insurance coverage (uninsured/underinsured) Lack of health care coordination services (i.e., not being able to navigate the health care system) Access to substance use/drug/alcohol resources Access to behavioral health resources Access to affordable prescription and over-the-counter medication Affordable, quality childcare 	 Health care navigation and health care coordination Lack of providers Food insecurity Transportation Housing insecurity Not enough specialists Cost of services 	 Access to preventive screenings and vaccinations Access to affordable prescription and over-the-counter medication Access to affordable healthy food options Access to culturally appropriate primary care services Access to mental health resources Long time to secure an appointment Too much time in waiting room Inconvenient/childcare conflict Cost/no health insurance 	 Affordability Availability of services No insurance coverage Lack of transportation Lack of health care coordination services

Workforce Development

Workforce Development was identified as a prioritized health need for AHN Jefferson Hospital based on the provider survey and AHN Jefferson Hospital's capacity to implement a workforce development program. Workforce development is vital in shaping SDOH by improving access to economic opportunities, enhancing job skills, and promoting overall economic stability. By providing individuals with the education, training, and support necessary to obtain quality jobs, workforce development helps secure stable employment closely tied to better health outcomes. Employment offers financial resources and access to employer-sponsored health benefits, which can significantly reduce barriers to health care. Research shows that individuals with steady, well-paying jobs are more likely to access preventive care and engage in healthy behaviors, reducing the risk of chronic illnesses.

Additionally, workforce development initiatives contribute to SDOH by promoting a skilled labor force, which ensures that health care systems and other industries have the workforce necessary to provide quality services. For example, efforts to train health care workers, especially in underserved areas, can help alleviate provider shortages and improve access to medical care. In rural communities or economically disadvantaged urban areas, workforce training programs focusing on building local health care capacity can lead to more health care professionals working in these regions, helping close the health care access gap and outcomes.

Moreover, workforce development has a broader societal impact by addressing systemic inequities. Vulnerable populations often face barriers to obtaining high-quality education and job opportunities. Workforce development programs that focus on equity, such as those providing vocational training, mentorship, or job placement services, can help break the cycle of poverty and reduce health disparities. When more individuals from these communities have access to stable employment and financial security, they are better positioned to afford housing, transportation, and other key health determinants.

In the long term, investing in workforce development strengthens the economy and reduces societal costs associated with poor health outcomes. When individuals have access to jobs that pay a living wage and offer health benefits, they are less reliant on public assistance programs and emergency healthcare services, which reduces the strain on public resources. Additionally, by building a workforce that can adapt to changing economic demands, communities become more resilient, and individuals are better prepared to weather economic downturns, further supporting long-term health and well-being.

	Year	Unemployment
Allegheny County	2022	4.2%
Allegheny County	2021	6.1%
Washington County	2022	4.6%
Washington County	2021	6.6%
Denneulumin	2022	4.4%
Pennsylvania	2021	6.3%

Figure 30: Percentage of Unemployed Population >16 but Seeking Work

Figure 31 below shows the household income ratio at the 80th percentile to income at the 20th percentile. This means when the incomes of all households in a county are listed from highest to lowest, the 80th percentile is the level of income at which only 20% of households have higher incomes, and the 20th percentile is the level of income at which only 20% of households have lower incomes. A higher inequality ratio indicates a greater division between the top and bottom ends of the income spectrum.

Figure 31: Income Inequality

	Unemployment
Allegheny County	5.1
Washington County	4.6
Pennsylvania	4.8

Food Insecurity, Diet, and Nutrition

Food Insecurity, Diet, and Nutrition was identified as a prioritized health need for AHN Jefferson Hospital based on the community survey and provider survey results as well as the secondary data analysis. In addition to those data points, AHN Jefferson Hospital considered their capacity to implement food insecurity, diet, and nutrition programming. Food insecurity, poor diet, and inadequate nutrition are critical social determinants of health that profoundly impact individual and population health outcomes. Food insecurity refers to the lack of reliable access to sufficient, safe, and nutritious food necessary for an active and healthy life. The United States Department of Agriculture (USDA) reported that 33.2% of low-income individuals in the U.S. lived in food deserts, and 10.2% of households were food insecure for at least a portion of time during 2021.⁸ When individuals or families face food insecurity, they are often forced to trade between purchasing food and meeting other basic needs, such as health care or housing, which directly impacts their health. According to the United States Department of Agriculture (USDA), more than 47 million people in the United States, including one in five children, are food insecure.⁹ People who are food insecure often turn to cheaper, calorie-dense, but nutritionally poor food options, leading to increased risks of chronic diseases such as obesity, diabetes, and heart disease.

Diet and nutrition are key health factors, influencing everything from physical health to cognitive development. A diet lacking in essential nutrients can impair immune function, reduce energy levels, and increase susceptibility to illness. Furthermore, poor nutrition in early childhood has long-term consequences, including developmental delays, learning difficulties, and higher risks of chronic diseases later in life. Chronic conditions are disproportionately prevalent in low-income communities where access to healthy foods is limited because of food deserts, a term used to describe areas where residents have little access to affordable, nutritious food.

⁸ The National Library of Medicine

⁹ U.S. Department of Agriculture

Socioeconomic disparities deepen the issue of food insecurity and poor nutrition. Low-income families are more likely to live in neighborhoods without grocery stores that offer fresh produce, relying instead on convenience stores or fast-food outlets where unhealthy, processed foods are more accessible. This imbalance perpetuates health disparities, as individuals in these communities are at greater risk for poor diet-related health outcomes. Addressing food insecurity and improving access to nutritious foods are essential to promoting health equity. By improving diet and nutrition, society can work toward reducing chronic disease rates and cultivating healthier communities, narrowing health disparities linked to food insecurity.

The Supplemental Nutrition Assistance Program (SNAP) benefits are crucial because they enhance food security for low-income individuals and families, ensuring access to nutritious food and reducing hunger. On average, 41.2 million people in 21.6 million households received monthly SNAP benefits in the 2022 fiscal year, which ran from October 2021 through September 2022.¹⁰ By improving dietary quality, SNAP contributes to better health outcomes, lowering the incidence of chronic diseases. The program also supports economic stability by freeing up household resources for other essential needs and stimulates local economies through food purchases. SNAP is vital for children's proper growth and cognitive development, contributing to better academic performance and overall well-being. Ultimately, SNAP plays a key role in alleviating poverty and promoting a healthier, more stable society.

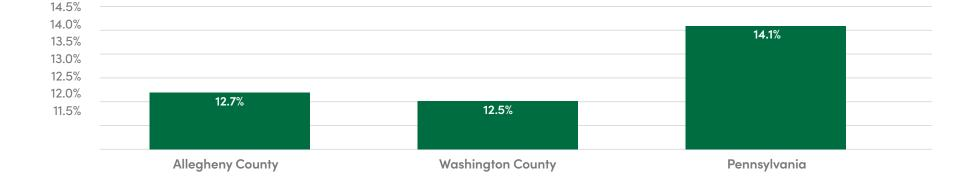
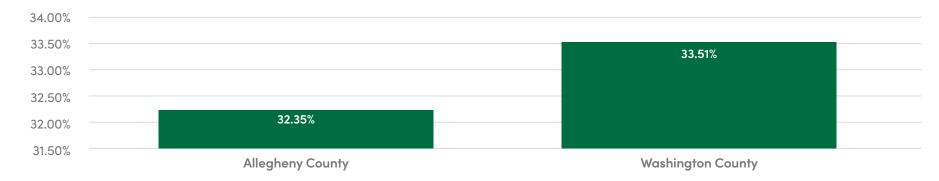


Figure 32: Population Receiving Supplemental Nutrition Assistance Program (SNAP)

Source: U.S. Census Bureau, 2021

¹⁰ Pew Research Center

Figure 33: Unmarried Partner Households Receiving SNAP Benefits



Source: The Agency for Healthcare Research and Quality, 2020

Access to healthy foods supports healthy dietary behaviors, and grocery stores are a major provider of these foods. Grocery stores are defined as supermarkets and smaller grocery stores primarily retailing a general line of food, such as canned/frozen foods, fresh fruits/vegetables, and fresh/ prepared meats, fish, and poultry. Delicatessen-type establishments are also included. Convenience stores and large general merchandise stores that also retail food, such as supercenters and warehouse club stores, are excluded.

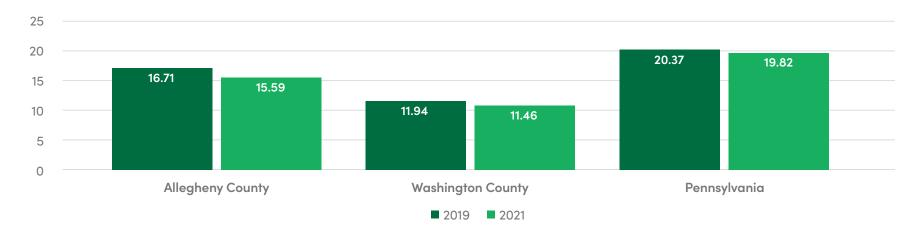


Figure 34: Food Environment – Grocery Stores (per 10,000 population)

Source: U.S. Census Bureau

The USDA Food Access Research Atlas defines a food desert as any neighborhood that lacks healthy food sources because of income level, distance to supermarkets, or vehicle access.

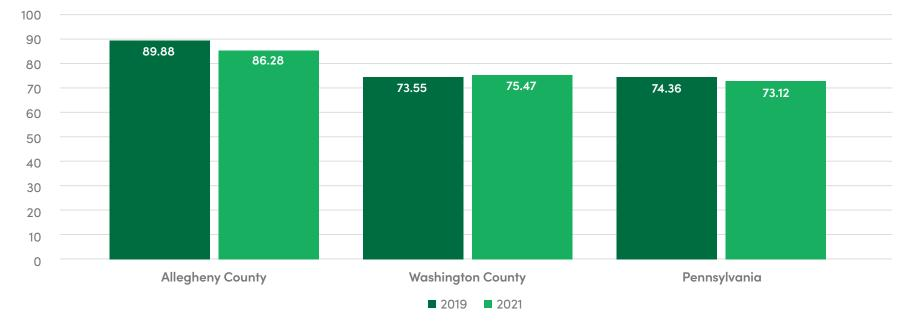


Figure 35: Food Environment - Food Desert Census Tracts

Source: U.S. Census Bureau, 2019

The prevalence of fast-food restaurants provides a measure of access to healthy food and environmental influences on dietary behaviors. Fast-food restaurants are limited-service establishments primarily providing food services (except snack and non-alcoholic beverage bars) where patrons generally order or select items and pay before eating.

Figure 36: Food Environment - Fast-Food Restaurants (per 10,000 population)



Source: U.S. Census Bureau

B.) Behavioral Health

Behavioral Health was identified as a prioritized health need for AHN Jefferson Hospital based on the stakeholder interviews, community survey, and provider survey results as well as the secondary data analysis. In addition to those data points, AHN Jefferson Hospital considered their capacity to implement behavioral health programming. Behavioral health is a critical issue in Pennsylvania, as the state faces rising challenges related to mental health and substance use disorders. Behavioral health encompasses mental health and substance use conditions, and Pennsylvania has taken significant steps to address the growing demand for services in these areas. According to the Pennsylvania Department of Health, nearly 20% of adults in Pennsylvania reported experiencing a mental illness in the past year; while, in 2021, there were 4,081 opioid overdose deaths in Pennsylvania, which accounted for 75% of all drug overdose deaths in the state.¹¹ Mental health is an important part of Pennsylvanians' overall health and well-being, and the prevalence of mental health-related issues is increasing. Access to adequate behavioral health care remains a significant concern, especially in rural areas of the state, where provider shortages and transportation barriers further limit care options.

Including behavioral health in the CHNA allows communities to gain deeper insights into the prevalence and impact of mental health and substance use issues. This data-driven approach enables targeted interventions and the strategic allocation of resources to address these challenges effectively. By incorporating behavioral health, communities can identify obstacles to accessing care, such as stigma, lack of insurance coverage, and limited provider availability, often preventing individuals from seeking the help they need.

In Pennsylvania, the shortage of mental health professionals, particularly in rural areas, amplifies access challenges. The CHNA process highlights these disparities, allowing communities to advocate for increased funding, policy reforms, and implementing programs that expand access to behavioral health services. These actions improve individual health outcomes and strengthen the community's overall resilience and well-being. Addressing behavioral health concerns requires a collaborative approach, engaging health care providers, policymakers, community organizations, and residents to develop effective solutions that enhance mental health care across the region.

¹¹ Kaiser Family Foundation

Figure 37: Behavioral Health Measures, Pennsylvania State Rankings

Measure	2020	2023
Depression	24	25
Excessive Drinking	19	25
Frequent Mental Distress	24	16
Smoking	32	31
Suicide	19	13

Source: America's Health Rankings

Mental Health Services

Mental Health Services was identified as a prioritized health need for AHN Jefferson Hospital based on the stakeholder interviews, community survey, and provider survey results as well as the secondary data analysis. In addition to those data points, AHN Jefferson Hospital considered their capacity to implement mental health programming. The mental health care landscape in Pennsylvania is similarly complex. The demand for mental health services has surged in recent years, worsened by the COVID-19 pandemic, which led to increases in anxiety, depression, and stress-related conditions among the population. Around 19.7% of adults, nearly 2 million people, experience some form of mental illness, placing Pennsylvania 17th in the nation for mental illness prevalence. In Pennsylvania, 51.9% of adults with mental illness do not receive the treatment they need, impacting more than 1 million Pennsylvanians. This issue is even more critical considering the state's suicide rate, which includes 482,000 adults suffering from suicidal thoughts.¹²

On September 2023, the Pennsylvania Department of Human Services (DHS) announced its intent to increase rates paid in its Behavioral HealthChoices program, which provides access to mental health, substance use disorder, and other behavioral health services for Medicaid recipients. "Access to mental and behavioral health care is essential to our overall health and well-being. If we cannot get the care we need, our ability to participate in and engage fully in our responsibilities like work, school, and family will not be possible," said DHS Secretary Val Arkoosh.¹³

Expanding access to mental health services, ensuring adequate insurance coverage, and addressing barriers such as provider shortages are essential to tackling these challenges. Additionally, targeted interventions are required for underserved populations, including those facing socioeconomic hardships and specific demographic groups disproportionately affected by mental health issues, such as minorities and the LGBTQ+ community.

¹² Commonwealth of Pennsylvania

¹³ Commonwealth of Pennsylvania

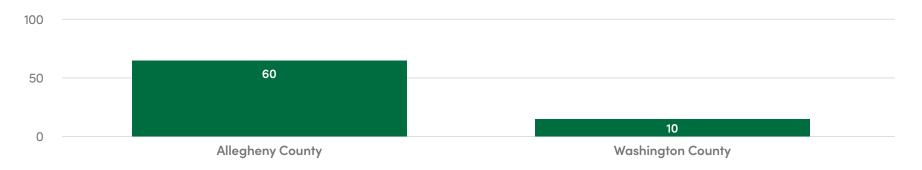
Figure 38 below shows the average number of mentally unhealthy days reported in the past 30 days (age-adjusted).

Figure 38: Poor Mental Health Days

	Average Number of Mentally Unhealthy Days		
Allegheny County	5.1		
Washington County	4.7		
Pennsylvania	4.7		

Source: County Health Rankings, 2021

Figure 39: Facilities That Provide Mental Health Services



Source: The Agency for Healthcare Research and Quality (AHRQ), 2020

Mental Health Providers is the ratio of the population to mental health providers. The ratio represents the number of individuals served by one mental health provider in a county if providers were equally distributed across the population.

Figure 40: Ratio of Population to Mental Health Providers

	Mental Health Providers Rate (per 100,000 population)
Allegheny County	220:1
Washington County	660:1
Pennsylvania	370:1

Source: County Health Rankings, 2023

C.) Chronic Diseases and Aging

Chronic diseases and aging was identified as a prioritized health need for AHN Jefferson Hospital based on the stakeholder interviews, community survey, and provider survey results as well as the secondary data analysis. In addition to those data points, AHN Jefferson Hospital considered their capacity to implement chronic disease and aging programming. Chronic diseases and the effects of aging pose significant health challenges and have far-reaching impacts on individuals and society. Defined as long-lasting conditions that often require ongoing medical attention, chronic diseases include conditions such as diabetes, heart disease, and cancer (plus aging). These diseases can lead to severe health complications, reduced quality of life, and increased health care costs. An estimated 129 million people in the United States have at least one major chronic disease, according to the U.S. Department of Health and Human Services.¹⁴ Addressing these risk factors is crucial for prevention and management strategies.

According to the Centers for Disease Control and Prevention (CDC), 90% of the nation's \$4.5 trillion in annual health care expenditures are for people with chronic and mental health conditions.¹⁵ Chronic care costs are often higher because of the increased risk of patients ending up in an emergency room or hospital. Patients with chronic conditions and "highly fragmented care" were 13% to 14% more likely to visit the ER.¹⁶ Additionally, chronic diseases contributed to 60% of all ER visits, and 4.3 million visits were likely preventable. Avoiding these preventable visits would save \$8.3 billion yearly in health care costs.¹⁷ This financial strain affects health care systems, businesses, and communities through increased insurance premiums, lost productivity, and disability costs. Moreover, individuals suffering from chronic diseases often face limitations in daily activities, leading to diminished work capacity and economic stability.

 ¹⁴ Centers for Disease Control and Prevention
 ¹⁵ Centers for Disease Control and Prevention

¹⁶ Fragmented care often means lack of continuity in care and treatment plans. These people

may not have a primary care provider to coordinate care and monitor their health over time.

¹⁷ Highmark Blue Cross Blue Shield

The impacts of chronic diseases extend beyond physical health; they also significantly affect mental and emotional well-being. People living with chronic illnesses frequently experience anxiety, depression, and social isolation. This interplay between physical and mental health can complicate treatment and management strategies, necessitating an integrated approach that addresses both aspects.

Adopting healthy behaviors and positive habits, including regular exercise, sufficient sleep, a nutritious diet, and avoiding tobacco and excessive alcohol can greatly lower the risk of disease and enhance overall quality of life. Maintaining a healthy lifestyle is crucial for managing specific health issues, ensuring general well-being, and decreasing the chances of being diagnosed with chronic illnesses.

Chronic diseases, though prevalent, are among the most preventable health problems. Proper management of chronic diseases involves a combination of regular screenings, routine checkups, and vigilant monitoring of treatment plans. These proactive measures help in early detection and effective management of conditions, thereby improving patient outcomes. Patient education is also crucial, as it empowers individuals to manage their conditions better, adhere to prescribed treatments, and make lifestyle changes that promote overall well-being. Multiple chronic conditions may involve or cause a person's immune system to not function properly.

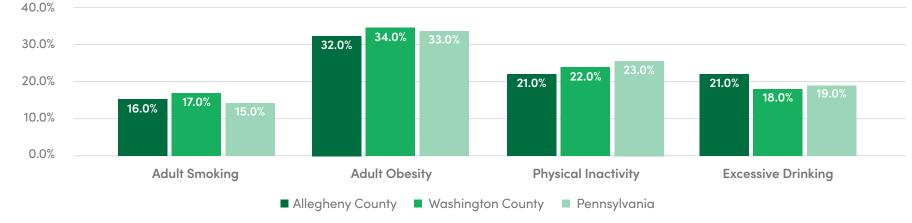
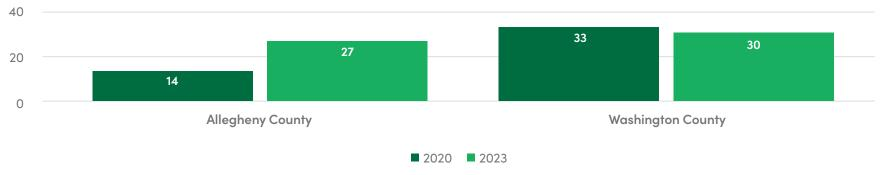


Figure 41: Behaviors Leading to Chronic Conditions

Source: County Health Rankings, 2021

Rankings for health outcomes are based on equal weighting of one length of life (mortality) measure, and four quality of life (morbidity) measures. Those having high ranks, e.g., 1 or 2, are considered the "healthiest." A ranking of Figure 42 below shows that Allegheny County's health outcomes rankings got worse from 14 in 2020 to 27 in 2023, while Washington County's health outcomes rankings improved from 33 in 2020 to 30 in 2023.

Figure 42: Health Factors Rankings



Source: County Health Rankings

The data collected from stakeholder interviews, PFAC group interviews, community surveys, and provider surveys highlight several major health concerns within the community. Behavioral health issues, such as anxiety, depression, post-traumatic stress disorder, and suicide, are consistently emphasized across all sources. Other prevalent concerns include chronic conditions such as heart disease, stroke, diabetes, and cancer and issues related to substance use disorders, including opioid abuse and alcohol addiction.

Being overweight and obese, often tied to poor eating habits, lack of physical activity, and unmanaged stress, are recurring themes. Aging-related problems such as memory loss, vision or hearing loss, and mobility challenges are also significant. Additionally, some groups highlighted the dangers of unsafe driving practices (e.g., DUI, speeding) as a public health concern. Overall, the findings reflect a broad spectrum of health issues, from mental and behavioral health to chronic disease management and lifestyle-related challenges.

Figure 43 delineates the responses from the community leader stakeholder interviews, PFAC group interviews, community surveys, and provider surveys regarding the top health problems the community is facing.

E! 40 E ! .1	0 1/ 11 1	
Figure 43: Engaging th	e Community I hrough	Primary Data Collection

Stakeholder Interview	PFAC Group Interviews	Community Survey	Provider Survey
 Behavioral health (anxiety, depression, post-traumatic stress disorder, suicide, etc.) Heart disease and stroke Being overweight/obesity (lack of exercise/physical inactivity) Diabetes Substance use disorder/addiction (including alcohol abuse) Aging problems (i.e., hearing or vision loss, memory loss, etc.) Cancer Poor eating habits 	 Opioid abuse Chronic illnesses (diabetes, cancer, heart disease) Behavioral health 	 Overweight/obesity/diabetes Heart disease, stroke, high blood pressure Behavioral health (anxiety, depression, post-traumatic stress disorder, suicide, etc.) Substance use disorder/addiction Aging problems (hearing or vision loss, memory loss, etc.) Lack of physical activity Poor eating habits Unmanaged stress or anxiety Unsafe driving (DUI, speeding, road rage) 	 Behavioral health Overweight/obesity/diabetes Substance use disorder/ addiction Heart disease/stroke/high blood pressure Cancer

Cancer

Cancer was identified as a prioritized health need for AHN Jefferson Hospital based on the community survey results as well as the secondary data analysis. In addition to those data points, AHN Jefferson Hospital considered their capacity to implement cancer-related programming. Cancer is a significant chronic disease in Pennsylvania, affecting thousands of residents each year. Specifically in Allegheny County, cancer is the second-leading cause of death, accounting for 18% of all deaths in 2020.¹⁸ In a study by the American Cancer Society, the number of cancer diagnoses and deaths is expected to climb in 2024.¹⁹ The study says about 89,410 people in Pennsylvania are projected to be diagnosed with cancer for 2024, and 27,570 people are expected to die. That is slightly up from the organization's 2023 projection of 88,450 diagnoses and 27,460 deaths.

Types of Cancer	2024 Diagnosis Estimate	2024 Death Estimate
Female Breast	13,370	1,820
Colon and Rectum	6,550	2,230
Leukemia	2,710	1,070
Lung and Bronchus	11,200	5,570
Melanoma of the Skin	3,870	N/A
Non-Hodgkin Lymphoma	3,610	930
Prostate	13,010	1,500
Urinary Bladder	4,290	N/A
Uterine Corpus	3,460	N/A

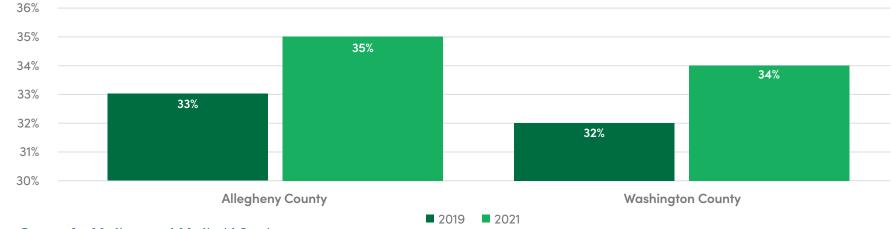
Source: American Cancer Society

¹⁸ Allegheny County Health Department

¹⁹ American Cancer Society

Figure 45 below reports the percentage of female Medicare beneficiaries aged 35 and older who had a mammogram in most recent reporting year. The American Cancer Society recommends that women aged 45 to 54 should get a mammogram every year, and women aged 55 and older should get a mammogram every other year.

Figure 45: Mammogram Screenings



Source: Centers for Medicare and Medicaid Services

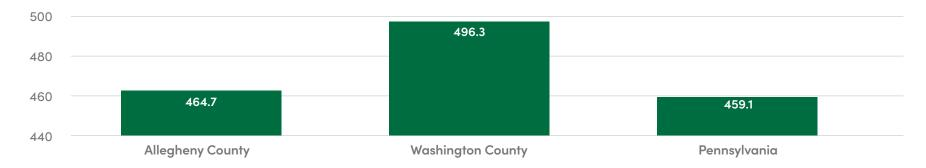
Figure 46: Age-Adjusted Rates of Selected Causes of Death

	Allegheny County	Washington County	Pennsylvania
All Causes of Death	824.40	888.4	821.9
Cancer	154.7	166.8	152.9

Source: Pennsylvania Department of Health, 2018-2022

Several factors contribute to the prevalence of cancer in Pennsylvania, including lifestyle choices, environmental exposures, and genetic predispositions. Risk factors such as tobacco use, poor diet, physical inactivity, and obesity have been linked to an increased risk of developing cancers. Additionally, environmental factors, including exposure to carcinogens in air and water, can heighten cancer risk. Understanding these risk factors is crucial for implementing effective public health initiatives for cancer prevention and education.





Source: Centers for Disease Control and Prevention, CDC, 2017-2021

Figure 48: Incidence Rates by Type of Cancers

	Allegheny County	Washington County	Pennsylvania
All Cancers - Male	471.0	499.0	468.0
All Cancers - Female	443.2	468.3	424.1
Breast – Female	140.9	131.8	129.1
Colon and Rectum – Male	42.4	45.0	41.5
Colon and Rectum – Female	31.4	37.8	32.7
Lung and Bronchus - Male	65.3	73.4	63.1
Lung and Bronchus - Female	57.4	62.0	51.9
Melanoma of the Skin – Male	22.3	18.6	24.0
Melanoma of the Skin – Female	17.4	16.8	16.3
Non-Hodgkin Lymphoma - Male	23.6	24.7	22.4
Non-Hodgkin Lymphoma - Female	15.9	16.4	15.8
Prostate – Male	100.5	95.8	104.6
Urinary Bladder – Male	35.1	42.0	36.5
Urinary Bladder – Female	9.9	11.9	9.4

Source: Pennsylvania Department of Health

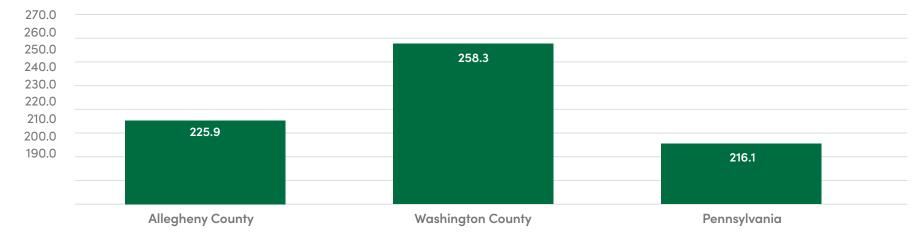


Figure 49: Cancer Mortality Rate (Per 100,000 Population)



D.) Health Equity

Health Equity was identified as a prioritized health need for AHN Jefferson Hospital based upon it being an enterprise-wide priority. In addition, AHN Jefferson Hospital considered their capacity to implement health equity programming. Health equity is a crucial aspect of public health that aims to ensure that all individuals, regardless of socioeconomic status, race, ethnicity, or geographic location, have equal access to health care resources and opportunities for optimal health. The importance of health equity lies in its potential to reduce health disparities, improve health outcomes, and enhance overall community well-being.

Disparities in health outcomes are often linked to social determinants of health, including income, education, and environmental factors, which disproportionately affect marginalized populations. We can work toward a more just health care system that benefits everyone by addressing these inequities. When health disparities are reduced, it leads to healthier populations, which can result in decreased health care costs and increased productivity.

The World Health Organization (WHO) emphasizes that reducing inequities in health can lead to improved social and economic outcomes, as healthier individuals are more capable of contributing to their communities. Health equity is achieved when everyone can attain their full potential for health and

well-being. Moreover, equitable access to health care develops a sense of trust and engagement among community members, encouraging them to seek necessary care and adhere to preventive measures.

Health equity is essential for creating a fair and effective health care system that serves all individuals. Addressing the root causes of health disparities and promoting equitable access to care can improve health outcomes and advance a healthier, more resilient society.

The key themes identified from stakeholder interviews, PFAC group interviews, community surveys, and provider surveys reveal a strong emphasis on improving access to preventative health care services and education about navigating the health care system. Preventive services such as health screenings, mental health and substance abuse services, and behavioral health support are consistently highlighted as critical needs.

There is also a focus on improving community engagement through health promotion and education, community-based health programs, and services that address the social determinants of health (SDOH), such as transportation assistance, access to affordable healthy food, and safe spaces for recreation. Additionally, respondents stressed the importance of having affordable, quality care for children and seniors, as well as access to affordable housing and utilities.

Many stakeholders also called for increased access to mental health resources and education on how to utilize available health care services effectively. Health literacy classes, health coordinators, and community outreach services are seen as key components in addressing these gaps, ultimately aiming to improve overall health outcomes within the community. Figure 50 delineates the responses from the community leader stakeholder interviews, community surveys, and provider surveys regarding equitable care and maintaining optimal health.

Figure 50: Engaging the Community Through Primary Data Colle	tion
--	------

Stakeholder Interviews	PFAC Group Interviews	Community Survey	Provider Survey
 Preventive health care services (health screenings) Health promotion and education Behavioral health/stress management Community engagement and support Access to healthy foods Mental health and substance abuse services Transportation assistance Community-based health programs Address SDOH 	 Education on how to navigate the health care system Health coordinators Behavioral health services – education on resources Health literacy classes Preventive services 	 Safe places to walk/play and accessible, affordable community activities (parks, trails, community centers) Access to affordable prescription and over-the-counter medication Access to affordable health food options Affordable, quality child and/or senior care options Access to mental health resources 	 Affordable, safe, quality housing and utilities Affordable, quality child and/or senior care options Community outreach services Access to affordable healthy food options

Diversity, Equity, and Inclusion

Diversity, equity, and inclusion was identified as a prioritized health need for AHN Jefferson Hospital based upon it being an enterprise-wide priority. In addition, AHN Jefferson Hospital considered their capacity to implement diversity, equity, and inclusion programming. Diversity, equity, and inclusion (DEI) in health care are essential for creating a system that addresses the needs of all patients and communities effectively. A diverse health care workforce brings perspectives, experiences, and cultural understandings that can enhance patient care and improve health outcomes. Research has shown that when health care providers reflect the diversity of their communities, patients are more likely to feel understood and receive culturally competent care.²⁰ This representation can lead to better communication, increased trust, and better adherence to medical recommendations. Diversity in health care also benefits financial performance and employee retention, as it emphasizes the importance of addressing bias for better patient care and employee relations. Addressing health disparities, particularly those affecting people of color and LGBTQ+ communities, can significantly reduce excess medical costs, as much as \$93 billion annually.²¹

Equity in health care involves ensuring that all individuals have access to the resources they need to achieve optimal health. This includes addressing systemic barriers that disproportionately affect marginalized groups, such as racial and ethnic minorities, the LGBTQ+ community, and individuals with disabilities. By promoting equity, health care organizations can work to eliminate disparities in health outcomes and ensure that every patient receives the quality care they deserve, regardless of their background. Implementing DEI initiatives can significantly reduce disparities in treatment, diagnosis, and overall health outcomes.

Inclusion in health care focuses on representation and creating an environment where everyone feels valued and respected. Inclusive practices encourage patients to share their concerns and experiences, leading to more personalized and effective care. Health care organizations prioritizing inclusion will likely improve employee satisfaction and retention, as staff members feel empowered to contribute their unique perspectives.

Moreover, stimulating an inclusive environment helps create a culture of safety where patients can communicate openly about their health needs without fear of discrimination or bias.

Diversity, equity, and inclusion are vital to a successful health care system. By prioritizing DEI, health care organizations can enhance patient care, reduce health disparities, and create a more supportive and effective environment for patients and healthcare providers.

²⁰ National Library of Medicine

Figure 51 below reports the percentage of the population that is foreign-born. The foreign-born population includes anyone who was not a U.S. citizen or a U.S. national.

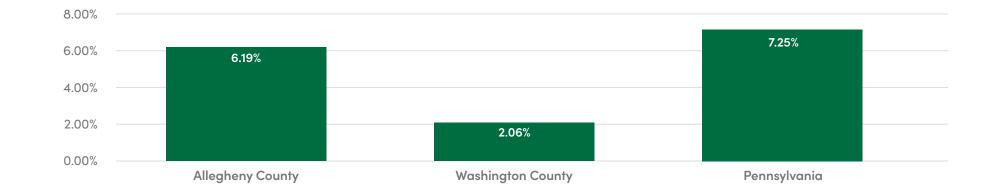
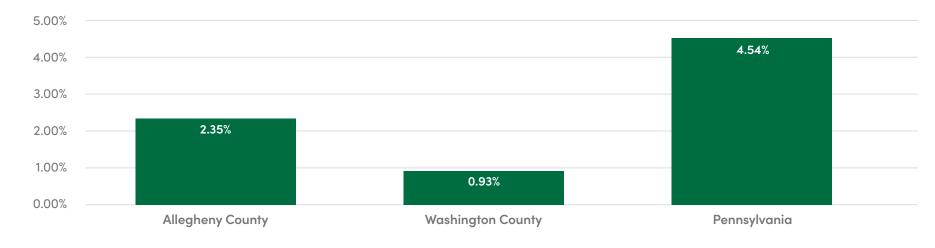


Figure 51: Foreign-Birth Population, Percent of Total Population

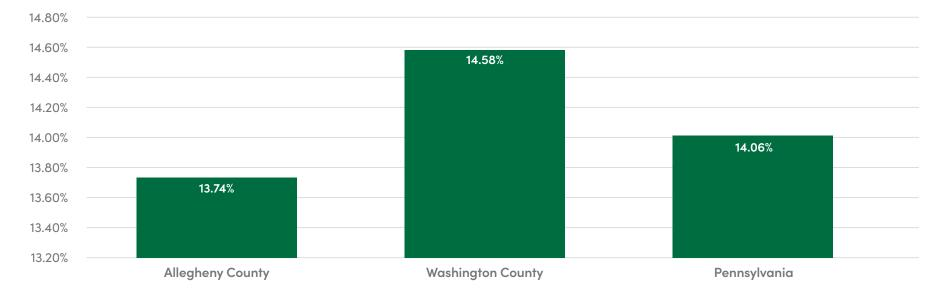
Source: U.S. Census Bureau, 2018-2022





Source: U.S. Census Bureau, 2018-2022

Figure 53: Percentage of Population with a Disability



Source: U.S. Census Bureau, 2018-2022

Conclusion

Achieving health equity is a multifaceted challenge that exceeds the traditional boundaries of health care and requires the collaboration of various sectors within the community. Realizing that health outcomes are shaped by social, economic, and environmental factors has prompted a growing recognition that true health equity cannot be reached through medical interventions alone. It necessitates a comprehensive approach that addresses broader systemic issues such as transportation, housing, education, and employment — all of which are integral to an individual's overall well-being. The limitations of public transportation, for example, highlight how access to health care, employment, and nutritious food are interconnected and essential to bolstering health equity.

AHN Jefferson Hospital's commitment, through developing its CHNA and forthcoming implementation strategy plan, demonstrates a forwardthinking approach that values community engagement and collaboration. By incorporating feedback from stakeholder interviews, group interviews, community surveys, and provider surveys, AHN Jefferson Hospital ensures that the voices of the community are heard and reflected in its health strategies. Partnering with community organizations allows AHN Jefferson Hospital to address not only the medical needs of the population, but also the underlying social determinants of health, laying the foundation for sustainable and impactful change. This collaborative effort is essential for reducing health disparities and promoting equitable access to health care and other critical resources.

The path to achieving health equity is long and requires persistent effort, but initiatives such as those undertaken by AHN Jefferson Hospital serve as a blueprint for how health care institutions can lead the charge in building healthier, more equitable communities. By embracing a multi-sector approach and addressing the root causes of health disparities, we can move closer to a future where everyone has the opportunity to achieve optimal health, regardless of their socioeconomic status, geographic location, or background. Health equity is not just a matter of fairness, but a fundamental requirement for building strong, resilient communities that can thrive for generations.

AHN Jefferson Hospital is taking steps toward supporting health equity by engaging with the communities it serves. Recognizing that solutions must be informed by the lived experiences and needs of the community, AHN Jefferson Hospital has committed to gathering insights through methods including surveys and interviews. These tools allow community members to share their perspectives, identify barriers to care, and suggest areas for improvement. By listening to community voices, AHN Jefferson Hospital aims to ensure that its strategies are aligned with the real needs of the population. This participatory approach helps identify the root causes of health disparities and encourages trust and collaboration between health care institutions and the community. It shifts the dynamic from a top-down approach to one that empowers community members to be active partners in shaping the future of health care and health equity.

Building on the insights gathered through community engagement, AHN Jefferson Hospital is preparing to develop its CHNA Implementation Strategy Plan. This plan represents a strategic roadmap for addressing the health disparities identified in the assessment phase. The CHNA Implementation Strategy Plan will be developed in close partnership with community organizations, ensuring it is grounded in the data collected and the population's unique needs. These partnerships are critical to the success of any health equity initiative, as community organizations often have deep connections with underserved populations and a nuanced understanding of the barriers these groups face. By collaborating with these organizations, AHN Jefferson Hospital can create more targeted and effective interventions that address health care needs and the broader social determinants of health. The plan will likely include strategies to improve access to health care, enhance transportation services, promote food security, and strengthen social support networks — key areas that contribute to overall health and well-being.

AHN Jefferson Hospital's commitment to developing the CHNA Implementation Strategy Plan reflects a broader dedication to improving health outcomes and advancing health equity. The focus is on treating illness and creating conditions that prevent illness and promote long-term well-being. By addressing health's social, economic, and environmental drivers, AHN Jefferson Hospital and its community partners are working to reduce health disparities and ensure that all individuals can achieve optimal health, regardless of their background or circumstances. This forward-thinking approach acknowledges that achieving health equity requires sustained efforts, ongoing collaboration, and a willingness to adapt as new challenges arise. It also underscores the importance of continuous dialogue between health care providers and their communities, ensuring that health equity is not a distant goal but a reality for everyone.

Community Resources Available to Address Identified Needs

In addition to the programs and services offered to the community through AHN Jefferson Hospital, there are various existing community resources available throughout the community that have additional programs and services tailored to meet all the identified needs. The following is a list of community agencies that address the identified needs.

Figure 54: Community Resources

Identified Significant Health Needs	Local Community Resources Available to Address Needs
Social Determinants of Health – Workforce Development	Allegheny Intermediate Unit (AIU), Step by Step, Inc., Mon Valley Initiative
Social Determinants of Health – Food Insecurity, Diet, & Nutrition	LifeSpan, Wesley Family Services, Macedonia Family and Community Enrichment Center (FACE)
Behavioral Health - Mental Health Services	Persad Center, For The Frontlines, Christian Counselors Collaborative (CCC)
Chronic Diseases and Aging - Cancer	Kits to Heart, Susan G. Komen, CancerCare
Health Equity – Diversity, Equity, and Inclusion	Immigrant Services & Connections (ISAC), LGBT National Help Center

AHN Community Resource Inventory

AHN created a comprehensive inventory of programs and services available in the region. The inventory highlights programs and services within the service areas corresponding to each priority need area. It identified the organizations and agencies serving the target populations within these priority needs, provided detailed program descriptions, and gathered information on the potential for coordinating community activities and establishing linkages among agencies. The interactive community resource can be directly accessed at ahn.findhelp.com.

Additional Information

AHN will create implementation plans that utilize the organization's strengths and resources to effectively meet the health needs of their communities and enhance the overall health and well-being of community members. For more details and to share feedback, please visit the CHNA landing page at ahn.org/about/caring-for-our-community/community-health-needs-assessment.



Data Limitations

It is important to acknowledge that the data collected for the 2024 CHNA has certain limitations. The secondary data used in the report covers a broader geographic area and is not specifically focused on AHN Jefferson Hospital's primary service area. Additionally, the primary data gathered stakeholder interviews, group interviews, community surveys, and provider surveys are limited in their representation of AHN Jefferson Hospital's service area, as it was collected using convenience sampling.

CHNA Priority Changes

Jefferson Hospital has transitioned its strategy for addressing certain community needs because of programmatic changes and challenges in data collection. The Front Door Initiative, a grant-funded program aimed at better understanding and addressing the social determinants of health issues that impact patients within Jefferson's emergency department, ended this past year. Though the formal program has concluded, the organization remains committed to identifying and removing health barriers for patient populations across the hospital's footprint. Jefferson's emergency department continues to screen patients for SDOH barriers as part of its regular intake process. For those in need of additional support, AHN caregivers will connect patients to community-based organizations and other local resources to address areas of concern, such as inadequate access to reliable transportation, nutritious food, and stable housing. In terms of transportation, the hospital previously reported metrics such as the number of patients receiving zTrips or bus vouchers in the emergency department, which was mainly a means to assist patients without resources to return home. Regarding the cost of care, the hospital relied on data from the Physician Partners of Western PA, which proved difficult to obtain and did not reflect a communitybased program. Pharmacy-based metrics that focused on inpatients have also been largely dissolved. For substance use disorder, previous reporting metrics on referrals to the Squirrel Hill Health Center yielded minimal numbers and were tied to the Front Door Initiative. Lastly, metrics related to obesity came from the Metabolic Institute, which is neither a hospital-based nor a true community program, as it focuses on outpatients seeking medical weight loss services. As a result, Jefferson Hospital has found it increasingly challenging to continue reporting on these specific community needs. The evolving landscape of program availability and funding challenges has also hindered Jefferson Hospital's ability to address these community needs effectively. The discontinuation of transportation initiatives, the reliance on external data sources for cost of care, and the limited impact of substance use disorder referrals all contribute to a gap in comprehensive community support. Furthermore, the metrics related to obesity reflect a focus on outpatient services rather than a holistic approach to community health. Consequently, Jefferson Hospital faces significant obstacles in delivering effective and meaningful support, underscoring the continuing need for innovative solutions and community partnerships to better serve those in need.

About Tripp Umbach

Tripp Umbach, a private consulting company, is a nationally renowned firm with extensive experience in conducting CHNAs across diverse regions and populations. In fact, more than one in five Americans lives in a community where our firm has worked. With a deep understanding of health care dynamics, Tripp Umbach employs a comprehensive approach combining quantitative and qualitative data collection methods. This enables them to capture a holistic view of community health needs, including the perspectives of medically underserved and vulnerable populations. Tripp Umbach's methodology ensures that regional stakeholders, from local health care providers to community leaders, are engaged, ensuring that the CHNA reflects a broad spectrum of community insights and priorities.

Over the years, Tripp Umbach has completed numerous CHNAs for hospitals and health care systems, nonprofit organizations, and state entities. Tripp Umbach leverages expertise in identifying pressing health needs and assists organizations in developing targeted strategies to address these issues effectively. Tripp Umbach's CHNAs comply with IRS guidelines for charitable 501(c)(3) tax-exempt hospitals, ensuring that health care providers meet regulatory requirements while improving community health outcomes. Through its rigorous and inclusive process, Tripp Umbach has consistently enabled communities to enhance their health care services, address disparities, and improve overall public health.

Trìpp Umbach